## Standard ECMA-262

3<sup>rd</sup> Edition - December 1999

ECMA Standardizing Information and Communication Systems

ECMAScript <u>3.1</u> Language Specification - DRAFT

Phone: +41 22 849.60.00 - Fax: +41 22 849.60.01 - URL: http://www.ecma.ch - Internet: helpdesk@ecma.ch 12 January 2009

# Standard ECMA-262 3<sup>rd</sup> Edition - December 1999

Standardizing Information and Communication Systems

ECMA

Phone: +41 22 849.60.00 - Fax: +41 22 849.60.01 - URL: http://www.ecma.ch - Internet: helpdesk@ecma.ch 12 January 2009

## Standard ECMA-262

3<sup>rd</sup> Edition - December 1999

ECMA Standardizing Information and Communication Systems

# ECMAScript <u>3.1</u> Language Specification - DRAFT

Phone: +41 22 849.60.00 - Fax: +41 22 849.60.01 - URL: http://www.ecma.ch - Internet: helpdesk@ecma.ch 12 January 2009

#### **Brief History**

This ECMA Standard is based on several originating technologies, the most well known being JavaScript (Netscape) and JScript (Microsoft). The language was invented by Brendan Eich at Netscape and first appeared in that company's Navigator 2.0 browser. It has appeared in all subsequent browsers from Netscape and in all browsers from Microsoft starting with Internet Explorer 3.0.

The development of this Standard started in November 1996. The first edition of this ECMA Standard was adopted by the ECMA General Assembly of June 1997.

That ECMA Standard was submitted to ISO/IEC JTC 1 for adoption under the fast-track procedure, and approved as international standard ISO/IEC 16262, in April 1998. The ECMA General Assembly of June 1998 approved the second edition of ECMA-262 to keep it fully aligned with ISO/IEC 16262. Changes between the first and the second edition are editorial in nature.

The third edition of the Standard includes powerful regular expressions, better string handling, new control statements, try/catch exception handling, tighter definition of errors, formatting for numeric output and minor changes in anticipation of forthcoming internationalisation facilities and future language growth. The language documented by the third edition has come to be known as ECMAScript 3 or ES3.

Work on the language is not complete. The technical committee is working on significant enhancements, including mechanisms for scripts to be created and used across the Internet, and tighter coordination with other standards bodies such as groups within the World Wide Web Consortium and the Wireless Application Protocol Forum.

Deleted: current document defines the Deleted: and

**Deleted:** This Standard has been adopted as 3rd Edition of ECMA-262 by the ECMA General Assembly in December, 1999.

Phone: +41 22 849.60.00 - Fax: +41 22 849.60.01 - URL: http://www.ecma.ch - Internet: helpdesk@ecma.ch 12 January 2009

## - i -

#### Table of contents

1	Scope			
2	Conformance			
3	References	1		
4	Overview	1		
4.1	Web Scripting	2		
4.2	Language Overview	2		
4.2.	1 Objects	2		
4.2.	2 The Strict Variant of ECMAScript	3		
4.3	Definitions	4		
4.3.	1 Type	4		
4.3.	2 Primitive Value	4		
4.3.	3 Object	4		
4.3.	4 Constructor	4		
4.3.	5 Prototype	4		
4.3.	6 Native Object	4		
4.3.	7 Built-in Object	4		
4.3.	8 Host Object	4		
4.3.	9 Undefined Value	4		
4.3.	10 Undefined Type	5		
4.3.	11 Null Value	5		
4.3.	12 Null Type	5		
4.3.	13 Boolean Value	5		
4.3.	14 Boolean Type	5		
4.3.	15 Boolean Object	5		
4.3.	16 String Value	5		
4.3.	17 String Type	5		
4.3.	18 String Object	5		
4.3.	19 Number Value	5		
4.3.	20 Number Type	5		
4.3.	21 Number Object	5		
4.3.	22 Infinity	5		
4.3.	23 NaN	6		
4.3.	24 Function	6		
4.3.	25 Built-in Function	6		
4.3.	26 Property	6		
4.3.	27 Method	6		
4.3.	28 Attribute	6		
4.3.	29 Own Property	6		
4.3.		6		
4.3.	31 Built-in Method	6		
5	Notational Conventions	7		
5.1	Syntactic and Lexical Grammars	7		
5.1.	1 Context-Free Grammars	7		

- ii -

5.1.2	The Lexical and RegExp Grammars	7
5.1.3	The Numeric String Grammar	7
5.1.4	The Syntactic Grammar	7
5.1.5	Grammar Notation	8
5.2	Algorithm Conventions	10
6.	Source Text	11
7	Lexical Conventions	12
7.1	Unicode Format-Control Characters	12
7.2	White Space	12
7.3	Line Terminators	13
7.4	Comments	14
7.5	Tokens	15
7.5.1	Reserved Words	15
7.5.2	Keywords	15
7.5.3		15
7.6	Identifiers	16
7.7	Punctuators	17
7.8	Literals	17
7.8.1		17
7.8.2		17
7.8.3	Numeric Literals	17
7.8.4	String Literals	20
7.8.5		22
7.9	Automatic Semicolon Insertion	23
7.9.1	Rules of Automatic Semicolon Insertion	23
7.9.2	Examples of Automatic Semicolon Insertion	24
8	Types	25
8.1	The Undefined Type	26
8.2	The Null Type	26
8.3	The Boolean Type	26
8.4	The String Type	26
8.5	The Number Type	26
8.6	The Object Type	27
8.6.1	Property Attributes	27
8.6.2	Object Internal Properties and Methods	28
8.7	The Reference Specification Type	31
8.7.1	GetValue (V)	31
8.7.2	PutValue (V, W)	31
8.8	The List Specification Type	31
8.9	The Completion Specification Type	31
8.10 T	The Property Descriptor and Property Identifier Specification Types	32
8.10.	1 IsAccessorDescriptor ( Desc )	32
8.10.		32
8.10.	3 IsGenericDescriptor ( Desc )	32
8.10.	4 FromPropertyDescriptor ( Desc )	32

8.10.5	ToPropertyDescriptor ( Obj )	33
8.11	The Lexical Environment and Environment Record Specification Types	33
8.12	Algorithms for Object Internal Methods	33
8.12.1	[[GetOwnProperty]] (P)	33
8.12.2	[[GetProperty]] (P)	34
8.12.3	[[Get]] (P)	34
8.12.4	[[CanPut]] (P)	34
8.12.5	[[ThrowingPut]] ( P, V, Throw )	34
8.12.6	[[Put]] (P, V)	35
8.12.7	[[HasProperty]] (P)	35
8.12.8	[[Delete]] (P, Throw)	35
8.12.9		35
8.12.1	) [[DefineOwnProperty]] (P, Desc, Throw)	36
9 T	ype Conversion and Testing	37
9.1	ToPrimitive	37
9.2	ToBoolean	37
9.3	ToNumber	38
9.3.1	ToNumber Applied to the String Type	38
9.4	ToInteger	41
9.5	ToInt32: (Signed 32 Bit Integer)	41
9.6	ToUint32: (Unsigned 32 Bit Integer)	41
9.7	ToUint16: (Unsigned 16 Bit Integer)	42
9.8	ToString	42
9.8.1	ToString Applied to the Number Type	42
9.9	ToObject	43
9.10	IsCallable	43
9.11	The SameValue Algorithm	44
10 E	xecutable Code and Execution Contexts	44
10.1 Ty	rpes of Executable Code	44
10.1.1	Strict Mode Code	44
10.2	Lexical Environments	45
10.2.1	Enviornment Records	45
10.2.2	Lexical Environment Operations	48
10.2.3	The Global Environment	49
10.3 Ex	ecution Contexts	49
10.3.1	Identifier Resolution	49
10.4	Establishing An Execution Context	49
10.4.1	Global Code	50
10.4.2	Eval Code	50
10.4.3	Function Code	50
10.5	Arguments Object	51
10.5.1	Strict Mode Restrictions	52
10.6	Declaration Binding Instantiation	52
11 E	xpressions	53
11.1	Primary Expressions	53

- iii -

- iv -

11.1.1	The this Keyword	53			
11.1.2	Identifier Reference				
11.1.3	Literal Reference				
11.1.4	Array Initialiser				
11.1.5	Object Initialiser				
11.1.6	The Grouping Operator				
11.2	Left-Hand-Side Expressions	57			
11.2.1	Property Accessors	57			
11.2.2	The new Operator	58			
11.2.3	Function Calls	58			
11.2.4	Argument Lists	59			
11.2.5	Function Expressions	59			
11.3	Postfix Expressions	59			
11.3.1	Postfix Increment Operator	59			
11.3.2	Postfix Decrement Operator	60			
11.4	Unary Operators	60			
11.4.1	The delete Operator	60			
11.4.2	The void Operator	60			
11.4.3	The typeof Operator	61			
11.4.4	Prefix Increment Operator	61			
11.4.5	Prefix Decrement Operator	61			
11.4.6	Unary + Operator	61			
11.4.7	Unary – Operator	61			
11.4.8	Bitwise NOT Operator (~)	62			
11.4.9	Logical NOT Operator (!)				
11.5	Multiplicative Operators	62			
11.5.1	Applying the * Operator	62			
11.5.2	Applying the / Operator	63			
11.5.3	Applying the % Operator	63			
11.6	Additive Operators	64			
11.6.1	The Addition operator ( + )	64			
11.6.2	The Subtraction Operator ( – )	64			
11.6.3	Applying the Additive Operators (+, - ) to Numbers	65			
11.7	Bitwise Shift Operators	65			
11.7.1	The Left Shift Operator ( << )	65			
11.7.2	The Signed Right Shift Operator ( >> )	65			
11.7.3	The Unsigned Right Shift Operator (>>>)	66			
11.8	Relational Operators	66			
11.8.1	The Less-than Operator ( < )	66			
11.8.2	The Greater-than Operator ( > )	67			
11.8.3	The Less-than-or-equal Operator ( <= )	67			
11.8.4	The Greater-than-or-equal Operator ( >= )	67			
11.8.5	The Abstract Relational Comparison Algorithm	67			
11.8.6	The instance of operator	68			
11.8.7	The in operator	68			
	1				

11.9	Equality Operators	68
11.9.1	The Equals Operator ( == )	69
11.9.2	The Does-not-equals Operator ( != )	69
11.9.3	The Abstract Equality Comparison Algorithm	69
11.9.4	The Strict Equals Operator ( === )	70
11.9.5	The Strict Does-not-equal Operator ( !== )	70
11.9.6	The Strict Equality Comparison Algorithm	70
11.10	Binary Bitwise Operators	71
11.11	Binary Logical Operators	71
11.12	Conditional Operator (?:)	72
11.13	Assignment Operators	73
11.13.	1 Simple Assignment ( = )	73
11.13.2	2 Compound Assignment ( op= )	74
11.14	Comma Operator ( , )	74
12 S	tatements	75
12.1	Block	75
12.2	Variable statement	76
12.3	Empty Statement	77
12.4	Expression Statement	77
12.5	The if Statement	77
12.5.1	Strict Mode Restrictions	78
12.6	Iteration Statements	78
12.6.1	The do-while Statement	78
12.6.2	The while statement	78
12.6.3	The for Statement	79
12.6.4	The for-in Statement	79
12.7	The continue Statement	80
12.8	The break Statement	81
12.9	The return Statement	81
12.10	The with Statement	81
12.10.	1 Strict Mode Restrictions	82
12.11	The switch Statement	82
12.11.		84
12.12	Labelled Statements	84
12.13	The throw statement	84
12.14	The try statement	84
12.15	Debugger statement	85
13 F	unction Definition	86
13.1	Definitions	87
13.2	Creating Function Objects	87
13.2.1	[[Call]]	87
13.2.2	[[Construct]]	87
14 P	rogram	89

14 Program

12 January 2009

- v -

- vi -

15	Native ECMAScript Objects	91
15	Native ECMAScript Objects	91
15.1	The Global Object	91
15.1.	1 Value Properties of the Global Object	92
15.1.	2 Function Properties of the Global Object	92
15.1.	3 URI Handling Function Properties	94
15.1.	4 Constructor Properties of the Global Object	98
15.1.	5 Other Properties of the Global Object	99
15.2	Object Objects	99
15.2.	1 The Object Constructor Called as a Function	99
15.2.	2 The Object Constructor	99
15.2.	3 Properties of the Object Constructor	99
15.2.	4 Properties of the Object Prototype Object	102
15.2.	5 Properties of Object Instances	103
15.3	Function Objects	103
15.3.	1 The Function Constructor Called as a Function	103
15.3.	2 The Function Constructor	103
15.3.	3 Properties of the Function Constructor	104
15.3.	4 Properties of the Function Prototype Object	104
15.3.	5 Properties of Function Instances	106
15.4	Array Objects	107
15.4.	1 The Array Constructor Called as a Function	107
15.4.	2 The Array Constructor	107
15.4.	3 Properties of the Array Constructor	108
15.4.	4 Properties of the Array Prototype Object	108
15.4.	5 Properties of Array Instances	123
15.5	String Objects	124
15.5.	1 The String Constructor Called as a Function	124
15.5.	5	124
15.5.	3 Properties of the String Constructor	124
15.5.	4 Properties of the String Prototype Object	124
15.5.	5 Properties of String Instances	132
15.6	Boolean Objects	133
15.6.		133
15.6.	2 The Boolean Constructor	133
15.6.	3 Properties of the Boolean Constructor	133
15.6.	4 Properties of the Boolean Prototype Object	133
15.6.	5 Properties of Boolean Instances	134
15.7	Number Objects	134
15.7.	1 The Number Constructor Called as a Function	134
15.7.	2 The Number Constructor	134
15.7.	3 Properties of the Number Constructor	134
15.7.	4 Properties of the Number Prototype Object	135
15.7.	1	138
15.8	The Math Object	139
15.8.	1 Value Properties of the Math Object	139

15.8	B.2 Function Properties of the Math Object	140
15.9	Date Objects	144
15.9	0.1 Overview of Date Objects and Definitions of Internal Operators	144
15.9	D.2 The Date Constructor Called as a Function	149
15.9		149
15.9	*	150
15.9	1 51 5	151
15.9	1 A A A A A A A A A A A A A A A A A A A	157
15.10		157
15.1		157
15.1		159
	0.3 The RegExp Constructor Called as a Function	171
15.1	0.4 The RegExp Constructor	171
15.1	0.5 Properties of the RegExp Constructor	172
	0.6 Properties of the RegExp Prototype Object	172
15.1	0.7 Properties of RegExp Instances	173
15.11	5	174
15.1		174
15.1	1.2 The Error Constructor	174
15.1	1.3 Properties of the Error Constructor	174
15.1	1.4 Properties of the Error Prototype Object	174
15.1	1.5 Properties of Error Instances	175
15.1	1.6 Native Error Types Used in This Standard	175
15.1	1.7 NativeError Object Structure	175
15.12	2. The JSON Object	176
15.1	2.1 parse ( text [ , reviver ] )	177
15.1	2.2 stringify ( value [ , replacer [ , space ] ] )	178
16	Errors	182
Annex	A	183
A.1	Lexical Grammar	183
<b>A.1</b>		105
A.2	Number Conversions	189
A.3	Expressions	190
A.4	Statements	194
A.5	Functions and Programs	196
A.6	Universal Resource Identifier Character Classes	197
A.7	Regular Expressions	198
Annex	В	202
Comp	atibility	202
B.1	Additional Syntax	202
D.1	Amational Syntax	202

- vii -

- viii -

B.1.1	Numeric Literals	202
B.1.2	String Literals	202
B.2	Additional Properties	203
B.2.1	escape (string)	203
B.2.2	unescape (string)	204
B.2.3	String.prototype.substr (start, length)	204
B.2.4	Date.prototype.getYear ()	205
B.2.5	Date.prototype.setYear (year)	205
B.2.6	Date.prototype.toGMTString ()	205
Annex	с	206
The St	rict variant of ECMAScript	206
C.1	The strict mode	206
C.1.	Excluded Features	206
C.1.2	2 Additional Execution Exceptions	207
Annex	D	208
Correc	tion and Clarifications in Edition 3.1 with Possible Compatability Impact	208
Annex	Annex E	
Additio	ons and Changes in Edition 3.1 which Introduce Incompatabilities with Edition 3.	209

#### 1 Scope

This Standard defines the ECMAScript scripting language.

#### 2 Conformance

A conforming implementation of ECMAScript must provide and support all the types, values, objects, properties, functions, and program syntax and semantics described in this specification.

A conforming implementation of this International standard shall interpret characters in conformance with the Unicode Standard, Version <u>3.0</u> or later, and ISO/IEC 10646-1 with either UCS-2 or UTF-16 as the adopted encoding form, implementation level 3. If the adopted ISO/IEC 10646-1 subset is not otherwise specified, it is presumed to be the BMP subset, collection 300. If the adopted encoding form is not otherwise specified, it presumed to be the UTF-16 encoding form.

A conforming implementation of ECMAScript is permitted to provide additional types, values, objects, properties, and functions beyond those described in this specification. In particular, a conforming implementation of ECMAScript is permitted to provide properties not described in this specification, and values for those properties, for objects that are described in this specification.

A conforming implementation of ECMAScript is permitted to support program and regular expression syntax not described in this specification. In particular, a conforming implementation of ECMAScript is permitted to support program syntax that makes use of the "future reserved words" listed in 7.5.3 of this specification.

#### 3 References

ISO/IEC 9899:1996 Programming Languages – C, including amendment 1 and technical corrigenda 1 and 2. ISO/IEC 10646-1:1993 Information Technology -- Universal Multiple-Octet Coded Character Set (UCS) plus its amendments and corrigenda.

The Unicode Consortium. The Unicode Standard, Version 3.0, defined by: The Unicode Standard, Version 3.0 (Boston, MA, Addison-Wesley, 2000. ISBN 0-201-61635-5).

Unicode Inc. (1998), Unicode Technical Report #15: Unicode Normalization Forms.

ANSI/IEEE Std 754-1985: IEEE Standard for Binary Floating-Point Arithmetic. Institute of Electrical and Electronic Engineers, New York (1985).

#### 4 Overview

This section contains a non-normative overview of the ECMAScript language.

ECMAScript is an object-oriented programming language for performing computations and manipulating computational objects within a host environment. ECMAScript as defined here is not intended to be computationally self-sufficient, indeed, there are no provisions in this specification for input of external data or output of computed results. Instead, it is expected that the computational environment of an ECMAScript program will provide not only the objects and other facilities described in this specification but also certain environment-specific *host* objects, whose description and behaviour are beyond the scope of this specification except to indicate that they may provide certain properties that can be accessed and certain functions that can be called from an ECMAScript program.

A *scripting language* is a programming language that is used to manipulate, customise, and automate the facilities of an existing system. In such systems, useful functionality is already available through a user interface, and the scripting language is a mechanism for exposing that functionality to program control. In this way, the existing system is said to provide a host environment of objects and facilities, which completes the capabilities of the scripting language. A scripting language is intended for use by both professional and non-professional programmers.

ECMAScript was originally designed to be a *Web scripting language*, providing a mechanism to enliven Web pages in browsers and to perform server computation as part of a Web-based client-server architecture. ECMAScript can provide core scripting capabilities for a variety of host environments, and therefore the core scripting language is specified in this document apart from any particular host environment.

12 January 2009

Deleted: 21

**Deleted:** Unicode Inc. (1996), The Unicode Standard<sup>av</sup>, Version 2.0. ISBN: 0-201-48345-9, Addison-Wesley Publishing Co., Menlo Park, California.

**Deleted:** Unicode Inc. (1998), Unicode Technical Report #8: The Unicode Standard<sup>™</sup>, Version 2.1.¶

**Deleted:** To accommodate non-professional programmers, some aspects of the language may be somewhat less strict.

- 1 -

Some of the facilities of ECMAScript are similar to those used in other programming languages; in particular Java™, Self, and Scheme as described in:

- Gosling, James, Bill Joy and Guy Steele. The Java<sup>™</sup> Language Specification. Addison Wesley Publishing Co., 1996.
- Ungar, David, and Smith, Randall B. Self: The Power of Simplicity. OOPSLA '87 Conference Proceedings, pp. 227–241, Orlando, FL, October 1987.
- IEEE Standard for the Scheme Programming Language. IEEE Std 1178-1990.

#### 4.1 Web Scripting

A web browser provides an ECMAScript host environment for client-side computation including, for instance, objects that represent windows, menus, pop-ups, dialog boxes, text areas, anchors, frames, history, cookies, and input/output. Further, the host environment provides a means to attach scripting code to events such as change of focus, page and image loading, unloading, error and abort, selection, form submission, and mouse actions. Scripting code appears within the HTML and the displayed page is a combination of user interface elements and fixed and computed text and images. The scripting code is reactive to user interaction and there is no need for a main program.

A web server provides a different host environment for server-side computation including objects representing requests, clients, and files; and mechanisms to lock and share data. By using browser-side and server-side scripting together, it is possible to distribute computation between the client and server while providing a customised user interface for a Web-based application.

Each Web browser and server that supports ECMAScript supplies its own host environment, completing the ECMAScript execution environment.

#### 4.2 Language Overview

The following is an informal overview of ECMAScript—not all parts of the language are described. This overview is not part of the standard proper.

ECMAScript is object-based: basic language and host facilities are provided by objects, and an ECMAScript program is a cluster of communicating objects. An ECMAScript *object* is a collection of *properties* each with zero or more *attributes* that determine how each property can be used—for example, when the <u>Writable</u> attribute for a property is set to <u>false</u>, any attempt by executed ECMAScript code to change the value of the property <u>fails</u>. Properties are containers that hold other objects, *primitive values*, or *methods*. A primitive value is a member of one of the following built-in types: Undefined, Null, Boolean, Number, and String; an object is a property.

ECMAScript also defines a set of built-in *operators*, ECMAScript operators include various unary operations, multiplicative operators, additive operators, bitwise shift operators, relational operators, equality operators, binary bitwise operators, binary logical operators, assignment operators, and the comma operator.

ECMAScript syntax intentionally resembles Java syntax. ECMAScript syntax is relaxed to enable it to serve as an easy-to-use scripting language. For example, a variable is not required to have its type declared nor are types associated with properties, and defined functions are not required to have their declarations appear textually before calls to them.

#### 4.2.1 Objects

I

ECMAScript does not contain classes such as those in C++, Smalltalk, or Java, but rather, supports *constructors* which create objects by executing code that allocates storage for the objects and initialises all or part of them by assigning initial values to their properties. All constructors are objects, but not all objects are constructors. Each constructor has a property named "prototype" that is used to implement *prototype-based inheritance* and *shared properties*. Objects are created by using constructors

12 January 2009

Deleted: an unordered
Deleted: ReadOnly
Deleted: true
Deleted: has no effect

**Deleted:** that may not be, strictly speaking, functions or methods

Deleted: proper
Comment [pL1]: Rationale:

Consider window.document. It is an object (typeof document should be 'object'), but it not a constructor (does not support the [[Construct]] property.

Comment [pL2]: From AWB: Need to make typography consistent.

Deleted: Prototype property

- 2 -

Deleted: and

in new expressions; for example, new String ("A String") creates a new String object. Invoking a constructor without using new has consequences that depend on the constructor. For example, String ("A String") produces a primitive string, not an object.

ECMAScript supports prototype-based inheritance. Every object created by a constructor has an implicit reference (called the object's prototype) to the value of its constructor's "prototype" property Furthermore, a prototype may have a non-null implicit reference to its prototype, and so on; this is called the prototype chain. When a reference is made to a property in an object, that reference is to the property of that name in the first object in the prototype chain that contains a property of that name. In other words, first the object mentioned directly is examined for such a property; if that object contains the named property, that is the property to which the reference refers; if that object does not contain the named property, the prototype for that object is examined next; and so on.

In a class-based object-oriented language, in general, state is carried by instances, methods are carried by classes, and inheritance is only of structure and behaviour. In ECMAScript, the state and methods are carried by objects, and structure, behaviour, and state are all inherited. Deleted: constructor has an associated prototype, and every Deleted: that Deleted: to the prototype Deleted: associated with its constructor

All objects that do not directly contain a particular property that their prototype contains share that property and its value. The following diagram illustrates this:

#### implicit prototype link CF <u>CF</u>p Deleted: Cfp prototype CFP1 Ρ1 explicit prototype property Deleted: link P2 cf<sub>3</sub> cf4 cf5 cf<sub>2</sub> cf. q1 q1 q1 q1 q1 q2 q2 q2 q2 q2

CF is a constructor (and also an object). Five objects have been created by using **new** expressions:  $cf_1$ , cf<sub>2</sub>, cf<sub>3</sub>, cf<sub>4</sub>, and cf<sub>5</sub>. Each of these objects contains properties named q1 and q2. The dashed lines represent the implicit prototype relationship; so, for example, cf<sub>3</sub>'s prototype is CF<sub>p</sub>. The constructor, CF, has two properties itself, named P1 and P2, which are not visible to  $CF_p$ ,  $cf_1$ ,  $cf_2$ ,  $cf_3$ ,  $cf_4$ , or  $cf_5$ . The property named CFP1 in CFp is shared by cf1, cf2, cf3, cf4, and cf5 (but not by CF), as are any properties found in CFp's implicit prototype chain that are not named q1, q2, or CFP1. Notice that there is no implicit prototype link between CF and CFp.

Unlike class-based object languages, properties can be added to objects dynamically by assigning values to them. That is, constructors are not required to name or assign values to all or any of the constructed object's properties. In the above diagram, one could add a new shared property for  $cf_1$ ,  $cf_2$ ,  $cf_3$ ,  $cf_4$ , and  $cf_5$  by assigning a new value to the property in  $CF_p$ .

#### 4.2.2 The Strict Variant of ECMAScript

The ECMAScript Language recognizes the possibility that some users of the language may wish to restrict their usage of some features available in the language. They might do so in the interests of security, to avoid what they consider to be error prone features, to get enhanced error checking, or for other reasons of their choosing. In support of this possibility, ECMAScript defines a strict variant of the language. The strict variant of the language excludes some specific syntactic and semantic features of the non-strict ECMAScript language and modifies the detailed semantics of some features. The strict variant

also specifies additional error conditions that must be reported by throwing error exceptions in situations that are not specified as errors by the non-strict form of the language.

The strict variant of ECMAScript is commonly referred to as the *strict mode* of the language. Strict mode selection and use of the strict mode syntax and semantics of ECMAScript is explicitly made at the level of individual ECMAScript code units. Because strict mode is selected at the level of a syntactic code unit, strict mode only imposes restrictions that have local effect within such a code unit. Strict mode does not restrict or modify any aspect of the ECMAScript semantics that must operate consistently across multiple code units. A complete ECMAScript program may be composed for both strict mode and non-strict mode ECMAScript code units. In this case, strict mode only applies when actually executing code that is defined within a strict mode code unit.

In order to conform to this specification, an ECMAScript implementation must implement both the full unrestricted ECMAScript language and the strict mode variant of the ECMAScript language as defined by this specification. In addition, an implementation must support the combination of unrestricted and strict mode code units into a single composite program.

#### 4.3 Definitions

The following are informal definitions of key terms associated with ECMAScript.

#### 4.3.1 Type

A type is a set of data values as defined in section 8 of this specification.

#### 4.3.2 Primitive Value

A *primitive value* is a member of one of the types **Undefined**, **Null**, **Boolean**, **Number**, or **String**. A primitive value is a datum that is represented directly at the lowest level of the language implementation.

#### 4.3.3 Object

An *object* is a member of the type **Object**. It is a collection of properties,

#### 4.3.4 Constructor

A *constructor* is a Function object that creates and initialises objects. <u>The value of a constructor's</u> <u>"prototype" property is a</u> prototype object that is used to implement inheritance and shared properties.

#### 4.3.5 Prototype

A *prototype* is an object used to implement structure, state, and behaviour inheritance in ECMAScript. When a constructor creates an object, that object implicitly references the constructor's <u>"prototype"</u> property, for the purpose of resolving property references. The constructor's <u>"prototype" property, can</u> be referenced by the program expression *constructor*.prototype, and properties added to an object's prototype are shared, through inheritance, by all objects sharing the prototype.

#### 4.3.6 Native Object

A *native object* is any object supplied by an ECMAScript implementation independent of the host environment. Standard native objects are defined in this specification. Some native objects are built-in; others may be constructed during the course of execution of an ECMAScript program.

#### 4.3.7 Built-in Object

A *built-in object* is any object supplied by an ECMAScript implementation, independent of the host environment, which is present at the start of the execution of an ECMAScript program. Standard built-in objects are defined in this specification, and an ECMAScript implementation may specify and define others. Every built-in object is a native object. <u>A *built-in constructor*</u> is a built-in object that is also a constructor.

#### 4.3.8 Host Object

A *host object* is any object supplied by the host environment to complete the execution environment of ECMAScript. Any object that is not native is a host object.

#### 4.3.9 Undefined Value

The undefined value is a primitive value used when a variable has not been assigned a value.

12 January 2009

**Deleted:** It is an unordered collection of properties each of which contains a primitive value, object, or function. A function stored in a property of an object is called a method.

Deleted: Each constructor has an associated

Deleted: associated prototype
Deleted: associated prototype

#### 4.3.10 Undefined Type

The type Undefined has exactly one value, called undefined.

#### 4.3.11 Null Value

The null value is a primitive value that represents the null, empty, or non-existent reference.

#### 4.3.12 Null Type

The type Null has exactly one value, called null.

#### 4.3.13 Boolean Value

A *boolean value* is <u>a primitive value that is</u> a member of the type **Boolean** and is one of two unique values, **true** and **false**.

#### 4.3.14 Boolean Type

The type **Boolean** represents a logical entity and consists of exactly two unique values. One is called **true** and the other is called **false**.

#### 4.3.15 Boolean Object

A **Boolean object** is a member of the type **Object** and is an instance of the built-in Boolean object. That is, a Boolean object is created by using the Boolean constructor in a **new** expression, supplying a boolean as an argument. The resulting object has an implicit (unnamed) property that is the boolean. A Boolean object can be coerced to a boolean value.

#### 4.3.16 String Value

A *string value* is a primitive value that is a member of the type **String** and is a finite ordered sequence of zero or more 16-bit unsigned integer values.

NOTE

Although each value usually represents a single 16-bit unit of UTF-16 text, the language does not place any restrictions or requirements on the values except that they be 16-bit unsigned integers.

### 4.3.17 String Type

The type **String** is the set of all string values.

#### 4.3.18 String Object

A *String object* is a member of the type **Object** and is an instance of the built-in String object. That is, a String object is created by using the String constructor in a **new** expression, supplying a string as an argument. The resulting object has an implicit (unnamed) property that is the string. A String object can be coerced to a string value by calling the String constructor as a function (15.5.1).

#### 4.3.19 Number Value

A *number value* is <u>a primitive value that is</u> a member of the type **Number** and is a direct representation of a number.

#### 4.3.20 Number Type

The type **Number** is a set of <u>primitive</u> values representing numbers. In ECMAScript, the set of values represents the double-precision 64-bit format IEEE 754 values including the special "Not-a-Number" (NaN) values, positive infinity, and negative infinity.

#### 4.3.21 Number Object

A *Number object* is a member of the type **Object** and is an instance of the built-in Number object. That is, a Number object is created by using the Number constructor in a **new** expression, supplying a number as an argument. The resulting object has an implicit (unnamed) property that is the number. A Number object can be coerced to a number value by calling the Number constructor as a function (15.7.1).

#### 4.3.22 Infinity

The primitive value **Infinity** represents the positive infinite number value. This value is a member of the Number type.

12 January 2009

#### - 5 -

- 6 -

#### 4.3.23 NaN

The primitive value NaN represents the set of IEEE Standard "Not-a-Number" values. This value is a member of the Number type.

#### 4.3.24 Function

A *function* is a member of the type **Object** that may be invoked as a subroutine. In addition to its named properties, a function contains executable code and state that determine how it behaves when invoked. A function's code may or may not be written in ECMAScript.

#### 4.3.25 Built-in Function

A built-in function is a function that is a built-in object of the language, such as **parseInt** and **Math.exp**. An implementation may also provide implementation-dependent bult-in functions that are not described in this specification.

#### 4.3.26 Property

A *property* is an association between a name and a value. Depending upon the form of the property the value may be represented either directly as a data value (a primitive value, an object, or a function) or indirectly by a pair of accessor functions.

#### 4.3.27 Method

A *method* is a function that is the value of a property.

#### 4.3.28 Attribute

An attribute is an internal value that defines some characteristic of a property.

#### 4.3.29 Own Property

An own property of an object is a property that is directly present on that object.

#### 4.3.30 Inherited Property

An *inherited property* is a property of an object that is not one of its own properties but is a property (either own or inherited) of the object's prototype.

#### 4.3.31 Built-in Method

A *built-in method* is any method that is a built-in function. Standard built-in methods are defined in this specification, and an ECMAScript implementation may specify and define others. A built-in method is a Built-in function.

#### 5 Notational Conventions

#### 5.1 Syntactic and Lexical Grammars

This section describes the context-free grammars used in this specification to define the lexical and syntactic structure of an ECMAScript program.

#### 5.1.1 Context-Free Grammars

A context-free grammar consists of a number of productions. Each production has an abstract symbol called a *nonterminal* as its *left-hand side*, and a sequence of zero or more nonterminal and *terminal* symbols as its *right-hand side*. For each grammar, the terminal symbols are drawn from a specified alphabet.

Starting from a sentence consisting of a single distinguished nonterminal, called the *goal symbol*, a given context-free grammar specifies a *language*, namely, the (perhaps infinite) set of possible sequences of terminal symbols that can result from repeatedly replacing any nonterminal in the sequence with a right-hand side of a production for which the nonterminal is the left-hand side.

#### 5.1.2 The Lexical and RegExp Grammars

A *lexical grammar* for ECMAScript is given in clause 7. This grammar has as its terminal symbols the characters of the Unicode character set. It defines a set of productions, starting from the goal symbol *InputElementDiv* or *InputElementRegExp*, that describe how sequences of Unicode characters are translated into a sequence of input elements.

Input elements other than white space and comments form the terminal symbols for the syntactic grammar for ECMAScript and are called ECMAScript *tokens*. These tokens are the reserved words, identifiers, literals, and punctuators of the ECMAScript language. Moreover, line terminators, although not considered to be tokens, also become part of the stream of input elements and guide the process of automatic semicolon insertion (7.9). Simple white space and single-line comments are discarded and do not appear in the stream of input elements for the syntactic grammar. A *MultiLineComment* (that is, a comment of the form "/\*...\*/" regardless of whether it spans more than one line) is likewise simply discarded if it contains no line terminator; but if a *MultiLineComment* contains one or more line terminators, then it is replaced by a single line terminator, which becomes part of the stream of input elements for the syntactic grammar.

A *RegExp grammar* for ECMAScript is given in 15.10. This grammar also has as its terminal symbols the characters of the Unicode character set. It defines a set of productions, starting from the goal symbol *Pattern*, that describe how sequences of Unicode characters are translated into regular expression patterns.

Productions of the lexical and RegExp grammars are distinguished by having two colons "::" as separating punctuation. The lexical and RegExp grammars share some productions.

#### 5.1.3 The Numeric String Grammar

A second grammar is used for translating strings into numeric values. This grammar is similar to the part of the lexical grammar having to do with numeric literals and has as its terminal symbols the characters of the Unicode character set. This grammar appears in 9.3.1.

Productions of the numeric string grammar are distinguished by having three colons "::::" as punctuation.

#### 5.1.4 The Syntactic Grammar

The syntactic grammar for ECMAScript is given in clauses 11, 12, 13 and 14. This grammar has ECMAScript tokens defined by the lexical grammar as its terminal symbols (5.1.2). It defines a set of productions, starting from the goal symbol *Program*, that describe how sequences of tokens can form syntactically correct ECMAScript programs.

When a stream of Unicode characters is to be parsed as an ECMAScript program, it is first converted to a stream of input elements by repeated application of the lexical grammar; this stream of input elements is then parsed by a single application of the syntax grammar. The program is syntactically in error if the tokens in the stream of input elements cannot be parsed as a single instance of the goal nonterminal *Program*, with no tokens left over.

12 January 2009

Deleted: 7.8.5

Productions of the syntactic grammar are distinguished by having just one colon ":" as punctuation.

- 8 -

The syntactic grammar as presented in sections <u>11, 12, 13 and 14</u> is actually not a complete account of which token sequences are accepted as correct ECMAScript programs. Certain additional token sequences are also accepted, namely, those that would be described by the grammar if only semicolons were added to the sequence in certain places (such as before line terminator characters). Furthermore, certain token sequences that are described by the grammar are not considered acceptable if a terminator character appears in certain "awkward" places.

#### 5.1.5 Grammar Notation

Terminal symbols of the lexical and string grammars, and some of the terminal symbols of the syntactic grammar, are shown in **fixed width** font, both in the productions of the grammars and throughout this specification whenever the text directly refers to such a terminal symbol. These are to appear in a program exactly as written. All nonterminal characters specified in this way are to be understood as the appropriate Unicode character from the ASCII range, as opposed to any similar-looking characters from other Unicode ranges.

Nonterminal symbols are shown in *italic* type. The definition of a nonterminal is introduced by the name of the nonterminal being defined followed by one or more colons. (The number of colons indicates to which grammar the production belongs.) One or more alternative right-hand sides for the nonterminal then follow on succeeding lines. For example, the syntactic definition:

#### WhileStatement :

#### while (Expression) Statement

states that the nonterminal *WhileStatement* represents the token **while**, followed by a left parenthesis token, followed by an *Expression*, followed by a right parenthesis token, followed by a *Statement*. The occurrences of *Expression* and *Statement* are themselves nonterminals. As another example, the syntactic definition:

#### ArgumentList :

AssignmentExpression

ArgumentList , AssignmentExpression

states that an ArgumentList may represent either a single AssignmentExpression or an ArgumentList, followed by a comma, followed by an AssignmentExpression. This definition of ArgumentList is recursive, that is, it is defined in terms of itself. The result is that an ArgumentList may contain any positive number of arguments, separated by commas, where each argument expression is an AssignmentExpression. Such recursive definitions of nonterminals are common.

The subscripted suffix "opt", which may appear after a terminal or nonterminal, indicates an optional symbol. The alternative containing the optional symbol actually specifies two right-hand sides, one that omits the optional element and one that includes it. This means that:

VariableDeclaration:

Identifier Initialiser<sub>opt</sub>

is a convenient abbreviation for:

VariableDeclaration : Identifier

Identifier Initialiser

and that:

IterationStatement :

for (  $ExpressionNoIn_{opt}$  ;  $Expression_{opt}$  ;  $Expression_{opt}$  ) Statement

is a convenient abbreviation for:

IterationStatement :

for ( ;  $Expression_{opt}$  ;  $Expression_{opt}$  ) Statement for ( ExpressionNoIn ;  $Expression_{opt}$  ;  $Expression_{opt}$  ) Statement

which in turn is an abbreviation for:

12 January 2009

#### Deleted: 0, 0, 0 and 0

Deleted: WithStatement		
Deleted: with		
De	eleted: WithStatement	
De	eleted: with	

IterationStatement : for (; ; Expression<sub>opt</sub>) Statement for (; Expression ; Expression<sub>opt</sub>) Statement for (ExpressionNoIn; ; Expression<sub>opt</sub>) Statement for (ExpressionNoIn; Expression; Expression<sub>opt</sub>) Statement

which in turn is an abbreviation for:

IterationStatement :

for ( ; ; ) Statement
for ( ; ; Expression ) Statement
for ( ; Expression ; ) Statement
for ( ; Expression ; Expression ) Statement
for ( ExpressionNoIn ; ; ) Statement
for ( ExpressionNoIn ; Expression ; ) Statement
for ( ExpressionNoIn ; Expression ; ) Statement
for ( ExpressionNoIn ; Expression ; ) Statement

so the nonterminal IterationStatement actually has eight alternative right-hand sides.

If the phrase "[empty]" appears as the right-hand side of a production, it indicates that the production's right-hand side contains no terminals or nonterminals.

If the phrase "[lookahead  $\notin$  set]" appears in the right-hand side of a production, it indicates that the production may not be used if the immediately following input terminal is a member of the given set. The set can be written as a list of terminals enclosed in curly braces. For convenience, the set can also be written as a nonterminal, in which case it represents the set of all terminals to which that nonterminal could expand. For example, given the definitions

#### DecimalDigit :: one of

0 1 2 3 4 5 6 7 8 9

DecimalDigits **::** DecimalDigit

DecimalDigits DecimalDigit

#### the definition

LookaheadExample :: n [lookahead ∉ {1, 3, 5, 7, 9}] DecimalDigits

DecimalDigit [lookahead & DecimalDigit ]

matches either the letter **n** followed by one or more decimal digits the first of which is even, or a decimal digit not followed by another decimal digit.

If the phrase "[no LineTerminator here]" appears in the right-hand side of a production of the syntactic grammar, it indicates that the production is a restricted production: it may not be used if a LineTerminator occurs in the input stream at the indicated position. For example, the production:

#### ReturnStatement :

**return** [no LineTerminator here] Expression<sub>opt</sub>;

indicates that the production may not be used if a *LineTerminator* occurs in the program between the **return** token and the *Expression*.

Unless the presence of a *LineTerminator* is forbidden by a restricted production, any number of occurrences of *LineTerminator* may appear between any two consecutive tokens in the stream of input elements without affecting the syntactic acceptability of the program.

When the words "**one of**" follow the colon(s) in a grammar definition, they signify that each of the terminal symbols on the following line or lines is an alternative definition. For example, the lexical grammar for ECMAScript contains the production:

12 January 2009

-9-

- 10 -

#### *NonZeroDigit* :: one of 1 2 3 4 5 6 7 8 9

which is merely a convenient abbreviation for:

NonZeroDigit :: 1 2

3456789

When an alternative in a production of the lexical grammar or the numeric string grammar appears to be a multi-character token, it represents the sequence of characters that would make up such a token.

The right-hand side of a production may specify that certain expansions are not permitted by using the phrase "**but not**" and then indicating the expansions to be excluded. For example, the production:

Identifier ::

IdentifierName but not ReservedWord

means that the nonterminal *Identifier* may be replaced by any sequence of characters that could replace *IdentifierName* provided that the same sequence of characters could not replace *ReservedWord*.

Finally, a few nonterminal symbols are described by a descriptive phrase in roman type in cases where it would be impractical to list all the alternatives:

SourceCharacter ::

any Unicode character

#### 5.2 Algorithm Conventions

The specification often uses a numbered list to specify steps in an algorithm. These algorithms are used to precisely specify the required semantics of ECMAScript language constructs. The algorithms are not intended to imply the use of any specific implementation technique. In practice, there may be more efficient algorithms available to implement a given feature.

In order to facilitate their use in multiple parts of this specification some algoritms, called *abstract operations*, are named and written in parameterized functional form so that they may be referenced by name from within other algorithms.

When an algorithm is to produce a value as a result, the directive "return x" is used to indicate that the result of the algorithm is the value of x and that the algorithm should terminate. The notation Result(n) is used as shorthand for "the result of step n". Type(x) is used as shorthand for "the type of x".

For clarity of expression, algorithm steps may be subdivided into sequential substeps. Substeps are indented and may themselves be further divided into indented substeps. Outline numbering conventions are used to identify substeps with the first level of substeps labeled with lower case alphabetic characters and the second level of substeps labelled with lower case roman numerals. If more than three levels are required these rules repeat with the fourth level using numeric labels. For example:

 Top-level step

 a. Substep.

 b. Substep

 i. Subsubstep.

 ii. Subsubstep.

 1. Subsubsubstep

 a. Subsubsubstep

12 January 2009

Deleted: one of

Deleted: clarify

A step or substep may be written as a predicate that conditions its substeps. In this case, the substeps are only applied if the predicate is true. If a step or substep begins with the word "else" it is a predicate that is the negation of the preceding predicate step at the same level.

#### A step my specify the iterative application of its substeps.

Mathematical operations such as addition, subtraction, negation, multiplication, division, and the mathematical functions defined later in this section should always be understood as computing exact mathematical results on mathematical real numbers, which do not include infinities and do not include a negative zero that is distinguished from positive zero. Algorithms in this standard that model floating-point arithmetic include explicit steps, where necessary, to handle infinities and signed zero and to perform rounding. If a mathematical operation or function is applied to a floating-point number, it should be understood as being applied to the exact mathematical value represented by that floating-point number; such a floating-point number must be finite, and if it is +0 or -0 then the corresponding mathematical value is simply 0.

The mathematical function abs(x) yields the absolute value of x, which is -x if x is negative (less than zero) and otherwise is x itself.

The mathematical function sign(x) yields 1 if x is positive and -1 if x is negative. The sign function is not used in this standard for cases when x is zero.

The notation "x modulo y" (y must be finite and nonzero) computes a value k of the same sign as y (or zero) such that abs(k) < abs(y) and  $x-k = q \times y$  for some integer q.

The mathematical function floor(x) yields the largest integer (closest to positive infinity) that is not larger than x.

NOTE

floor(x) = x - (x modulo 1).

If an algorithm is defined to "throw an exception", execution of the algorithm is terminated and no result is returned. The calling algorithms are also terminated, until an algorithm step is reached that explicitly deals with the exception, using terminology such as "If an exception was thrown...". Once such an algorithm step has been encountered the exception is no longer considered to have occurred.

#### 6. Source Text

ECMAScript source text is represented as a sequence of characters in the Unicode character encoding, version 3.0 or later, using the UTF-16 transformation format. The text is expected to have been normalised to Unicode Normalised Form C (canonical composition), as described in Unicode Technical Report #15. Conforming ECMAScript implementations are not required to perform any normalisation of text, or behave as though they were performing normalisation of text, themselves.

SourceCharacter ::

any Unicode character

Throughout the rest of this document, the phrase "code unit" and the word "character" will be used to refer to a 16-bit unsigned value used to represent a single 16-bit unit of UTF-16 text. The phrase "Unicode character" will be used to refer to the abstract linguistic or typographical unit represented by a single Unicode scalar value (which may be longer than 16 bits and thus may be represented by more than one <u>code unit</u>). This only refers to entities represented by single Unicode scalar values: the components of a combining character sequence are still individual "Unicode characters," even though a user might think of the whole sequence as a single character.

In string literals, regular expression literals and identifiers, any character (<u>code unit</u>) may also be expressed as a Unicode escape sequence consisting of six characters, namely  $\lambda u$  plus four hexadecimal digits. Within a comment, such an escape sequence is effectively ignored as part of the comment. Within a string literal or regular expression literal, the Unicode escape sequence contributes one character to the value of the literal. Within an identifier, the escape sequence contributes one character to the identifier.

NOTE 1

12 January 2009

Deleted: 2.1

**Deleted:** ECMAScript source text can contain any of the Unicode characters. All Unicode white space characters are treated as white space, and all Unicode line/paragraph separators are treated as line separators. Non-Latin Unicode characters are allowed in identifiers, string literals, regular expression literals and comments.¶

Deleted: code point	
Deleted: code point	
Deleted: code point	

Although this document sometimes refers to a "transformation" between a "character" within a "string" and the 16-bit unsigned integer that is the UTF-16 encoding of that character, there is actually no transformation because a "character" within a "string" is actually represented using that 16-bit unsigned value.

#### NOTE 2

ECMAScript differs from the Java programming language in the behaviour of Unicode escape sequences. In a Java program, if the Unicode escape sequence  $\u000A$ , for example, occurs within a single-line comment, it is interpreted as a line terminator (Unicode character 000A is line feed) and therefore the next character is not part of the comment. Similarly, if the Unicode escape sequence  $\u000A$  occurs within a string literal in a Java program, it is likewise interpreted as a line terminator, which is not allowed within a string literal—one must write  $\n$  instead of  $\u000A$  to cause a line feed to be part of the string value of a string literal. In an ECMAScript program, a Unicode escape sequence occurring within a comment is never interpreted and therefore cannot contribute to termination of the comment. Similarly, a Unicode escape sequence occurring within a string literal in an ECMAScript program always contributes a character to the string value of the literal.

#### 7 Lexical Conventions

The source text of an ECMAScript program is first converted into a sequence of input elements, which are either tokens, line terminators, comments, or white space. The source text is scanned from left to right, repeatedly taking the longest possible sequence of characters as the next input element.

There are two goal symbols for the lexical grammar. The *InputElementDiv* symbol is used in those syntactic grammar contexts where a division (/) or division-assignment (/=) operator is permitted. The *InputElementRegExp* symbol is used in other syntactic grammar contexts.

Note that contexts exist in the syntactic grammar where both a division and a *RegularExpressionLiteral* are permitted by the syntactic grammar; however, since the lexical grammar uses the *InputElementDiv* goal symbol in such cases, the opening slash is not recognised as starting a regular expression literal in such a context. As a workaround, one may enclose the regular expression literal in parentheses.

#### Syntax

InputElementDiv :: WhiteSpace LineTerminator Comment Token

DivPunctuato

InputElementRegExp ::

WhiteSpace LineTerminator Comment Token RegularExpressionLiteral

#### 7.1 Unicode Format-Control Characters

The Unicode format-control characters (i.e., the characters in category "Cf" in the Unicode Character Database such as LEFT-TO-RIGHT MARK or RIGHT-TO-LEFT MARK) are control codes used to control the formatting of a range of text in the absence of higher-level protocols for this (such as mark-up languages). It is useful to allow these in source text to facilitate editing and display.

The format control characters <u>may be used in identifiers</u>, within comments, and within string literals and regular expression literals.

#### 7.2 White Space

White space characters are used to improve source text readability and to separate tokens (indivisible lexical units) from each other, but are otherwise insignificant. White space may occur between any two tokens, and may occur within strings (where they are considered significant characters forming part of the literal string value), but cannot appear within any other kind of token.

12 January 2009

#### Deleted: can occur

**Deleted:** anywhere in the source text of an ECMAScript program. These characters are removed from the source text before applying the lexical grammar. Since these characters are removed before processing string and regular expression literals, one must use a. Unicode escape sequence (see 7.6) to include a Unicode format-control character inside a string or regular expression literal

- 12 -

The following characters are considered to be white space:

Code Unit Value	Name	Formal Name
\u0009	Tab	<tab></tab>
\u000B	Vertical Tab	<vt></vt>
\u000C	Form Feed	<ff></ff>
\u0020	Space	<sp></sp>
<u>\u0085</u>	Next Line	<u><nel></nel></u>
\u00A0	No-break space	<nbsp></nbsp>
\u200B	Zero width space	< <u>ZWSP&gt;</u>
\uFEFF	Byte Order Mark	<u><bom></bom></u>
Other category "Zs"	Any other Unicode	<usp></usp>
	"space separator"	

ECMAScript implementations must recognize all of the white space characters defined in Unicode 3.0. Later editions of the Unicode Standard may define other white space characters. ECMAScript implementations may recognize white space characters from later editions of the Unicode Standard.

#### Syntax

#### 7.3 Line Terminators

Like white space characters, line terminator characters are used to improve source text readability and to separate tokens (indivisible lexical units) from each other. However, unlike white space characters, line terminators have some influence over the behaviour of the syntactic grammar. In general, line terminators may occur between any two tokens, but there are a few places where they are forbidden by the syntactic grammar. A line terminator cannot occur within any token, <u>except that line terminators that are preceded by an escape sequence may occur within a string literal token</u>. Line terminators also affect the process of automatic semicolon insertion (7.9).

Line terminators are included in the set of white space characters that are matched by the \s class in regular expressions.

The following characters are considered to be line terminators:

<b><u>Code Unit</u></b> Value	Name	Formal Name	Deleted: Code Point
\u000A	Line Feed	<lf></lf>	
\u000D	Carriage Return	<cr></cr>	
\u2028	Line separator	<ls></ls>	
\u2029	Paragraph separator	<ps></ps>	

12 January 2009

- 13 -

Deleted: not even a string	J
Deleted: 7.8.5	

Only the characters in the above table are treated as line terminators. Other new line or line breaking characters are treated as white space but not as line terminators. The character sequence <CR><LF> is commonly used as a line terminator. It should be considered a single character for the purpose of reporting line numbers.

#### Syntax

LineTerminator ::

- <LF> <CR> <LS>
- $\langle PS \rangle$

#### LineTerminatorSequence ::

#### 7.4 Comments

Description

Comments can be either single or multi-line. Multi-line comments cannot nest.

Because a single-line comment can contain any character except a *LineTerminator* character, and because of the general rule that a token is always as long as possible, a single-line comment always consists of all characters from the // marker to the end of the line. However, the *LineTerminator* at the end of the line is not considered to be part of the single-line comment; it is recognised separately by the lexical grammar and becomes part of the stream of input elements for the syntactic grammar. This point is very important, because it implies that the presence or absence of single-line comments does not affect the process of automatic semicolon insertion (7.9).

Comments behave like white space and are discarded except that, if a *MultiLineComment* contains a line terminator character, then the entire comment is considered to be a *LineTerminator* for purposes of parsing by the syntactic grammar.

#### Syntax

Comment :: MultiLineComment SingleLineComment

MultiLineComment ::

/\* MultiLineCommentChars<sub>opt</sub> \*/

MultiLineCommentChars ::

MultiLineNotAsteriskChar MultiLineCommentChars<sub>opt</sub> \* PostAsteriskCommentChars<sub>opt</sub>

PostAsteriskCommentChars ::

MultiLineNotForwardSlashOrAsteriskChar MultiLineCommentChars<sub>opt</sub> \* PostAsteriskCommentChars<sub>opt</sub>

MultiLineNotAsteriskChar :: SourceCharacter but not asterisk \*

MultiLineNotForwardSlashOrAsteriskChar :: SourceCharacter but not forward-slash / or asterisk \*

12 January 2009

- 14 -

#### SingleLineComment :: // SingleLineCommentCharsopt SingleLineCommentChars :: SingleLineCommentChar SingleLineCommentChars<sub>opt</sub> SingleLineCommentChar :: SourceCharacter but not LineTerminator 7.5 Tokens Syntax Token :: <u>IdentifierName</u> Deleted: ReservedWord Punctuator Identifier NumericLiteral StringLiteral 7.5.1 **Reserved Words** Description Reserved words cannot be used as identifiers. Syntax ReservedWord :: Keyword FutureReservedWord NullLiteral BooleanLiteral 7.5.2 Keywords The following tokens are ECMAScript keywords and may not be used as identifiers in ECMAScript programs. Syntax Keyword :: one of break else new var Deleted: Break case finally return void while catch for switch continue function this with default if throw debugger delete in try instanceof typeof do 7.5.3 **Future Reserved Words** The following words are used as keywords in proposed extensions and are therefore reserved to allow for the possibility of future adoption of those extensions. Syntax FutureReservedWord :: one of abstract int short enum boolean interface export static byte extends long super char final native synchronized class float package throws const goto private transient implements protected volatile Comment [pL3]: This table needs to be repacked

12 January 2009

public

double

import

- 15 -

to get rid of the holes. Deleted: debugger

#### Note

The identifiers 'const', 'let', and 'yield' are likely to be used in a future version of this standard.

- 16 -

#### 7.6 Identifiers

#### Description

Identifiers are interpreted according to the grammar given in Section 5.16 of the Unicode standard, with some small modifications. This grammar is based on both normative and informative character categories specified by the Unicode <u>Standard</u>. The characters in the specified categories in version <u>3.0</u> of the Unicode standard must be treated as in those categories by all conforming ECMAScript implementations.

This standard specific character additions: The dollar sign (\$) and the underscore (\_) are permitted anywhere in an identifier

Unicode escape sequences are also permitted in identifiers, where they contribute a single character to the identifier, as computed by the CV of the *UnicodeEscapeSequence* (see 7.8.4). The  $\$  preceding the *UnicodeEscapeSequence* does not contribute a character to the identifier. A *UnicodeEscapeSequence* cannot be used to put a character into an identifier that would otherwise be illegal. In other words, if a  $\$  *UnicodeEscapeSequence* sequence were replaced by its *UnicodeEscapeSequence*'s CV, the result must still be a valid *Identifier* that has the exact same sequence of characters as the original *Identifier*.

Two identifiers that are canonically equivalent according to the Unicode standard are *not* equal unless they are represented by the exact same sequence of <u>code units</u> (in other words, <u>conforming ECMAScript</u> implementations are only required to do bitwise comparison on identifiers). The intent is that the incoming source text has been converted to normalised form C before it reaches the compiler.

ECMAScript implementations may recognize identifier characters defined in later editions of the Unicode Standard. If portability is a concern, programmers should only employ identifier characters defined in Unicode 3.0.

#### Syntax

Identifier :: IdentifierName **but not** ReservedWord

#### IdentifierName ::

IdentifierStart IdentifierName IdentifierPart

#### IdentifierStart ::

UnicodeLetter \$

 $\overline{\chi}$  UnicodeEscapeSequence

#### IdentifierPart ::

IdentifierStart UnicodeCombiningMark UnicodeDigit UnicodeConnectorPunctuation \ UnicodeEscapeSequence

#### UnicodeLetter

any character in the Unicode categories "Uppercase letter (Lu)", "Lowercase letter (Ll)", "Titlecase letter (Lt)", "Modifier letter (Lm)", "Other letter (Lo)", or "Letter number (Nl)".

#### UnicodeCombiningMark

any character in the Unicode categories "Non-spacing mark (Mn)" or "Combining spacing mark (Mc)"

#### UnicodeDigit

any character in the Unicode category "Decimal number (Nd)"

12 January 2009

#### Deleted: upcoming version 3.0 of the Deleted: standard Deleted: 2.1 Deleted: ; however, conforming ECMAScript implementations may allow additional legal identifier characters based on the category assignment from later versions of Unicode Deleted: one departure from the grammar given in the Unicode standard Deleted: The dollar sign is intended for use only in

mechanically generated code.

Deleted: code point

	nnectorPunctuation character in the Unicode category "Connector punctuation (Pc)"					
UnicodeEsc see 7	vapeSequence 2.8.4.					
HexDigit :: 0	oneof 123456789abcdefABCDEF					
7.7 I Syntax	Punctuators					
Punctuator	:: one of					
{	) ( ) [ ]					
	; , < > <=					
>=	! !					
+	- * % ++					
~~	>>>> &   ^					
!	~ &&    ? :					
=	+= -= *= %= <<=					
>>=	>>>= &=  = ^=					
DivPunctua /	tor :: one of /=					
/	7-					
Syntax Literal :: Null1 Bool Num	1					
	Semantics					
	The value of the null literal <b>null</b> is the sole value of the Null type, namely <b>null</b> .					
7.8.2 Syntax	Boolean Literals					
BooleanLite						
fals						
	Semantics					
	The value of the Boolean literal true is a value of the Boolean type, namely true.					
	The value of the Boolean literal <b>false</b> is a value of the Boolean type, namely <b>false</b> .					
7.8.3	Numeric Literals					
Syntax						
	12 January 2009					

- 17 -

NumericLiteral **::** DecimalLiteral HexIntegerLiteral

DecimalLiteral ::

DecimalIntegerLiteral . DecimalDigits<sub>opt</sub> ExponentPart<sub>opt</sub> . DecimalDigits ExponentPart<sub>opt</sub> DecimalIntegerLiteral ExponentPart<sub>opt</sub>

R

9

DecimalIntegerLiteral :: 0

NonZeroDigit DecimalDigits<sub>opt</sub>

DecimalDigits :: DecimalDigit DecimalDigits DecimalDigit

DecimalDigit :: one of 0 1 2 3 4

NonZeroDigit :: one of 1 2 3 4 5 6 7 8

ExponentPart :: ExponentIndicator SignedInteger

#### ExponentIndicator :: one of e E

SignedInteger :: DecimalDigits + DecimalDigits - DecimalDigits

HexIntegerLiteral :: 0x HexDigit 0X HexDigit

HexIntegerLiteral HexDigit

The source character immediately following a *NumericLiteral* must not be an *IdentifierStart* or *DecimalDigit*.

NOTE

For example:

3in

is an error and not the two input elements 3 and in.

#### Semantics

A numeric literal stands for a value of the Number type. This value is determined in two steps: first, a mathematical value (MV) is derived from the literal; second, this mathematical value is rounded as described below.

The MV of NumericLiteral :: DecimalLiteral is the MV of DecimalLiteral.

The MV of NumericLiteral :: HexIntegerLiteral is the MV of HexIntegerLiteral.

The MV of DecimalLiteral :: DecimalIntegerLiteral . is the MV of DecimalIntegerLiteral.

The MV of *DecimalLiteral* :: *DecimalIntegerLiteral* . *DecimalDigits* is the MV of *DecimalIntegerLiteral* plus (the MV of *DecimalDigits* times  $10^{-n}$ ), where *n* is the number of characters in *DecimalDigits*.

12 January 2009

- 18 -

The MV of *DecimalLiteral* :: *DecimalIntegerLiteral* . *ExponentPart* is the MV of *DecimalIntegerLiteral* times 10<sup>e</sup>, where e is the MV of *ExponentPart*.

The MV of *DecimalLiteral* :: *DecimalIntegerLiteral* . *DecimalDigits ExponentPart* is (the MV of *DecimalIntegerLiteral* plus (the MV of *DecimalDigits* times  $10^{-n}$ )) times  $10^{e}$ , where *n* is the number of characters in *DecimalDigits* and *e* is the MV of *ExponentPart*.

The MV of *DecimalLiteral* ::. *DecimalDigits* is the MV of *DecimalDigits* times  $10^{-n}$ , where *n* is the number of characters in *DecimalDigits*.

The MV of *DecimalLiteral* ::. *DecimalDigits ExponentPart* is the MV of *DecimalDigits* times  $10^{e-n}$ , where *n* is the number of characters in *DecimalDigits* and *e* is the MV of *ExponentPart*.

The MV of DecimalLiteral :: DecimalIntegerLiteral is the MV of DecimalIntegerLiteral.

The MV of *DecimalLiteral* :: *DecimalIntegerLiteral ExponentPart* is the MV of *DecimalIntegerLiteral* times  $10^e$ , where *e* is the MV of *ExponentPart*.

The MV of *DecimalIntegerLiteral* :: 0 is 0.

The MV of *DecimalIntegerLiteral* :: *NonZeroDigit DecimalDigits* is (the MV of *NonZeroDigit* times 10<sup>n</sup>) plus the MV of *DecimalDigits*, where *n* is the number of characters in *DecimalDigits*.

The MV of *DecimalDigits* :: *DecimalDigit* is the MV of *DecimalDigit*.

The MV of *DecimalDigits* :: *DecimalDigits DecimalDigit* is (the MV of *DecimalDigits* times 10) plus the MV of *DecimalDigit*.

The MV of ExponentPart :: ExponentIndicator SignedInteger is the MV of SignedInteger.

The MV of SignedInteger :: DecimalDigits is the MV of DecimalDigits.

The MV of SignedInteger :: + DecimalDigits is the MV of DecimalDigits.

The MV of SignedInteger :: - DecimalDigits is the negative of the MV of DecimalDigits.

The MV of *DecimalDigit* :: 0 or of *HexDigit* :: 0 is 0.

The MV of *DecimalDigit* :: 1 or of *NonZeroDigit* :: 1 or of *HexDigit* :: 1 is 1.

The MV of *DecimalDigit* :: 2 or of *NonZeroDigit* :: 2 or of *HexDigit* :: 2 is 2.

The MV of *DecimalDigit* :: 3 or of *NonZeroDigit* :: 3 or of *HexDigit* :: 3 is 3.

The MV of *DecimalDigit* :: 4 or of *NonZeroDigit* :: 4 or of *HexDigit* :: 4 is 4.

The MV of *DecimalDigit* :: 5 or of *NonZeroDigit* :: 5 or of *HexDigit* :: 5 is 5.

The MV of *DecimalDigit* :: 6 or of *NonZeroDigit* :: 6 or of *HexDigit* :: 6 is 6.

The MV of *DecimalDigit* :: 7 or of *NonZeroDigit* :: 7 or of *HexDigit* :: 7 is 7.

The MV of *DecimalDigit* :: 8 or of *NonZeroDigit* :: 8 or of *HexDigit* :: 8 is 8.

The MV of *DecimalDigit* :: 9 or of *NonZeroDigit* :: 9 or of *HexDigit* :: 9 is 9.

The MV of *HexDigit* :: a or of *HexDigit* :: A is 10.

The MV of *HexDigit* :: **b** or of *HexDigit* :: **B** is 11.

The MV of *HexDigit* :: c or of *HexDigit* :: c is 12.

The MV of *HexDigit* :: d or of *HexDigit* :: D is 13.

The MV of *HexDigit* :: e or of *HexDigit* :: E is 14.

The MV of HexIntegerLiteral :: **0x** HexDigit is the MV of HexDigit.

The MV of HexIntegerLiteral :: **OX** HexDigit is the MV of HexDigit.

The MV of *HexIntegerLiteral* :: *HexIntegerLiteral HexDigit* is (the MV of *HexIntegerLiteral* times 16) plus the MV of *HexDigit*.

Once the exact MV for a numeric literal has been determined, it is then rounded to a value of the Number type. If the MV is 0, then the rounded value is +0; otherwise, the rounded value must be *the* number value for the MV (in the sense defined in 8.5), unless the literal is a *DecimalLiteral* and the literal has more than 20 significant digits, in which case the number value may be either the number value for the MV of a literal produced by replacing each significant digit after the 20th with a 0 digit or the number value for the MV of a literal produced by replacing each significant digit after the 20th with a 0 digit and then incrementing the literal at the 20th significant digit position. A digit is *significant* if it is not part of an *ExponentPart* and

it is not 0; or

there is a nonzero digit to its left and there is a nonzero digit, not in the ExponentPart, to its right.

The MV of *HexDigit* :: **f** or of *HexDigit* :: **f** is 15.

- 20 -

#### 7.8.4 String Literals

A string literal is zero or more characters enclosed in single or double quotes. Each character may be represented by an escape sequence. <u>All Unicode characters may appear literally in a string literal except</u> for the closing quote character, backslash, carriage return, line separator, paragraph separator, and line feed. Any character may appear in the form of an escape sequence.

### Syntax

StringLiteral :: " DoubleStringCharacters<sub>opt</sub> " ' SingleStringCharacters<sub>opt</sub> '

#### DoubleStringCharacters ::

 $DoubleStringCharacter DoubleStringCharacters_{opt}$ 

#### SingleStringCharacters :: SingleStringCharacter SingleStringCharacters<sub>opt</sub>

DoubleStringCharacter ::

SourceCharacter **but not** double-quote " **or** backslash **\ or** LineTerminator \ EscapeSequence <u>LineContinuation</u>

SingleStringCharacter :: SourceCharacter **but not** single-quote ' **or** backslash \ **or** LineTerminator \ EscapeSequence LineContinuation

#### LineContinuation ::

<u>\</u> LineTerminatorSequence

#### EscapeSequence ::

CharacterEscapeSequence 0 [lookahead ∉ DecimalDigit] HexEscapeSequence UnicodeEscapeSequence

CharacterEscapeSequence :: SingleEscapeCharacter NonEscapeCharacter

SingleEscapeCharacter :: one of ' " b f n r t

#### NonEscapeCharacter ::

SourceCharacter but not EscapeCharacter or LineTerminator

EscapeCharacter :: SingleEscapeCharacter DecimalDigit x u

u

UnicodeEscapeSequence :: u HexDigit HexDigit HexDigit HexDigit

The definitions of the nonterminal *HexDigit* is given in section 7.8.3. *SourceCharacter* is described in sections 2 and 6.

A string literal stands for a value of the String type. The string value (SV) of the literal is described in terms of character values (CV) contributed by the various parts of the string literal. As part of this process, some characters within the string literal are interpreted as having a mathematical value (MV), as described below or in section 7.8.3.

The SV of StringLiteral :: "" is the empty character sequence.

The SV of StringLiteral :: ' ' is the empty character sequence.

The SV of StringLiteral :: " DoubleStringCharacters " is the SV of DoubleStringCharacters.

The SV of StringLiteral :: ' SingleStringCharacters ' is the SV of SingleStringCharacters.

The SV of *DoubleStringCharacters* :: *DoubleStringCharacter* is a sequence of one character, the CV of *DoubleStringCharacter*.

The SV of *DoubleStringCharacters* :: *DoubleStringCharacter DoubleStringCharacters* is a sequence of the CV of *DoubleStringCharacter* followed by all the characters in the SV of *DoubleStringCharacters* in order.

The SV of *SingleStringCharacters* :: *SingleStringCharacter* is a sequence of one character, the CV of *SingleStringCharacter*.

The SV of *SingleStringCharacters* :: *SingleStringCharacter SingleStringCharacters* is a sequence of the CV of *SingleStringCharacter* followed by all the characters in the SV of *SingleStringCharacters* in order.

The SV of LineContinuation :: \ LineTerminator is the empty character sequence

The CV of DoubleStringCharacter :: SourceCharacter but not double-quote " or backslash \ or LineTerminator is the SourceCharacter character itself.

The CV of *DoubleStringCharacter* :: \ *EscapeSequence* is the CV of the *EscapeSequence*.

The CV of SingleStringCharacter :: SourceCharacter but not single-quote ' or backslash \ or LineTerminator is the SourceCharacter character itself.

The CV of *SingleStringCharacter* :: \ *EscapeSequence* is the CV of the *EscapeSequence*.

The CV of EscapeSequence :: CharacterEscapeSequence is the CV of the CharacterEscapeSequence.

The CV of *EscapeSequence* **::** 0 [lookahead \not DecimalDigui]is a <NUL> character (Unicode value 0000).

The CV of *EscapeSequence* :: *HexEscapeSequence* is the CV of the *HexEscapeSequence*.

The CV of EscapeSequence :: UnicodeEscapeSequence is the CV of the UnicodeEscapeSequence.

The CV of *CharacterEscapeSequence* :: *SingleEscapeCharacter* is the character whose <u>code unit</u> value is determined by the *SingleEscapeCharacter* according to the following table:

Escape Sequence	<b><u>Code Unit</u> Value</b>	Name	Symbol
\b	\u0008	backspace	<bs></bs>
\t	\u0009	horizontal tab	<ht></ht>
\n	\u000A	line feed (new line)	<lf></lf>
v/	\u000B	vertical tab	<vt></vt>
\f	\u000C	form feed	<ff></ff>
\r	\u000D	carriage return	<cr></cr>
Λ"	\u0022	double quote	"
λ'	\u0027	single quote	'
11	\u005C	backslash	١

The CV of CharacterEscapeSequence :: NonEscapeCharacter is the CV of the NonEscapeCharacter.

The CV of NonEscapeCharacter :: SourceCharacter but not EscapeCharacter or LineTerminator is the SourceCharacter character itself.

The CV of *HexEscapeSequence* :: **x** *HexDigit HexDigit* is the character whose <u>code unit</u> value is (16 times the MV of the first *HexDigit*) plus the MV of the second *HexDigit*.

Deleted: code point

12 January 2009

Deleted: code point

The CV of UnicodeEscapeSequence ::  $\mathbf{u}$  HexDigit HexDigit HexDigit HexDigit is the character whose code unit value is (4096 (that is, 16<sup>3</sup>) times the MV of the first HexDigit) plus (256 (that is, 16<sup>2</sup>) times the MV of the second HexDigit) plus (16 times the MV of the third HexDigit) plus the MV of the fourth HexDigit.

#### NOTE

A <u>line terminator</u> character cannot appear in a string literal, <u>except when</u> preceded by a backslash <u>as</u> <u>a 'LineContinuation' to produce the empty character sequence</u>. The correct way to cause a line terminator character to be part of the string value of a string literal is to use an escape sequence such as <u>nor</u> <u>u0000A</u>.

#### 7.8.5 Regular Expression Literals

A regular expression literal is an input element that is converted to a RegExp object (section 15.10) <u>each</u> <u>time the literal is evaluated</u>. Two regular expression literals in a program evaluate to regular expression objects that never compare as === to each other even if the two literals' contents are identical. A RegExp object may also be created at runtime by **new RegExp** (section 15.10.4) or calling the **RegExp** constructor as a function (section 15.10.3).

The productions below describe the syntax for a regular expression literal and are used by the input element scanner to find the end of the regular expression literal. The strings of characters comprising the *RegularExpressionBody* and the *RegularExpressionFlags* are passed uninterpreted to the regular expression constructor, which interprets them according to its own, more stringent grammar. An implementation may extend the regular expression constructor's grammar, but it should not extend the *RegularExpressionBody* and *RegularExpressionFlags* productions or the productions used by these productions.

#### Syntax

RegularExpressionLiteral ::

/ RegularExpressionBody / RegularExpressionFlags

RegularExpressionBody :: RegularExpressionFirstChar RegularExpressionChars

RegularExpressionChars :: [empty] RegularExpressionChars RegularExpressionChar

RegularExpressionFirstChar :: NonTerminator but not \* or \ or / <u>or</u> BackslashSequence RegularExpressionClass

RegularExpressionChar :: NonTerminator but not \ or / or [ BackslashSequence <u>RegularExpressionClass</u>

BackslashSequence :: ∧ NonTerminator

NonTerminator :: SourceCharacter **but not** LineTerminator

<u>RegularExpressionClass ::</u>

[ RegularExpressionClassPreamble RegularExpressionClassChars ]

<u>RegularExpressionClassPreamble ::</u>

[empty]

7\_

=

12 January 2009

Deleted: code point

Deleted: 'LineTerminator'
Deleted: even if

#### Deleted: when it is scanned

**Deleted:** The object is created before evaluation of the containing program or function begins. Evaluation of the literal produces a reference to that object; it does not create a new object.

- 22 -

<u>RegularExpressionClassChars</u> :: [empty]

RegularExpressionClassChars RegularExpressionClassChar

<u>RegularExpressionClassChar</u> :: <u>NonTerminator **but not ] or \ or -**<u>- RegularExpressionClassChar</u> <u>BackslashExpression</u></u>

## RegularExpressionFlags :: [empty]

RegularExpressionFlags IdentifierPart

#### NOTE

Regular expression literals may not be empty; instead of representing an empty regular expression literal, the characters // start a single-line comment. To specify an empty regular expression, use /(?:)/.

#### Semantics

A regular expression literal evaluates to a value of the Object type that is an instance of the standard built-in constructor RegExp. This value is determined in two steps: first, the characters comprising the regular expression's *RegularExpressionBody* and *RegularExpressionFlags* production expansions are collected uninterpreted into two strings Pattern and Flags, respectively. Then each time the literal is evaluated, a new object is created as if by the expression new RegExp (Pattern, Flags) where RegExp is the standard built-in constructor with that name. The newly constructed object becomes the value of the RegularExpressionLiteral. If the call to new RegExp would generate an error, the error must be reported while scanning the program.

#### 7.9 Automatic Semicolon Insertion

Certain ECMAScript statements (empty statement, variable statement, expression statement, do-while statement, continue statement, break statement, return statement, and throw statement) must be terminated with semicolons. Such semicolons may always appear explicitly in the source text. For convenience, however, such semicolons may be omitted from the source text in certain situations. These situations are described by saying that semicolons are automatically inserted into the source code token stream in those situations.

#### 7.9.1 Rules of Automatic Semicolon Insertion

- When, as the program is parsed from left to right, a token (called the *offending token*) is encountered that is not allowed by any production of the grammar, then a semicolon is automatically inserted before the offending token if one or more of the following conditions is true:
  - 1. The offending token is separated from the previous token by at least one *LineTerminator*.
  - 2. The offending token is }.
- When, as the program is parsed from left to right, the end of the input stream of tokens is encountered and the parser is unable to parse the input token stream as a single complete ECMAScript *Program*, then a semicolon is automatically inserted at the end of the input stream.
- When, as the program is parsed from left to right, a token is encountered that is allowed by some production of the grammar, but the production is a *restricted production* and the token would be the first token for a terminal or nonterminal immediately following the annotation "[no *LineTerminator* here]" within the restricted production (and therefore such a token is called a restricted token), and the restricted token is separated from the previous token by at least one *LineTerminator*, then a semicolon is automatically inserted before the restricted token.

However, there is an additional overriding condition on the preceding rules: a semicolon is never inserted automatically if the semicolon would then be parsed as an empty statement or if that semicolon would become one of the two semicolons in the header of a **for** statement (section 12.6.3).

#### NOTE

.

These are the only restricted productions in the grammar:

12 January 2009

#### Deleted: stands for

**Deleted:** constructor is called with two arguments Pattern and Flags and t

## Deleted: result Deleted: becomes the value of the

RegularExpressionLiteral

#### Deleted: If

Deleted: s

**Deleted:** an implementation may, at its discretion, either report the error immediately while scanning the program, or it may defer the error until the regular expression literal is evaluated in the course of program execution

**Comment [pL4]:** Note that both IE and FF detect early (testcase below). <script>

<pre>var falsy = function(){return</pre>
$0\}();$
re = /[/]/; alert(re); if (falsy) {
if (falsy) {
re2 = /(/; alert(re2);
alert(re2);

```
- 24 -
```

```
PostfixExpression :
```

LeftHandSideExpression [no LineTerminator here] ++ LeftHandSideExpression [no LineTerminator here] --

ContinueStatement :

**continue** [no *LineTerminator* here] *Identifier*<sub>opt</sub> ;

BreakStatement : break [no LineTerminator here] Identifier<sub>out</sub>;

ReturnStatement : return [no LineTerminator here] Expression<sub>opt</sub> ;

ThrowStatement: throw [no LineTerminator here] Expression ;

The practical effect of these restricted productions is as follows:

- When a ++ or -- token is encountered where the parser would treat it as a postfix operator, and at least one *LineTerminator* occurred between the preceding token and the ++ or -- token, then a semicolon is automatically inserted before the ++ or -- token.
- When a continue, break, return, or throw token is encountered and a *LineTerminator* is encountered before the next token, a semicolon is automatically inserted after the continue, break, return, or throw token.

The resulting practical advice to ECMAScript programmers is:

- A postfix ++ or -- operator should appear on the same line as its operand.
- An *Expression* in a **return** or **throw** statement should start on the same line as the **return** or **throw** token.
- A label in a **break** or **continue** statement should be on the same line as the **break** or **continue** token.

#### 7.9.2 Examples of Automatic Semicolon Insertion

The source

{ 1 2 } 3

is not a valid sentence in the ECMAScript grammar, even with the automatic semicolon insertion rules. In contrast, the source

{ 1 2 } 3

is also not a valid ECMAScript sentence, but is transformed by automatic semicolon insertion into the following:

{ 1

;2 ;} 3;

which is a valid ECMAScript sentence.

The source

for (a; b )

is not a valid ECMAScript sentence and is not altered by automatic semicolon insertion because the semicolon is needed for the header of a **for** statement. Automatic semicolon insertion never inserts one of the two semicolons in the header of a **for** statement.

The source

- 25 -

```
return
a + b
```

is transformed by automatic semicolon insertion into the following:

return; a + b;

#### NOTE

The expression **a** + **b** is not treated as a value to be returned by the **return** statement, because a 'LineTerminator' separates it from the token **return**.

The source

a = b ++c

is transformed by automatic semicolon insertion into the following:

a = b; ++c;

NOTE

The token ++ is not treated as a postfix operator applying to the variable **b**, because a 'LineTerminator' occurs between **b** and ++.

The source

if (a > b)else c = d

is not a valid ECMAScript sentence and is not altered by automatic semicolon insertion before the **else** token, even though no production of the grammar applies at that point, because an automatically inserted semicolon would then be parsed as an empty statement.

The source

a = b + c (d + e).print()

is *not* transformed by automatic semicolon insertion, because the parenthesised expression that begins the second line can be interpreted as an argument list for a function call:

a = b + c(d + e).print()

In the circumstance that an assignment statement must begin with a left parenthesis, it is a good idea for the programmer to provide an explicit semicolon at the end of the preceding statement rather than to rely on automatic semicolon insertion.

### 8 Types

Algorithms within this specification manipulate values each of which has an associated type. The possible value types are exactly those defined in this section. Types are further subclassified into ECMAScript language types and specification types.

An ECMAScript language type corresponds to values that are directly manipulated by an ECMAScript programmer using the ECMAScript language. The ECMAScript language types are Undefined, Null, Boolean, String, Number, and Object.

A specification type corresponds to meta-values that are used within algorithms to describe the semantics of ECMAScript language constructs and ECMAScript language types. The specification types are Reference, List, Completion, Property Descriptor, Property Identifier, Lexical Environment, and Environment Record. Specification type values are specification artifacts that do not necessarily correspond to any specific entity within an ECMAScript implementation. Specification type values are used to describe intermediate results of

- 26 -

# ECMAScript expression evaluation but such values cannot be stored as properties of objects or values of ECMAScript language variables,

#### 8.1 The Undefined Type

The Undefined type has exactly one value, called **undefined**. Any variable that has not been assigned a value has the value **undefined**.

### 8.2 The Null Type

The Null type has exactly one value, called **null**.

#### 8.3 The Boolean Type

The Boolean type represents a logical entity having two values, called true and false.

#### 8.4 The String Type

I

The String type is the set of all finite ordered sequences of zero or more 16-bit unsigned integer values ("elements"). The String type is generally used to represent textual data in a running ECMAScript program, in which case each element in the string is treated as a <u>code unit</u> value (see section 6). Each element is regarded as occupying a position within the sequence. These positions are indexed with nonnegative integers. The first element (if any) is at position 0, the next element (if any) at position 1, and so on. The length of a string is the number of elements (i.e., 16-bit values) within it. The empty string has length zero and therefore contains no elements.

When a string contains actual textual data, each element is considered to be a single UTF-16 unit. Whether or not this is the actual storage format of a String, the characters within a String are numbered as though they were represented using UTF-16. All operations on Strings (except as otherwise stated) treat them as sequences of undifferentiated 16-bit unsigned integers; they do not ensure the resulting string is in normalised form, nor do they ensure language-sensitive results.

#### NOTE

The rationale behind these decisions was to keep the implementation of Strings as simple and highperforming as possible. The intent is that textual data coming into the execution environment from outside (e.g., user input, text read from a file or received over the network, etc.) be converted to Unicode Normalised Form C before the running program sees it. Usually this would occur at the same time incoming text is converted from its original character encoding to Unicode (and would impose no additional overhead). Since it is recommended that ECMAScript source code be in Normalised Form C, string literals are guaranteed to be normalised (if source text is guaranteed to be normalised), as long as they do not contain any Unicode escape sequences.

#### 8.5 The Number Type

The Number type has exactly 18437736874454810627 (that is,  $2^{64}-2^{53}+3$ ) values, representing the doubleprecision 64-bit format IEEE 754 values as specified in the IEEE Standard for Binary Floating-Point Arithmetic, except that the 9007199254740990 (that is,  $2^{53}-2$ ) distinct "Not-a-Number" values of the IEEE Standard are represented in ECMAScript as a single special **NaN** value. (Note that the **NaN** value is produced by the program expression **NaN**.) In some implementations, external code might be able to detect a difference between various Non-a-Number values, but such behaviour is implementation-dependent; to ECMAScript code, all NaN values are indistinguishable from each other.

There are two other special values, called **positive Infinity** and **negative Infinity**. For brevity, these values are also referred to for expository purposes by the symbols  $+\infty$  and  $-\infty$ , respectively. (Note that these two infinite number values are produced by the program expressions +Infinity (or simply Infinity) and -Infinity.)

The other 18437736874454810624 (that is,  $2^{64}-2^{53}$ ) values are called the finite numbers. Half of these are positive numbers and half are negative numbers; for every finite positive number there is a corresponding negative number having the same magnitude.

Note that there is both a **positive zero** and a **negative zero**. For brevity, these values are also referred to for expository purposes by the symbols +0 and -0, respectively. (Note that these two zero number values are produced by the program expressions +0 (or simply 0) and -0.)

The 18437736874454810622 (that is,  $2^{64}-2^{53}-2$ ) finite nonzero values are of two kinds:

12 January 2009

**Deleted:** A value is an entity that takes on one of nine types. There are nine types (Undefined, Null, Boolean, String, Number, Object, Reference, List, and Completion). Values of type Reference, List, and Completion are used only as intermediate results of expression evaluation and cannot be stored as properties of objects.

Deleted: code point

**Deleted:**, assuming that the globally defined variable **NaN** has not been altered by program execution

**Deleted:**, assuming that the globally defined variable **Infinity** has not been altered by program execution 18428729675200069632 (that is,  $2^{64}-2^{54}$ ) of them are normalised, having the form

 $s \times m \times 2^{e}$ 

where s is +1 or -1, m is a positive integer less than  $2^{53}$  but not less than  $2^{52}$ , and e is an integer ranging from -1074 to 971, inclusive.

The remaining 9007199254740990 (that is,  $2^{53}$ -2) values are denormalised, having the form

 $s \times m \times 2^e$ 

where s is +1 or -1, m is a positive integer less than  $2^{52}$ , and e is -1074.

Note that all the positive and negative integers whose magnitude is no greater than  $2^{53}$  are representable in the Number type (indeed, the integer 0 has two representations, +0 and -0).

A finite number has an *odd significand* if it is nonzero and the integer *m* used to express it (in one of the two forms shown above) is odd. Otherwise, it has an *even significand*.

In this specification, the phrase "the number value for x" where x represents an exact nonzero real mathematical quantity (which might even be an irrational number such as  $\pi$ ) means a number value chosen in the following manner. Consider the set of all finite values of the Number type, with -0 removed and with two additional values added to it that are not representable in the Number type, namely  $2^{1024}$  (which is  $+1 \times 2^{53} \times 2^{971}$ ) and  $-2^{1024}$  (which is  $-1 \times 2^{53} \times 2^{971}$ ). Choose the member of this set that is closest in value to x. If two values of the set are equally close, then the one with an even significand is chosen; for this purpose, the two extra values  $2^{1024}$  are considered to have even significands. Finally, if  $2^{1024}$  was chosen, replace it with  $+\infty$ ; if  $-2^{1024}$  was chosen value is used unchanged. The result is the number value for x. (This procedure corresponds exactly to the behaviour of the IEEE 754 "round to nearest" mode.)

Some ECMAScript operators deal only with integers in the range  $-2^{31}$  through  $2^{31}-1$ , inclusive, or in the range 0 through  $2^{32}-1$ , inclusive. These operators accept any value of the Number type but first convert each such value to one of  $2^{32}$  integer values. See the descriptions of the ToInt32 and ToUint32 operators in sections 9.5 and 9.6, respectively.

### 8.6 The Object Type

An Object is a collection of properties. Each property is either a named data property, a named accessor property, or an internal property.

• A named data property associates a name with a value and a set of boolean attributes.

- A named accessor property associates a name with a get method, a set method, and a set of boolean attributes.
- An internal property has no name and is not directly accessible via the property accessor operators. Internal properties exist purely for specification purposes. How and when internal properties are used is specified by the language specification below.

There are two types of access for normal (non-internal) properties: get and put, corresponding to retrieval and assignment, respectively,

#### 8.6.1 Property Attributes

Attributes are used in this specification to define and explain the state of named properties. A named data property associates a name with the following attributes:

<u>Attribute Name</u>	<u>Value</u> <u>Domain</u>	Description
[[Value]]	<u>Any</u> ECMAScript language type	The value retrieved by reading the property.

Table 1 Attributes of a Named Data Property

12 January 2009

Deleted: co	nsists of a name,	a value and a set
of attributes		

Deleted: 0

Deleted: an unordered

- 28 -

[[Writable]]	Boolean	If false, attempts by ECMAScript code to assign the property's value will not succeed.
[[Enumerable]]	<u>Boolean</u>	If <b>true</b> , the property will be enumerated by a for-in enumeration (section 12.6.4). Otherwise, the property is said to be non-enumerable.
[[Configurable]]	Boolean	If <b>false</b> , attempts to delete the property, change the property to be an accessor property, or change its attributes will fail.

A named accessor property associates a name with the following attributes:

### Table 2 Attributes of a Named Accessor Property

<u>Attribute Name</u>	<u>Value Type Domain</u>	<u>Description</u>
[[Get]]	Object or Undefined	If the value is an Object it must be a function. The function is called with no-arguments to return the property value each time the property is read.
[[Set]]	Object or Undefined	If the value is an Object it must be a function. The function is called with the assigned value as its sole argument each time the property is assigned. The effect of a property's [[Set]] method may, but it not required to, have an effect on the value returned by subsequent calls to the property's [[Get]] function.
[[Enumerable]]	Boolean	If <b>true</b> , the property is to be enumerated by a for-in enumeration (section 12.6.4). Otherwise, the property is said to be non-enumerable.
[[Configurable]]	Boolean	If <b>false</b> , attempts to delete the property, change the property to be a data property, or change its attributes will fail.

If the value of an attribute is not explicitly specified for a named property, the default value as defined in the following table is used:

## Table 3 Default Attribute Values

<u>Attribute</u> <u>Name</u>	<u>Default Value</u>
[[Value]]	<u>undefined</u>
[[Get]]	undefined
[[Set]]	<u>undefined</u>
[[Writable]]	false
[[Enumerable]]	<u>false</u>
[[Configurable]]	<u>false</u>

## 8.6.2 <u>Object Internal Properties and Methods</u>

This specification uses various internal properties and methods to define the semantics of object values. Thse internal properties and methods are not part of the <u>ECMAScript</u> language. They are defined by this specification purely for expository purposes. An implementation of ECMAScript must behave as if it produced and operated upon internal properties in the manner described here. For the purposes of this document, the names of internal properties are enclosed in double square brackets [[ ]]. When an

12 January 2009

Deleted: A property can have zero or more attribut	es
from the following set:¶	
ttribute	

Deleted: Internal

algorithm uses an internal property of an object and the object does not implement the indicated internal property, a **TypeError** exception is thrown.

The following table summarises the internal properties used by this specification <u>that are applicable to</u> <u>all ECMAScript objects</u>. The description indicates their behaviour for native ECMAScript objects, <u>unless</u> stated otherwise in this document for particular types of ECMAScript objects. In particular, Array objects have a slightly different definition of the [[ThrowingPut]] method (see 15.4.5.1) and String objects have a different definition of the [[GetOwnProperty]] method. Host objects may <u>support</u> these internal <u>properties</u> with any implementation-dependent behaviour, or it may be that a host object <u>supports</u> only some internal <u>properties</u> and not others.

The "Value Type Domain" column of the following tables define the types of values associated with internal properties. The type names refer to the types desfined in section 8 augumented by the following additional names. "any" means the value may be any ECMAScript language type. "primitive" means Undefined, Null, Boolean, String, or Number. "SpecOp" means the internal property is an implementation provided procedure defined by an abstract operation specification. "SpecOp" is followed by a list of descriptive parameter names. If a parameter name is the same as a type name then the name describes the type of the parameter. If a "SpecOp" returns a value its parameter list is followed by the symbol " $\rightarrow$ " and the type of the returned value.

Internal Property	<u> Value Type Domain</u>	Description
[[Prototype]]	Object or Null	The prototype of this object.
[[Class]]	String	A string value indicating a specification defined
		classification of objects.
[[PrimitiveValue]]	primitive	Internal state information associated with this object.
[[Extensible]]	Boolean	If true, own properties may be added to the object.
[[Get]]	<u>SpecOp(propertyName) <math>\rightarrow</math></u>	Returns the value of the <u>named</u> property.
	any	
[[GetOwnProperty]]	<u>SpecOp (propertyName)</u> →	Returns the Property Descriptor of the named own
	Undefined or Property	property of this object, or undefined if absent.
	<u>Descriptor</u>	
[[GetProperty]]	SpecOp ( <i>propertyName</i> ) →	Returns the fully populated Property Descriptor of the
	Undefined or Property	named property of this object, or undefined if absent.
	Descriptor	
[[Put]]	SpecOp (propertyName, any)	Sets the specified <u>named</u> property to the value of the
		second parameter.
[[CanPut]]	<u>SpecOp (propertyName)</u> →	Returns a <u>Boolean</u> value indicating whether a [[Put]]
	<u>Boolean</u>	operation with PropertyName can be performed.
[[HasProperty]]	<u>SpecOp (propertyName)</u> →	Returns a Boolean value indicating whether the object
	<u>boolean</u>	already has a property with the given name.
[[Delete]]	<u>SpecOp</u> (PropertyName,	Removes the specified <u>named own</u> property from the
	<u>Boolean) → Boolean</u>	object. The flag controls failure handling.
[[DefaultValue]]	<u>SpecOp (Hint) <math>\rightarrow</math> primitive</u>	Hint is a string. Returns a default value for the object.
[[DefineOwnProperty]]	SpecOp (propertyName,	Creates or alters the named own property to have the
	PropertyDesriptorc.	state described by a Property Descriptor. The flag
	<u>Boolean</u>	controls failure handling.
[[ThrowingPut]]	SpecOp (propertyName, any,	Sets the specified named property to the value of the
	Boolean)	second parameter. The flag controls failure handling.

Table 4 Internal Properties Common to All Objects

All ECMAScript objects have an internal property called [[Prototype]]. The value of this property is either **null** or an object and is used for implementing inheritance. Named data properties of the [[Prototype]] object are inherited (are visible as properties of the child object) for the purposes of get access, but not for put access. Named accessor properties are inherited for both get access and put access.

12 January 2009

Deleted: There are two types of access for normal (non-internal) properties: get and put, corresponding to retrieval and assignment, respectively.¶ Native ECMAScript objects have an internal property called [[Prototype]]. The value of this property is either null or an object and is used for implementing inheritance. Properties of the

[[Prototype]] object are visible as properties of the child object for the purposes of get access, but not for put access.¶

- Deleted: implement
- Deleted: methods

Deleted: implements

Deleted: methods

Deleted: Par	ameters
Deleted: non	e
Deleted: non	e
Deleted: the	kind of this object
Deleted: non	e
Deleted: P	

Deleted: P
Deleted: Value
Deleted: Value
Deleted: P
Deleted: boolean
Deleted: will succeed
Deleted: P
Deleted: b
Deleted: member
<b>Deleted:</b> , which should be a primitive value (not an object or reference)
<b>Comment [pL5]:</b> Divide the table into two; one is properties of all objects, and the other is properties that apply to only some objects.
Deleted: [[Construct]]

#### - 29 -

Every object (including host objects) must implement the [[Prototype]], [[Class]], and [[Extensible]] internal data properties and the [[Get]], [[GetProperty]], [[GetOwnProperty]], [[DefineOwnProperty]], [[Put]], [[CanPut]], [[HasProperty]], [[Delete]], and [[DefaultValue]] internal methods. (Note, however, that the [[DefaultValue]] method may, for some objects, simply throw a **TypeError** exception.)

The value of the [[Prototype]] property must be either an object or **null**, and every [[Prototype]] chain must have finite length (that is, starting from any object, recursively accessing the [[Prototype]] property must eventually lead to a **null** value). Whether or not a native object can have a host object as its [[Prototype]] depends on the implementation.

The value of the [[Class]] property is defined by this specification for every kind of built-in object. The value of the [[Class]] property of a host object may be any <u>String</u> value, even a value used by a built-in object for its [[Class]] property. The value of a [[Class]] property is used internally to distinguish different kinds of built-in objects. Note that this specification does not provide any means for a program to access that value except through **Object.prototype.toString** (see 15.2.4.2).

For <u>most</u> native objects the <u>common internal</u> methods behave as described in described in <u>8.12</u>, except that Array objects have a slightly different implementation of the [[<u>Throwing</u>Put]] method (see 15.4.5.1) and String objects have a slightly different implementation of the [[GetOwnProperty]] method (see 15.5.5.2). Host objects may implement these methods in any manner unless specified otherwise; for example, one possibility is that [[Get]] and [[Put]] for a particular host object indeed fetch and store property values but [[HasProperty]] always generates **false**.

Table 5 Internal Properties Only Defined for Some Objects

Internal Property	<u>Value Type Domain</u>	Description
[[Construct]]	<u>SpecOp(a list of any) <math>\rightarrow</math></u>	Constructs an object. Invoked via the new operator.
	<u>Object</u>	The arguments to the SpecOp are the arguments passed
		to the new operator. Objects that implement this
		internal method are called constructors.
[[Call]]	SpecOp(a list of any) $\rightarrow$ any	Executes code associated with the object. Invoked via a
	or Reference	function call expression. The arguments to the SpecOp
		are the arguments passed to the function call
		expression. Objects that implement this internal
		method are <i>functions</i> . Only functions that are host
[[]] a la stan sall	SmacOm(mm) - Dealarr	objects may return Reference values.
[[HasInstance]]	$\underline{\text{SpecOp}(any)} \rightarrow \underline{\text{Boolean}}$	Returns a Boolean value indicating whether the argument is an Object that delegates behaviour to this
		object. Of the standard built-in ECMAScript objects,
		only Objects that are instances of the standard built-in
		constructor Function implement [[HasInstance]].
[[Scope]]	Lexical Environment	A lexical environment that defines the environment in
<u>III Seepeni</u>	<u>Elexical Environment</u>	which a Function object is executed. Of the standard
		built-in ECMAScript objects, only Objects that are
		instances of the standard built-in constructor Function
		implement [[Scope]].
[[FormalParameters]]	List	A possibly empty List containing the identifier strings
		of a Function's FormalParameterList. Of the standard
		built-in ECMAScript objects, only Objects that are
		instances of the standard built-in constructor Function
		implement [[FormalParameterList]].
[[Code]]	ECMAScript code	The ECMAScript code of a function. Of the standard
		built-in ECMAScript objects, only Objects that are
		instances of the standard built-in constructor Function
		implement [[Code]].
[[Match]]	$\underline{\text{SpecOp}(string, index}) \rightarrow$	Tests for a regular expression match and returns a
	<u>MatchResult</u>	MatchResult value (see section 15.10.2.1). Of the
		standard built-in ECMAScript objects only only
		objects that are instances of the standard built-in
L	<u> </u>	constructor RegExp implement [[Match]].

Deleted: and

Deleted: [[Get]], [[Put]], [[CanPut]], [[HasProperty]], [[Delete]] and [[DefaultValue]] Deleted: 8.6.2.1, 8.6.2.2, 8.6.2.3, 8.6.2.4, 8.6.2.5 and 8.6.2.6, respectively

**Deleted:** In the following algorithm descriptions, assume *O* is a native ECMAScript object and *P* is a string.

12 January 2009

- 30 -

#### 8.7 The Reference Specification Type

The Reference type is used to explain the behaviour of such operators as delete, typeof, and the assignment operators. For example, the left-hand operand of an assignment is expected to produce a reference. The behaviour of assignment could, instead, be explained entirely in terms of a case analysis on the syntactic form of the left-hand operand of an assignment operator, but for one difficulty: function calls are permitted to return references. This possibility is admitted purely for the sake of host objects. No builtin ECMAScript function defined by this specification returns a reference and there is no provision for a user-defined function to return a reference. (Another reason not to use a syntactic case analysis is that it would be lengthy and awkward, affecting many parts of the specification.)

A Reference is a reference to a resolved name binding. A Reference consists of three components, the base value, the referenced name and the Boolean valued strict reference flag. The base value is either null, an object, or an environment record (10.2.1). A base value of null indicates that the reference could not be resolved to a binding. The referenced name is a string,

The following abstract operations are used in this specification to access the components of references:

- GetBase(V). Returns the base value component of the reference V.
- GetReferencedName(V). Returns the referenced name component of the reference V.
- IsStrictReference(V). Returns the strict reference component of the reference V.
- IsPropertyReference(V). Returns true if the base value is an object and false if the base value is an environment record.
- IsUnresolvableReference(V). Returns **true** if the base value is **null** and **false** otherwise.

The following abstract operations are used in this specification to operate on references:

#### 8.7.1 GetValue (V)

- 1. If Type(V) is not Reference, return V.
- Let base be the result of calling GetBase(V).
- If <u>UnresolvableReference(V)</u>, throw a **ReferenceError** exception. 3.
- If IsPropertyReference(V), then
  - <u>Return the result of calling the [[Get]] method of *base*, passing GetReferencedName(V) for</u> a. the <u>argument</u>.
  - Else, base must be an environment record.
    - Return the reault of calling the GetBindingValue(N, S) concrete method of Result(2) passing a. GetReferencedName(V) and IsStrictReference(V) as arguments,

#### 8.7.2 PutValue (V, W)

- If Type(V) is not Reference, throw a **ReferenceError** exception. Let *base* be the result of calling GetBase(V).
- If UnresolvableReference(V), then
  - If IsStrictReference(V) is true, then throw a ReferenceError exception.
    - Call the [[ThrowingPut]] method for the global object, passing GetReferencedName(V) for the property name, W for the value, and false for the Throw flag.
- Else if IsPropertyReference(V), then
- Call the [[ThrowingPut]] method of *base*, passing GetReferencedName(V) for the property name, W for the value, and IsStrictReference(V) for the *Throw* flag. <u>a.</u>
  - Else base must be a reference whose base is an environment record. So,
    - Call the SetMutableBinding(N, V, S) concrete method of *base*, passing GetReferencedName(V) for N, W for V, and IsStrictReference(V) for S.
- 6. <u>Return.</u>

#### The List Specification Type 8.8

The List type is used to explain the evaluation of argument lists (see 11.2.4) in new expressions, in function calls, and in other algorithms where a simple list of values is needed. Values of the List type are simply ordered sequences of values. These sequences may be of any length.

#### 8.9 The Completion Specification Type

The Completion type is used to explain the behaviour of statements (break, continue, return and throw) that perform nonlocal transfers of control. Values of the Completion type are triples of the form

12 January 2009

### Deleted: 1

8.6.2.1 [[Get]] (P)¶ When the [[Get]] method of O is called with
property name <i>P</i> , the following steps are taken:¶ If <i>O</i> doesn't have a property with name <i>P</i> , go to
step 4.
Get the value of the property.¶ Return Result(2).¶
If the [[Prototype]] of O is null, return undefined.¶
Call the [[Get]] method of [[Prototype]] with
property name P.¶ Return Result(5).¶
<b>8.6.2.2</b> [[Put]] $(\mathbf{P}, \mathbf{V})$ ¶ When the [[Put]] method of $O$ is called with
property P and value V, the following steps are taken:
<#>Call the [[CanPut]] method of <i>O</i> with name <i>P</i> .¶
<#>If Result(1) is false, return.¶
<#>If O doesn't have a property with name P, go to step 6.¶
<#>Set the value of the property to V. The attributes of the property are not changed.¶
<#>Return.¶ <#>Create a property with name P, set its value
to V and give it empty attributes.¶ <#>Return.¶
Note, however, that if O is an Array object, it has a more elaborate [[Put]] method (15.4.5.1).¶
8.6.2.3 [[CanPut]] (P)¶
The [[CanPut]] method is used only by the [[Put]] method.¶
When the [[CanPut]] method of O is called with property P, the following steps are taken:
If O doesn't have a property with name P, go to
step 4.¶
<b>Deleted:</b> The internal Reference type is not a language data type. It is defined by this specification purely for expository purposes A
<i>language data type.</i> It is defined by this specification purely for expository purposes. A
<i>language data type</i> . It is defined by this specification purely for expository purposes
<i>language data type</i> . It is defined by this specification purely for expository purposes. A <b>Deleted:</b> Another use of the Reference type is to explain the determination of the <b>this</b> value for
language data type. It is defined by this         specification purely for expository purposes. A         Deleted: Another use of the Reference type is         to explain the determination of the this value for         a function call.¶
language data type. It is defined by this         specification purely for expository purposes. A         Deleted: Another use of the Reference type is to explain the determination of the this value for a function call.¶         Deleted: object
language data type. It is defined by this         specification purely for expository purposes. A         Deleted: Another use of the Reference type is         to explain the determination of the this value for         a function call.¶         Deleted: object         Deleted: GetPropertyName
language data type. It is defined by this         specification purely for expository purposes. A         Deleted: Another use of the Reference type is to explain the determination of the this value for a function call.¶         Deleted: object         Deleted: GetPropertyName         Deleted: property
language data type. It is defined by this         specification purely for expository purposes. A         Deleted: Another use of the Reference type is to explain the determination of the this value for a function call.¶         Deleted: object         Deleted: GetPropertyName         Deleted: property         Deleted: Call
language data type. It is defined by this         specification purely for expository purposes. A         Deleted: Another use of the Reference type is         to explain the determination of the this value for         a function call.¶         Deleted: object         Deleted: GetPropertyName         Deleted: Call         Deleted: Result(2) is null         Deleted: Result(2)
language data type. It is defined by this         specification purely for expository purposes. A         Deleted: Another use of the Reference type is         to explain the determination of the this value for         a function call.¶         Deleted: object         Deleted: GetPropertyName         Deleted: Call         Deleted: Result(2) is null         Deleted: Result(2)         Deleted: Result(2)
language data type. It is defined by this         specification purely for expository purposes. A         Deleted: Another use of the Reference type is to explain the determination of the this value for a function call.¶         Deleted: object         Deleted: GetPropertyName         Deleted: Call         Deleted: Result(2) is null         Deleted: Call         Deleted: Result(2)         Deleted: GetPropertyName         Deleted: property name
language data type. It is defined by this         specification purely for expository purposes. A         Deleted: Another use of the Reference type is         to explain the determination of the this value for         a function call.¶         Deleted: object         Deleted: GetPropertyName         Deleted: Call         Deleted: Result(2) is null         Deleted: Result(2)         Deleted: Result(2)
language data type. It is defined by this         specification purely for expository purposes. A         Deleted: Another use of the Reference type is         to explain the determination of the this value for         a function call.¶         Deleted: object         Deleted: GetPropertyName         Deleted: Call         Deleted: Result(2) is null         Deleted: GetPropertyName         Deleted: Call         Deleted: Result(2)         Deleted: GetPropertyName         Deleted: Result(2)         Deleted: Result(2)         Deleted: Result(2)         Deleted: Result(2)         Deleted: Result(2)         Deleted: Result(2)         Deleted: Property name         Deleted: Return Result(4).         Deleted: <#>If Type(I) is not Reference, throw a ReferenceError exception.¶
language data type. It is defined by this         specification purely for expository purposes. A         Deleted: Another use of the Reference type is         to explain the determination of the this value for a function call. ¶         Deleted: object         Deleted: GetPropertyName         Deleted: Call         Deleted: Result(2) is null         Deleted: GetPropertyName         Deleted: Call         Deleted: Result(2)         Deleted: GetPropertyName         Deleted: Call         Deleted: Result(2)         Deleted: Result(2)         Deleted: Result(2)         Deleted: Result(2)         Deleted: Result(2)         Deleted: Result(2).         Deleted: Return Result(4).         Deleted: <#>If Type(V) is not Reference, throw a ReferenceError exception.¶ <#>Call GetBase(V).¶
language data type. It is defined by this         specification purely for expository purposes. A         Deleted: Another use of the Reference type is to explain the determination of the this value for a function call.¶         Deleted: object         Deleted: GetPropertyName         Deleted: Call         Deleted: Result(2) is null         Deleted: Call         Deleted: GetPropertyName         Deleted: Result(2)         Deleted: Result(2)         Deleted: Result(2)         Deleted: Result(2)         Deleted: Return Result(4).         Deleted: <#>If Type(I/) is not Reference, throw a ReferenceError exception.¶
language data type. It is defined by this         specification purely for expository purposes. A         Deleted: Another use of the Reference type is to explain the determination of the this value for a function call.¶         Deleted: object         Deleted: GetPropertyName         Deleted: Call         Deleted: Result(2) is null         Deleted: Call         Deleted: GetPropertyName         Deleted: Result(2)         Deleted: Result(2)         Deleted: Result(2)         Deleted: Result(2)         Deleted: Return Result(4).         Deleted: <#>If Type(I') is not Reference, throw a ReferenceError exception.¶         (#>Call GetBase(I').¶         (#>Call GetBase(I').¶         Call GetBase(I').¶
language data type. It is defined by this         specification purely for expository purposes. A         Deleted: Another use of the Reference type is to explain the determination of the this value for a function call.¶         Deleted: object         Deleted: detPropertyName         Deleted: GetPropertyName         Deleted: Call         Deleted: Result(2) is null         Deleted: GetPropertyName         Deleted: Call         Deleted: GetPropertyName         Deleted: Call         Deleted: GetPropertyName         Deleted: Result(2)         Deleted: Return Result(4).         Deleted:          Deleted:          #>Call GetBase(V).¶            Deleted: The internal List type is not a language data type. It is defined by this specification purely for expository purposes. A         Deleted: and
language data type. It is defined by this         specification purely for expository purposes. A         Deleted: Another use of the Reference type is to explain the determination of the this value for a function call.¶         Deleted: object         Deleted: GetPropertyName         Deleted: Call         Deleted: Result(2) is null         Deleted: Call         Deleted: GetPropertyName         Deleted: Result(2)         Deleted: Result(2)         Deleted: Result(2)         Deleted: Result(2)         Deleted: Return Result(4).         Deleted: <#>If Type(I') is not Reference, throw a ReferenceError exception.¶         (#>Call GetBase(I').¶         (#>Call GetBase(I').¶         Call GetBase(I').¶

- 31 -

(type, value, target), where type is one of **normal**, **break**, **continue**, **return**, or **throw**, value is any ECMAScript <u>language</u> value or **empty**, and target is any ECMAScript identifier or **empty**.

The term "abrupt completion" refers to any completion with a type other than normal.

#### 8.10 The Property Descriptor and Property Identifier Specification Types

The Property Descriptor type is used to explain the manipulation and reification of named property attributes. Values of the Property Descriptor type are records composed of named fields where each field's name is an attribute name and its value is a corresponding attribute value. In addition, any field may be present or absent.

Property Descriptor values may be further classified as data property descriptors and accessor property descriptors based upon the existence or use of certain fields. A data property descriptor is one that includes any fields named either [[Value]], or [[Writable]]. An accessor property descriptor is one that includes any fields named either [[Get]], or [[Set]]. Any property descriptor may have fields named [[Enumerable]], and [[Configurable]]. A Property Descriptor value may not be both a data property descriptor and an accessor property descriptor is a Property Descriptor value that is neither a data property descriptor nor an accessor property descriptor.

For notational convenience within this specification, an object literal-like syntax can be used to define a property descriptor value. For example, Property Descriptor {value: 42, writable: false, configurable: true} defines a data property descriptor. The order of listing fields names is not significant. Any fields that are not explicitly listed are considered to be absent.

In specification text and algorithms, dot notation may be used to refer to a specific field of a Property Descriptor. For example, if D is a property descriptor then D.[[Value]] is short hand for "the field of D named *value*".

The Property Identifier type is used to associate a property name with a Property Descriptor. Values of the Property Identifier type are pairs of the form (name, descriptor), where name is a string and descriptor is a Property Descriptor value.

The following abstract operations are used in this specification to operate upon Property Descriptor values :

### 8.10.1 IsAccessorDescriptor ( Desc )

When the abstract operation IsAccessorDescriptor is called with property descriptor *Desc* the following steps are taken:

## 1. If *Desc* is **undefined**, then return **false**.

2. If both Desc.[[Get]] and Desc.[[Set]] are absent, then return false.

## 3. Return true.

### 8.10.2 IsDataDescriptor ( Desc )

When the abstract operation IsDataDescriptor is called with property descriptor *Desc* the following steps are taken:

- 1. If Desc is undefined, then return false.
- 2. If both Desc.[[Value]] and Desc.[[Writable]] are absent, then return false.

# <u>3. Return true.</u>

8.10.3 IsGenericDescriptor ( Desc )

When the abstract operation IsGenericDescriptor is called with property descriptor *Desc* the following steps are taken:

. If *Desc* is **undefined**, then return **false**.

2. If IsAccessorDescriptor(*Desc*) and IsDataDescriptor(*Desc*) are both **false**, then return **true**.

3. Return false.

## 8.10.4 FromPropertyDescriptor ( Desc )

When the abstract operation FromPropertyDescriptor is called with property descriptor *Desc* the following steps are taken:, the following steps are taken:

The following algorithm assumes that *Desc* is a fully populated Property Descriptor, such as that returned from [[GetOwnProperty]].

#### If Desc is undefined, then return undefined.

#### Let obj be the result of creating a new object as if by the expression new Object() where Object is the standard built-in constructor with that name.

- If IsDataDescriptor(Desc) is true, then
  - a. Call the [[Put]] method of obj with arguments "value" and Desc.[[Value]].
  - b. Call the [[Put]] method of obj with arguments "writable" and Desc.[[Writable]].
- Else, IsAccessorDescriptor(Desc) must be true, so
  - a. Call the [[Put]] method of obj with arguments "get" and Desc.[[Get]].

  - b. Call the [[Put]] method of *obj* with arguments "set" and Desc. [[Set]].
     Call the [[Put]] method of *obj* with arguments "enumerable" and *Desc.* [[Enumerable]].
- Call the [[Put]] method of obj with arguments "configurable" and Desc. [[Configurable]]. 7. Return obj.

#### 8.10.5 ToPropertyDescriptor (Obj)

When the abstract operation ToPropertyDescriptor is called with object Desc, the following steps are taken:

- If Type(Obj) is not Object throw a TypeError exception.
- 2. Let desc be the result of creating a new Property Descriptor that initially has no fields.
- If the result of calling the [[HasProperty]] method of Obj with argument "enumerable" is true, then Let enum be the result of calling the [[Get]] method of Obj with "enumerable".
- b. Set the [[Enumerable]] field of *desc* to ToBoolean(*enum*). If the result of calling the [[HasProperty]] method of *Obj* with argument "configurable" is **true**, then a. Let conf be the result of calling the [[Get]] method of Obj with argument "configurable". b. Set the [[Configurable]] field of *desc* to ToBoolean(*conf*).
- If the result of calling the [[HasProperty]] method of Obj with argument "value" is true, then Let value be the result of calling the [[Get]] method of Obj with argument "value". b. Set the [[Value]] field of desc to value.
- If the result of calling the [[HasProperty]] method of Obj with argument "writable" is true, then Let writable be the result of calling the [[Get]] method of Obj with argument "writable".
- b. Set the [[Writable]] field of *desc* to ToBoolean(*writable*). If the result of calling the [[HasProperty]] method of *Obj* with argument "get" is **true**, then
- Let getter be the result of calling the [[Get]] method of Obj with argument "get"
  - If IsCallable(getter) is false and getter is not undefined, then throw a TypeError exception. c. Set the [[Get]] field of *desc* to *getter*. If the result of calling the [[HasProperty]] method of *Obj* with argument "set" is **true**, then
- Let setter be the result of calling the [[Get]] method of Obj with argument "set".
  - If IsCallable(setter) is false and setter is not undefined, then throw a TypeError exception. Set the [[Set]] field of desc to setter.
- If either desc.[[Get]] or desc.[[Set]] are present, then a. If either desc.[[Value]] or desc.[[Writable]] are present, then throw a **TypeError** exception. 10. Return desc.

#### 8.11 The Lexical Environment and Environment Record Specification Types

The Lexical Environment and Environment Record types are used to explain the behaviour of name resolution in nested functions and blocks. These types and the operations upon them are are defined in section 10.

#### **Algorithms for Object Internal Methods** 8.12

In the following algorithm descriptions, assume O is a native ECMAScript object, P is a string, Desc is a Property Description record, and Throw is a Boolean flag.

#### 8.12.1 [[GetOwnProperty]] (P)

When the [[GetOwnProperty]] internal method of O is called with property name P, the following steps are taken:

- If O doesn't have an own property with name P, return undefined.
- Let *D* be a newly created Property Descriptor (Section 8.10) with no fields.
- . Let X be O's own property named P.
- If X is a data property, then

12 January 2009

#### - 33 -

a. Set *D*.[[Value]] to the value of *X*'s [[Value]] attribute.

- 34 -

- b. Set D.[[Writable]] to the value of X's [[Writable]] attribute
- Else X is an accessor property, so
  - a. Set D.[[Get]] to the value of X's [[Get]] attribute.
  - Set D.[[Set]] to the value of X's [[Set]] attribute. h
  - Set D.[[Enumerable]] to the value of X's [[Enumerable]] attribute.
- Set D.[[Configurable]] to the value of X's [[Configurable]] attribute.
- Return D.

Note, however, that if O is a String object it has a more elaborate [[GetOwnProperty]] method (15.5.5.2).

#### <u>8.12</u>.2 [[GetProperty]] (P)

When the [[GetProperty]] internal method of O is called with property name P, the following steps are taken:

- Let prop be the result of calling the [[GetOwnProperty]] internal method of O with property name P. If prop is not undefined, return Result(1).
- If the [[Prototype]] internal property of O is null, return undefined. Call the [[GetProperty]] internal method of [[Prototype]] with property name P. 4.
- Return Result(4). 5

#### 8.12.3 [[Get]] (P)

When the [[Get]] internal method of O is called with property name P, the following steps are taken:

- Let desc be te result of calling the [[GetProperty]] internal method of O with property name P.
- If desc is undefined, return undefined.
- If IsDataDescriptor(desc) is true, return desc.[[Value]].
- Otherwise, IsAccessorDescriptor(desc) must be true so, let getter be desc.[[Get]].
- If getter is undefined, return undefined.
- Return the result calling the [[Call]] internal method of getter providing O as the this value and 6. providing no arguments.

#### 8.12.4 [[CanPut]] (P)

3.

When the [[CanPut]] internal method of O is called with property name P, the following steps are taken:

- Let desc be the result of calling the [[GetOwnProperty]] internal method of O with argument P.

  - If <u>desc</u> is not **undefined**, then a. If IsAccessorDescriptor(<u>desc</u>) is **true**, then i. If <u>desc</u>.[[Set]] is undefined, then return **false**.
    - ii. Else return true.
  - b. Else, desc must be a DataDescriptor so return the value of desc.[[Writable]].
  - Let proto be the internal [[Prototype]] internal property of O.
- If proto is null, then return the value of the [[Extensible]] internal property of O.
- Let *inherited* be the result of calling the [[GetProperty]] internal method of *proto* with property name

*If inherited* is **undefined**, return the value of the [[Extensible]] internal property of *O*. If IsAccessorDescriptor(*inherited*) is **true**, then

- a. If inherited.[[Set]] is undefined, then return false.
- b. Else return true.
- 8. Else, inherited must be a DataDescriptor
  - a. If the [[Extensible]] internal property of O is false, return false.
  - Else return the value of *inherited*.[[Writable]]. b.

## NOTE

Host objects may define additional constraints upon [[Put]] operations. If possible, host objects should not allow [[Put]] operations in situations where this definition of [[CanPut]] returns false.

#### <u>8.12</u>.5 [[ThrowingPut]] ( P, V, Throw )

When the [[ThrowingPut]] internal method of O is called with property P, value V, and boolean flag Throw the following steps are taken:

If the result of calling the [[CanPut]] internal method of O with argument P is false, then

- a. If *Throw* is **true**, then throw a **TypeError** exception.
- b. Else return.
- 2. Let ownDesc be the result of calling the [[GetOwnProperty]] method of O with argument P.

- 35 -

- 3. If IsDataDescriptor(ownDesc) is true, then
  - a. Set the [[Value]] attribute of property P of O to V.
    - b. Return.
- 4. Let *desc* be the result of calling the [[GetProperty]] method of O with argument P. This may be
- either an own or inherited accessor property descriptor or an inherited data property descriptor. 5. If IsAccessorDescriptor(*desc*) is **true**, then
- a. Let setter be desc.[[Set]] which cannot be undefined.
  - b. Call the [[Call]] method of *setter* providing *O* as the this value and providing *V* as the sole argument.

6. Else, create a named data property named P on object O whose attributes are:

- <u>a. [[Value]]: V,</u>
  - b. [[Writable]]: true,
  - c. [[Enumerable]]: true,
  - d. [[Configurable]]: true.
- 7. Return.

Note, however, that if O is an Array object, it has a more elaborate [[ThrowingPut]] method (15.4.5.1).

### 8.12.6 [[Put]] (P, V)

[[Put]] is primarily used in the specification of built-in methods. Algorithms that require explicit control over the handling of invalid property stores should call [[ThrowingPut]] directly.

When the [[Put]] internal method of O is called with property P and value V, the following steps are taken:

1. Call the [[ThrowingPut]] internal method of O with arguments P, V, and false.

2. Return.

### 8.12.7 [[HasProperty]] (P)

When the [[HasProperty]] internal method of O is called with property name P, the following steps are <u>taken</u>:

Let *desc* be the result of calling the [[GetProperty]] internal method of O with property name P. If *desc* is **undefined**, then return **false**. Else return **true**.

## 8.12.8 [[Delete]] (P, Throw)

When the [[Delete]] internal method of *O* is called with property name *P* and the boolean flag *Throw*, the following steps are taken:

1. Let desc be the result of calling the [[GetOwnProperty]] internal method of O with property name P.

- 2. If desc is undefined, then return true.
  - If desc.[[Configurable]] is true, then a. Remove the own property with name P from O.
  - b. Return true.

### Else if Throw, then throw a TypeError exception.

5. Return false.

#### 8.12.9 [[DefaultValue]] (hint)

When the [[DefaultValue]] internal method of *O* is called with hint String, the following steps are taken:

- 1. Let toString be the result of calling the [[Get]] internal method of object O with argument "toString".
- 2. If toString is an object then,
- 3. Let *str* be the result of calling the [[Call]] internal method of *toString*, with *O* as the this value and an empty argument list.
- 4. If str is a primitive value, return str.
- 5. Let valueOf be the result of calling the [[Get]] internal method of object O with argument "valueOf".
- 6. If valueOf is an object then,

- 36 -
- Let val be the result of calling the [[Call]] internal method of valueOf, with O as the this value and an empty argument list.
- If val is a primitive value, return val.
- Throw a TypeError exception.

When the [[DefaultValue]] method of *O* is called with hint Number, the following steps are taken:

- Let valueOf be the result of calling the [[Get]] internal method of object O with argument "valueOf". If valueOf is an object then,
  - Let val be the result of calling the [[Call]] internal method of valueOf, with O as the this <u>a</u>. value and an empty argument list.
  - If val is a primitive value, return val. b.
- Let toString be the result of calling the [[Get]] internal method of object O with argument "toString". 4. If toString is an object then,
  - a. Let str be the result of calling the [[Call]] internal method of toString, with O as the this
    - value and an empty argument list. If str is a primitive value, return str.
    - b.

Throw a TypeError exception.

When the [[DefaultValue]] internal method of O is called with no hint, then it behaves as if the hint were Number, unless O is a Date object (see 15.9), in which case it behaves as if the hint were String.

The above specification of [[DefaultValue]] for native objects can return only primitive values. If a host object implements its own [[DefaultValue]] method, it must ensure that its [[DefaultValue]] method can return only primitive values.

#### 8.12.10 [[DefineOwnProperty]] (P, Desc, Throw)

In the following algorithm, the term "Reject" means "If Throw is true, then throw a TypeError exception, otherwise return."

When the [[DefineOwnProperty]] internal method of O is called with property name P, property descriptor Desc, and boolean flag Throw, the following steps are taken:

- Let current be the result of calling the [[GetOwnProperty]] internal method of O with property name P
- Let extensible be the value of the [[Extensible]] internal property of O. If current is undefined and extensible is false, then Reject.

If current is undefined and extensible is true, then

- If IsGenericDescriptor(Desc) or IsDataDescriptor(Desc) is true, then
  - Create an own data property named *P* of object *O* whose [[Value]], [[Writable]], [[Enumerable]] and [[Configurable]] attribute values are described by *Desc*. If
  - the value of an attribute field of *Desc* is absent, the attribute of the newly created property is set to its default value.
- Else, Desc must be an accessor Property Descriptor so,
  - Create an own accessor property named P of object O whose [[Get]], [[Set]],
    - [[Enumerable]] and [[Configurable]] attribute values are described by Desc. If the value of an attribute field of Desc is absent, the attribute of the newly created property is set to its default value.

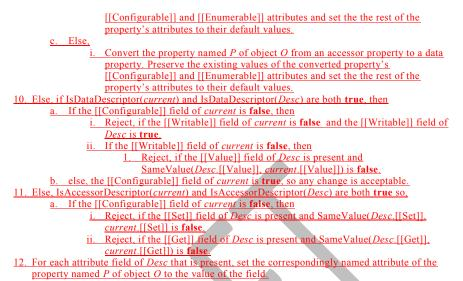
c. Return.

#### Return, if every field in Desc is absent.

Return, if every field in Desc also occurs in current and the value of every field in Desc is the same value as the corresponding field in current.

- If the [[Configurable]] field of current is false then
  - a. Reject, if the [[Configurable]] field of Desc is true.
  - b. Reject, if the [[Enumerable]] field of *current* and *Desc* are the Boolean negation of each other.
- If IsGenericDescriptor(Desc) is true, then no further validation is required.
- Else, if IsDataDescriptor(current) and IsDataDescriptor(Desc) have different results, then
- Reject, if the [[Configurable]] field of current is false.
  - b. If IsDataDescriptor(*current*) is **true**, then

i. Convert the property named P of object O from a data property to an accessor property. Preserve the existing values of the converted property's



- 37 -

13. Return.

## 9 Type Conversion<u>and Testing</u>

The ECMAScript runtime system performs automatic type conversion as needed. To clarify the semantics of certain constructs it is useful to define a set of conversion <u>abstract operations</u>. These <u>abstract operations are</u> not a part of the language; they are defined here to aid the specification of the semantics of the language. The conversion <u>abstract operations</u> are polymorphic; that is, they can accept a value of any <u>ECMAScript language</u> type, but not of <u>specification types</u>.

#### 9.1 ToPrimitive

The <u>abstract operation</u> ToPrimitive takes a Value argument and an optional argument <u>PreferredType</u>. The <u>abstract operation</u> ToPrimitive converts its value argument to a non-Object type. If an object is capable of converting to more than one primitive type, it may use the optional hint <u>PreferredType</u> to favour that type. Conversion occurs according to the following table:

Input Type	Result
Undefined	The result equals the input argument (no conversion).
Null	The result equals the input argument (no conversion).
Boolean	The result equals the input argument (no conversion).
Number	The result equals the input argument (no conversion).
String	The result equals the input argument (no conversion).
Object	Return a default value for the Object. The default value of an object is retrieved by calling the internal [[DefaultValue]] method of the object, passing the optional hint <i>PreferredType</i> . The behaviour of the [[DefaultValue]] method is defined by this specification for all native ECMAScript objects (8.6.2.6).

### 9.2 ToBoolean

The <u>abstract operation</u> ToBoolean converts its argument to a value of type Boolean according to the following table:

Deleted: operator

Deleted: operators
Deleted: operators
Deleted: operators
Deleted: standard
<b>Deleted:</b> type Reference, List, or Completion (the internal types)
Deleted: operator
Deleted: operator

- 38	3 -
------	-----

Input Type	Result
Undefined	false
Null	false
Boolean	The result equals the input argument (no conversion).
Number	The result is <b>false</b> if the argument is +0, -0, or <b>NaN</b> ; otherwise the result is <b>true</b> .
String	The result is <b>false</b> if the argument is the empty string (its length is zero); otherwise the result is <b>true</b> .
Object	true

#### 9.3 ToNumber

ĺ

The <u>abstract operation</u> ToNumber converts its argument to a value of type Number according to the following table:

Input Type	Result
Undefined	NaN
Null	+0
Boolean	The result is <b>1</b> if the argument is <b>true</b> . The result is <b>+0</b> if the argument is <b>false</b> .
Number	The result equals the input argument (no conversion).
String	See grammar and note below.
Object	<ul> <li>Apply the following steps:</li> <li>1. Call ToPrimitive(input argument, hint Number).</li> <li>2. Call ToNumber(Result(1)).</li> <li>3. Return Result(2).</li> </ul>

#### 9.3.1 ToNumber Applied to the String Type

ToNumber applied to strings applies the following grammar to the input string. If the grammar cannot interpret the string as an expansion of *StringNumericLiteral*, then the result of ToNumber is **NaN**.

## StringNumericLiteral :::

StrWhiteSpace<sub>opt</sub> StrWhiteSpace<sub>opt</sub> StrNumericLiteral StrWhiteSpace<sub>opt</sub>

StrWhiteSpace :::: StrWhiteSpaceChar StrWhiteSpace<sub>opt</sub>

StrWhiteSpaceChar :::

WhiteSpace LineTerminator

StrNumericLiteral ::: StrDecimalLiteral HexIntegerLiteral

### StrDecimalLiteral :::

- *StrUnsignedDecimalLiteral*
- + StrUnsignedDecimalLiteral
   StrUnsignedDecimalLiteral

Deleted: <tab></tab>	
< <i>SP</i> >	
<nbsp></nbsp>	
< <i>FF</i> >	
< <i>VT</i> >	
$\langle CR \rangle$	
< <i>LF</i> >	
< <i>LS</i> >	
< <i>PS</i> >	
Deleted: <usp></usp>	

12 January 2009

Deleted: operator



A StringNumericLiteral may be preceded and/or followed by white space and/or line terminators.

EF

- A StringNumericLiteral that is decimal may have any number of leading 0 digits.
- A StringNumericLiteral that is decimal may be preceded by + or - to indicate its sign.
- A StringNumericLiteral that is empty or contains only white space is converted to +0. •

The conversion of a string to a number value is similar overall to the determination of the number value for a numeric literal (see 7.8.3), but some of the details are different, so the process for converting a string numeric literal to a value of Number type is given here in full. This value is determined in two steps: first, a mathematical value (MV) is derived from the string numeric literal; second, this mathematical value is rounded as described below.

- The MV of StringNumericLiteral ::: [empty] is 0.
- The MV of StringNumericLiteral ::: StrWhiteSpace is 0.
- The MV of StringNumericLiteral ::: StrWhiteSpace opt StrNumericLiteral StrWhiteSpace opt is the MV of StrNumericLiteral, no matter whether white space is present or not.
- The MV of StrNumericLiteral ::: StrDecimalLiteral is the MV of StrDecimalLiteral.
- The MV of StrNumericLiteral ::: HexIntegerLiteral is the MV of HexIntegerLiteral.
- The MV of StrDecimalLiteral ::: StrUnsignedDecimalLiteral is the MV of StrUnsignedDecimalLiteral.
- The MV of StrDecimalLiteral::: + StrUnsignedDecimalLiteralMV is the of StrUnsignedDecimalLiteral.
- The MV of StrDecimalLiteral::: StrUnsignedDecimalLiteral is the negative of the MV of StrUnsignedDecimalLiteral. (Note that if the MV of StrUnsignedDecimalLiteral is 0, the negative of

12 January 2009

- 39 -

this MV is also 0. The rounding rule described below handles the conversion of this sign less mathematical zero to a floating-point +0 or -0 as appropriate.) The MV of *StrUnsignedDecimalLiteral*::: Infinity is  $10^{10000}$  (a value so large that it will round to

- The MV of *StrUnsignedDecimalLiteral*::: **Infinity** is  $10^{10000}$  (a value so large that it will round to  $+\infty$ ).
- The MV of *StrUnsignedDecimalLiteral*::: *DecimalDigits*. is the MV of *DecimalDigits*.
- The MV of *StrUnsignedDecimalLiteral*::: *DecimalDigits*. *DecimalDigits* is the MV of the first *DecimalDigits* plus (the MV of the second *DecimalDigits* times  $10^{-n}$ ), where *n* is the number of characters in the second *DecimalDigits*.
- The MV of *StrUnsignedDecimalLiteral*::: *DecimalDigits*. *ExponentPart* is the MV of *DecimalDigits* times 10<sup>e</sup>, where *e* is the MV of *ExponentPart*.
- The MV of *StrUnsignedDecimalLiteral*::: *DecimalDigits*. *DecimalDigits* ExponentPart is (the MV of the first *DecimalDigits* plus (the MV of the second *DecimalDigits* times  $10^{-n}$ )) times  $10^{e}$ , where *n* is the number of characters in the second *DecimalDigits* and *e* is the MV of *ExponentPart*.
- The MV of *StrUnsignedDecimalLiteral*:::. *DecimalDigits* is the MV of *DecimalDigits* times  $10^{-n}$ , where *n* is the number of characters in *DecimalDigits*.

The MV of *StrUnsignedDecimalLiteral*... *DecimalDigits ExponentPart* is the MV of *DecimalDigits* times  $10^{e^{-n}}$ , where *n* is the number of characters in *DecimalDigits* and *e* is the MV of *ExponentPart*.

The MV of *StrUnsignedDecimalLiteral*::: *DecimalDigits* is the MV of *DecimalDigits*.

The MV of *StrUnsignedDecimalLiteral*::: *DecimalDigits ExponentPart* is the MV of *DecimalDigits* times 10<sup>e</sup>, where *e* is the MV of *ExponentPart*.

- The MV of *DecimalDigits* ::: *DecimalDigit* is the MV of *DecimalDigit*.
- The MV of *DecimalDigits* ::: DecimalDigits DecimalDigit is (the MV of DecimalDigits times 10) plus the MV of DecimalDigit.

The MV of ExponentPart ::: ExponentIndicator SignedInteger is the MV of SignedInteger.

The MV of SignedInteger ::: DecimalDigits is the MV of DecimalDigits.

The MV of SignedInteger ::: + DecimalDigits is the MV of DecimalDigits.

The MV of SignedInteger ::: - DecimalDigits is the negative of the MV of DecimalDigits.

The MV of *DecimalDigit* **::: 0** or of *HexDigit* **::: 0** is 0.

The MV of DecimalDigit ::: 1 or of HexDigit ::: 1 is 1.

The MV of *DecimalDigit* ::: 2 or of *HexDigit* ::: 2 is 2.

The MV of *DecimalDigit* **::: 3** or of *HexDigit* **::: 3** is 3.

The MV of DecimalDigit ::: 4 or of HexDigit ::: 4 is 4.

- The MV of *DecimalDigit* ::: 5 or of *HexDigit* ::: 5 is 5.
- The MV of *DecimalDigit* ::: 6 or of *HexDigit* ::: 6 is 6.

The MV of *DecimalDigit* **::: 7** or of *HexDigit* **::: 7** is 7.

- The MV of *DecimalDigit* ::: 8 or of *HexDigit* ::: 8 is 8.
- The MV of *DecimalDigit* ::: 9 or of *HexDigit* ::: 9 is 9.
- The MV of *HexDigit* **::: a** or of *HexDigit* **::: A** is 10.
- The MV of *HexDigit* :::: **b** or of *HexDigit* ::: **B** is 11.
- The MV of *HexDigit* :::: c or of *HexDigit* :::: c is 12.
- The MV of *HexDigit* :::: **d** or of *HexDigit* :::: **D** is 13.
- The MV of *HexDigit* **::: e** or of *HexDigit* **::: E** is 14.
- The MV of *HexDigit* ::: **f** or of *HexDigit* ::: **f** is 15.
- The MV of *HexIntegerLiteral* **::: 0x** *HexDigit* is the MV of *HexDigit*.
- The MV of HexIntegerLiteral ::: 0x HexDigit is the MV of HexDigit.
- The MV of *HexIntegerLiteral* ::: *HexIntegerLiteral HexDigit* is (the MV of *HexIntegerLiteral* times 16) plus the MV of *HexDigit*.

Once the exact MV for a string numeric literal has been determined, it is then rounded to a value of the Number type. If the MV is 0, then the rounded value is +0 unless the first non white space character in the string numeric literal is '-', in which case the rounded value is -0. Otherwise, the rounded value must be the number value for the MV (in the sense defined in 8.5), unless the literal includes a *StrUnsignedDecimalLiteral* and the literal has more than 20 significant digits, in which case the number value must be either the number value for the MV of a literal produced by replacing each significant digit

12 January 2009

- 40 -

after the 20th with a 0 digit or the number value for the MV of a literal produced by replacing each significant digit after the 20th with a 0 digit and then incrementing the literal at the 20th digit position. A digit is significant if it is not part of an ExponentPart and

#### it is not 0; or

there is a nonzero digit to its left and there is a nonzero digit, not in the ExponentPart, to its right.

#### 9.4 ToInteger

The abstract operation ToInteger converts its argument to an integral numeric value. This abstract operation functions as follows:

- Call ToNumber on the input argument. 1
- 2. If Result(1) is NaN, return +0.
- 3. If Result(1) is +0, -0,  $+\infty$ , or  $-\infty$ , return Result(1).
- Compute sign(Result(1)) \* floor(abs(Result(1))). 4.
- 5. Return Result(4).

#### 9.5 ToInt32: (Signed 32 Bit Integer)

The <u>abstract operation</u> ToInt32 converts its argument to one of  $2^{32}$  integer values in the range  $-2^{31}$  through 2<sup>31</sup>-1, inclusive. This <u>abstract operation</u> functions as follows:

- 1. Call ToNumber on the input argument.
- 2. If Result(1) is NaN, +0, -0,  $+\infty$ , or  $-\infty$ , return +0.
- 3. Compute sign(Result(1)) \* floor(abs(Result(1))).
- Compute Result(3) modulo  $2^{32}$ ; that is, a finite integer value k of Number type with positive sign and 4. less than 2<sup>32</sup> in magnitude such the mathematical difference of Result(3) and k is mathematically an integer multiple of 2<sup>3</sup>
- 5. If Result(4) is greater than or equal to  $2^{31}$ , return Result(4)– $2^{32}$ , otherwise return Result(4).

#### NOTE

Given the above definition of ToInt32:

The ToInt32 abstract operation is idempotent: if applied to a result that it produced, the second application leaves that value unchanged.

ToInt32(ToUint32(x)) is equal to ToInt32(x) for all values of x. (It is to preserve this latter property that  $+\infty$  and  $-\infty$ are mapped to +0.)

ToInt32 maps -0 to +0.

#### 9.6 ToUint32: (Unsigned 32 Bit Integer)

The abstract operation ToUint32 converts its argument to one of 2<sup>32</sup> integer values in the range 0 through 2<sup>32</sup>-1, inclusive. This <u>abstraction</u> operator functions as follows:

- 1. Call ToNumber on the input argument.
- 2. If Result(1) is NaN,  $+0, -0, +\infty$ , or  $-\infty$ , return +0.
- 3.
- Compute sign(Result(1)) \* floor(abs(Result(1))). Compute Result(3) modulo  $2^{32}$ ; that is, a finite integer value k of Number type with positive sign and less than  $2^{32}$  in magnitude such the mathematical difference of Result(3) and k is mathematically an integer multiple of  $2^{32}$
- 5. Return Result(4).

NOTE

Given the above definition of ToUInt32:

Step 5 is the only difference between ToUint32 and ToInt32.

The ToUint32 <u>abstract</u> operation is idempotent: if applied to a result that it produced, the second application leaves that value unchanged.

ToUint32(ToInt32(x)) is equal to ToUint32(x) for all values of x. (It is to preserve this latter property that  $+\infty$  and  $-\infty$ are mapped to +0.)

12 January 2009

Deleted: operator Deleted: operator

Deleted: operator Deleted: operator

Deleted: operator

#### ToUint32 maps -0 to +0.

#### 9.7 ToUint16: (Unsigned 16 Bit Integer)

The <u>abstract operation</u> ToUint16 converts its argument to one of  $2^{16}$  integer values in the range 0 through  $2^{16}-1$ , inclusive. This <u>abstract operation</u> functions as follows:

- 1. Call ToNumber on the input argument.
- 2. If Result(1) is NaN, +0, -0,  $+\infty$ , or  $-\infty$ , return +0.
- Compute sign(Result(1)) \* floor(abs(Result(1))).
- 4. Compute Result(3) modulo  $2^{16}$ ; that is, a finite integer value k of Number type with positive sign and less than  $2^{16}$  in magnitude such the mathematical difference of Result(3) and k is mathematically an integer multiple of  $2^{16}$ .
- 5. Return Result(4).

#### NOTE

Given the above definition of ToUint16:

The substitution of  $2^{16}$  for  $2^{32}$  in step 4 is the only difference between ToUint32 and ToUint16.

ToUint16 maps -0 to +0.

### 9.8 ToString

I

The <u>abstract operation</u> ToString converts its argument to a value of type String according to the following table:

Deleted: operator

Input Type	Result
Undefined	"undefined"
Null	"null"
Boolean	If the argument is <b>true</b> , then the result is "true".
	If the argument is <b>false</b> , then the result is <b>"false"</b> .
Number	See note below.
String	Return the input argument (no conversion)
Object	Apply the following steps: <u>1</u> _Call ToPrimitive(input argument, hint String). <u>2</u> _Call ToString(Result(1)). <u>3</u> _Return Result(2).

#### 9.8.1 ToString Applied to the Number Type

The <u>abstract operation</u> ToString converts a number <i>m</i> to string format as follows:	 Deleted: operator
1. If m is NaN, return the string "NaN".	· · · · · · · · · · · · · · · · · · ·

- 2. If m is +0 or -0, return the string "0".
- 3. If m is less than zero, return the string concatenation of the string "-" and ToString(-m).
- 4. If *m* is infinity, return the string "Infinity".
- 5. Otherwise, let *n*, *k*, and *s* be integers such that  $k \ge 1$ ,  $10^{k-1} \le s < 10^k$ , the number value for  $s \times 10^{n-k}$  is *m*, and *k* is as small as possible. Note that *k* is the number of digits in the decimal representation of *s*, that *s* is not divisible by 10, and that the least significant digit of *s* is not necessarily uniquely determined by these criteria.
- If k ≤ n ≤ 21, return the string consisting of the k digits of the decimal representation of s (in order, with no leading zeroes), followed by n-k occurrences of the character '0'.
- 7. If  $0 < n \le 21$ , return the string consisting of the most significant *n* digits of the decimal representation of *s*, followed by a decimal point '.', followed by the remaining *k*–*n* digits of the decimal representation of *s*.

12 January 2009

- 42 -

Deleted: operator	
Deleted: operator	

- If -6 < n ≤ 0, return the string consisting of the character '0', followed by a decimal point '.', followed by -n occurrences of the character '0', followed by the k digits of the decimal representation of s.</li>
- 9. Otherwise, if k = 1, return the string consisting of the single digit of *s*, followed by lowercase character 'e', followed by a plus sign '+' or minus sign '-' according to whether *n*-1 is positive or negative, followed by the decimal representation of the integer abs(n-1) (with no leading zeros).
- 10. Return the string consisting of the most significant digit of the decimal representation of s, followed by a decimal point '.', folloarwed by the remaining k-1 digits of the decimal representation of s, followed by the lowercase character 'e', followed by a plus sign '+' or minus sign '-' according to whether n-1 is positive or negative, followed by the decimal representation of the integer abs(n-1) (with no leading zeros).

#### NOTE

The following observations may be useful as guidelines for implementations, but are not part of the normative requirements of this Standard:

If x is any number value other than -0, then ToNumber(ToString(x)) is exactly the same number value as x.

The least significant digit of s is not always uniquely determined by the requirements listed in step 5.

For implementations that provide more accurate conversions than required by the rules above, it is recommended that the following alternative version of step 5 be used as a guideline:

Otherwise, let n, k, and s be integers such that  $k \ge 1$ ,  $10^{k-1} \le s < 10^k$ , the number value for  $s \times 10^{n-k}$  is m, and k is as small as possible. If there are multiple possibilities for s, choose the value of s for which  $s \times 10^{n-k}$  is closest in value to m. If there are two such possible values of s, choose the one that is even. Note that k is the number of digits in the decimal representation of s and that s is not divisible by 10.

Implementors of ECMAScript may find useful the paper and code written by David M. Gay for binary-to-decimal conversion of floating-point numbers:

Gay, David M. Correctly Rounded Binary-Decimal and Decimal-Binary Conversions. Numerical Analysis Manuscript 90-10. AT&T Bell Laboratories (Murray Hill, New Jersey). November 30, 1990. Available as http://cm.bell-labs.com/cm/cs/doc/90/4-10.ps.gz. Associated code available as http://cm.bell-labs.com/netlib/fp/dtoa.c.gz and as

http://cm.bell-labs.com/netlib/fp/g\_fmt.c.gz and may also be found at the various netlib mirror sites.

## 9.9 ToObject

The <u>abstract operation</u> ToObject converts its argument to a value of type Object according to the following table:

Input Type	Result
Undefined	Throw a TypeError exception.
Null	Throw a TypeError exception.
Boolean	Create a new Boolean object whose [[PrimitiveValue]] property is set to the value of the boolean. See 15.6 for a description of Boolean objects.
Number	Create a new Number object whose [[PrimitiveValue]] property is set to the value of the number. See 15.7 for a description of Number objects.
String	Create a new String object whose [[PrimitiveValue]] property is set to the value of the string. See 15.5 for a description of String objects.
Object	The result is the input argument (no conversion).

### 9.10 IsCallable

The abstract operation IsCallable determines if its argument, which must be an ECMAScript language value, is a callable function Object according to the following table:

<u>Input Type</u>	<u>Result</u>
Undefined	Return false.
Null	Return false.

12 January 2009

- 43 -

Deleted: as

Deleted: operator

Deleted: value

Deleted: value

- 44 -

Boolean	Return false.
Number	Return false.
String	Return false.
<u>Object</u>	If the argument object has an internal [[Call]] method, then return <b>true</b> , otherwise return <b>false</b> .

#### 9.11 The SameValue Algorithm

The internal comparison abstract operation SameValue(x, y), where x and y are ECMAScript language values, produces **true** or **false**. Such a comparison is performed as follows:

- . If Type(x) is different from Type(y), return **false**.
- . If Type(x) is Undefined, return true.
- . If Type(x) is Null, return true.
- If Type(x) is Number, then.
  - a. If x is NaN and y is NaN, return true.
  - b. If x is +0 and y is -0, return false.
  - c. If x is -0 and y is +0, return false.
  - d. If x is the same number value as y, return true.
    - e. Return false.
- 5. If Type(x) is String, then return **true** if x and y are exactly the same sequence of characters (same length and same characters in corresponding positions); otherwise, return **false**.
- 6. If Type(x) is Boolean, return true if x and y are both true or both false; otherwise, return false.
- 7. Return true if x and y refer to the same object. Otherwise, return false.

#### 10 **Executable Code and Execution Contexts**

#### **10.1** Types of Executable Code

There are three types of ECMAScript executable code:

Global code is source text that is treated as an ECMAScript Program. The global code of a particular Program does not include any source text that is parsed as part of a FunctionBody.

*Eval code* is the source text supplied to the built-in **eval** function. More precisely, if the parameter to the built-in **eval** function is a string, it is treated as an ECMAScript *Program*. The eval code for a particular invocation of **eval** is the global code portion of the string parameter.

*Function code* is source text that is parsed as part of a *FunctionBody*. The *function code* of a particular *FunctionBody* does not include any source text that is parsed as part of a nested *FunctionBody*. *Function code* also denotes the source text supplied when using the built-in **Function** object as a constructor. More precisely, the last parameter provided to the **Function** constructor is converted to a string and treated as the *FunctionBody*. If more than one parameter is provided to the **Function** constructor, all parameters except the last one are converted to string and concatenated together, separated by commas. The resulting string is interpreted as the *FormalParameterList* for the *FunctionBody* defined by the last parameter. The function code for a particular instantiation of a **Function** does not include any source text that is parsed as part of a nested *FunctionBody*.

#### 10.1.1 Strict Mode Code

As described in section 4.2.2, an ECMAScript *Program* syntactic unit may be processed using either unrestricted or strict mode syntax and semantics. When processed using strict mode the three types of ECMAScript code are referred to as strict global code, strict eval code, and strict function code. Code is interpreted in strict mode code in the following situations:

- Global code is strict global code if the *Program* that defines the global code includes a <u>UseStrictDirective</u>.
- Eval code is strict eval code if the *Program* that defines the eval code includes a *UseStrictDirective* or if the call to eval is a direct call (see section 15.1.2.1) to the eval function that is contained in strict mode code.

- Function code that is part of a FunctionDeclaration or FunctionExpression is strict function code if its FunctionDeclaration or FunctionExpression is contained in strict mode code or if its FunctionBody includes a UseStrictDirective.
- Function code that is supplied as the last argument to the built-in Function constructor is strict function code if the last argument is a string that when processed as a *FunctionBody* includes a *UseStrictDirective*.

### **10.2** Lexical Environments

A Lexical Environment is a specification type used to define the association of Identifiers to specific variables and functions based upon the lexical nesting structure of ECMAScript code. A Lexical Environment consists of an Environment Record and a possibly null reference to an outer Lexical Environment. Usually a Lexical Environment is associated with some specific syntactic structure of ECMAScript code such as a FunctionDeclaration, a WithStatement, or a catch clause of a TryStatement and a new Lexical Environment is created each time such code is evaluated.

An *Environment Record* records the identifier bindings that are created within the scope of its associated Lexical Environment.

The outer environment reference is used to model the dynamic nesting of Lexical Environment values. The outer reference of a (inner) Lexical Environment is a reference to the Lexical Environment that logically surrounds the inner Lexical Environment. An outer Lexical Environment may, of course, have its own outer Lexical Environment. A Lexical Environment may serve as the outer environment for multiple inner Lexical Environments. For example, if a *FunctionDeclaration* contains two nested *FunctionDeclarations* then the Lexical Environments of each of the nested functions will have as their outer Lexical Environment the Lexical Environment of the current execution of the surrounding function.

Lexical Environments and Environment Record values are purely specification mechanisms and need not correspond to any particular artifact of an ECMAScript implementation. It is impossible for an ECMAScript program to directly access or manipulate such values.

#### 10.2.1 Enviornment Records

There are two kinds of Environment Record values used in this specification: *declarative environment records* and *object environment records*. Declarative environment records are used to define the effect of ECMAScript language syntactic elements such as *FunctionDeclarations*, *VariableDeclarations*, and *Catch* clauses that directly associate **identifier** bindings with ECMAScript language values or variables. Object environment records are used to define the effect of ECMAScript elements such as *Program* and *WithStatement* that associate **identifier** bindings with the properties of some object.

For specification purposes Environment Record values can be thought of as existing in a simple objectoriented hierarchy where Environment Record is an abstract class with two concrete subclasses, declarative environment record and object environment record. The abstract class defines the following abstract specification methods that have distinct concrete algorithms for each of its subclasses:

<u>Method</u>	<u>Purpose</u>
HasBinding(N)	Determine if an environment record has a binding for an identifier. Return <b>true</b> if it does and <b>false</b> if it does not. The string value N is the text of the identifier.
CreateMutableBinding(N)	Create a new mutable binding in an environment record. The string value N is the text of the bound name.
GetBindingValue(N,S)	Returns the value of an already existing binding from an environment record. The string value N is the text of the bound name. If S is <b>true</b> and the binding is an unitialized immutable binding throw a ReferenceError exception. S is used to identify strict mode references.
SetMutableBinding(N,V,S)	Set the value of an already existing mutable binding in an environment record. The string value N is the text of the bound name. V is the value for the binding and may be a value of any ECMAScript language type. S is a Boolean flag. If S is <b>true</b> and the binding can not be set throw a TypeError exception. S is used to identify strict mode references.

12 January 2009

#### - 45 -

#### 10.2.1.1 Declarative Envioronment Records

Each declarative environment record is associated with a ECMAScrpt program scope containing variable, and or function declarations. A declarative environment record binds the set of identifiers defined by the declarations contained within its scope.

In addition to the mutable binds supported by all Environment Records, declarative environment records also provide for immutable bindings. An immutable binding is one where the association between an identifier and a value may not be modified once it has been established. Declarative environment records support the following methods in addition to the Environment Record abstract specification methods:

<u>Method</u>	Purpose
CreateImmutableBinding(N)	Create a new but uninitialized immutable binding in an environment record. The string value N is the text of the bound name.
InitializeImmutableBinding(N,V)	Set the value of an already existing but uninitialized immutable binding in an environment record. The string value N is the text of the bound name. V is the value for the binding and is a value of any ECMAScript language type.

The behaviour of the concrete specification methods for Declarative Environment Records are defined by the following algorithms.

#### **10.2.1.1.1 HasBinding**(*N*)

The concrete environment record method HasBinding for declarative environment records simply determines if the argument identifier is one of the identifiers bound by the record:

- Let envRec be the declarative environment record for which the method was invoked.
- If envRec has a binding for the name that is the value of N, return true.
- 3. If it does not have such a binding, return false

## 10.2.1.1.2 CreateMutableBinding (N)

The concrete Environment Record method CreateMutableBinding for declarative environment records creates a new mutable binding for the name N that is initialized to the value undefined. A binding must not already exist in this Environment Record for N.

Let *envRec* be the declarative environment record for which the method was invoked. Assert: *envRec* does not already have a binding for N. Create a mutable binding in *envRec* for N and set its bound value to **undefined**.

#### 10.2.1.1.3 SetMutableBinding (N,V,S)

The concrete Environment Record method SetMutableValue for declarative environment records attempts to change the bound value of the current binding of the identifer whose name is the value of the argument N to the value of argument V. A binding for N must already exist. If the binding is an immutable binding, a TypeError is always thrown. The S argument is ignored because stict mode deoes not change the meaning of setting bindings in declarative environment records have .

Let envRec be the declarative environment record for which the method was invoked.

Assert: envRec must have a binding for N.

If the binding for N in envRec is a mutable binding, change its bound value to V.

Else this must be an attempt to change the value of an immutable binding so throw a

TypeError exception.

#### 10.2.1.1.4 GetBindingValue(N,S)

The concrete Environment Record method GetBindingValue for declarative environment records simply returns the value of its bound identifer whose name is the value of the argument N. The binding must already exist. If S is true and the binding is an unitialized immutable binding throw a ReferenceError exception.

Let envRec be the declarative environment record for which the method was invoked.

12 January 2009

#### - 46 -

- 2. Assert: *envRec* has a binding for *N*.
- . If the binding for N in envRec is an uninitialized immutable binding, then
- a. If S is false, return the value undefined, otherwise throw a ReferenceError excepton.
- 4. Else, return the value currently bound to *N* in *envRec*.

### 10.2.1.1.5 CreateImmutableBinding (N)

The concrete Environment Record method CreateImmutableBinding for declarative environment records creates a new immutable binding for the name N that is initialized to the value undefined. A binding must not already exist in this environment record for N.

- Let *envRec* be the declarative environment record for which the method was invoked.
- 2. Assert: *envRec* does not already have a binding for *N*.
- 3. Create a immmutable binding in *envRec* for N and record that it is uninitialized.

#### **10.2.1.1.6 InitializeImmutableBinding (N,V)**

The concrete Environment Record method InitializeImmutableBinding for declarative environment records is used to set the bound value of the current binding of the identifer whose name is the value of the argument N to the value of argument V. A unitialized immutable binding for N must already exist.

- 1. Let envRec be the declarative environment record for which the method was invoked.
- 2. Assert: envRec must have an unitialized immutable binding for N.
- 3. Set the bound value for N in envRec to V.
- 4. Record that the immutable binding for N in envRec has been initialized.

### 10.2.1.2 Object Environment Records

Each object environment record is associated with an object called its *binding object*. An environment record binds the set of identifiers that directly correspond to the property names of its binding object. Property names that are not identifiers are not included in the set of bound identifiers. Because properties can be dynamically added and deleted from objects, the set of identifiers bound by an object environment record may potentially change as a side-effect of any operation that adds or deletes properties. Any bindings that are created as a result of such a side-effect is considered to be a mutable binding even if the Writable attribute of the corresponding property has the value **false**. Immutable bindings do not exist for object environment records.

The behaviour of the concrete specification methods for Object Environment Records are defined by the following algorithms.

#### 10.2.1.2.1 HasBinding(N)

The concrete Environment Record method HasBinding for object environment records determines if its associated binding object has a property whose name is the value of the argument N:

- 1. Let envRec be the object environment record for which the method was invoked.
- 2. Let bindings be the binding object for envRec.
- 3. Return the result of calling the [[HasProperty]] method of *bindings*, passing N as the property name.

#### **<u>10.2.1.2.2 CreateMutableBinding (N)</u>**

The concrete Environment Record method CreateMutableBinding for object environment records creates a property whose name is the string value N in the environment record and initializes it to the value **undefined**. A property named N must not already exist in the binding object.

1. Let envRec be the declarative environment record for which the method was invoked.

- 2. Let *bindings* be the binding object for *envRec*.
- 3. Assert: The result of calling the [[HasProperty]] method of *bindings*, passing N as the property name is **false**.
- 4. Call the [[Put]] method of *bindings*, passing N and **undefined** for the arguments.

#### 10.2.1.2.3 SetMutableBinding (N,V,S)

The concrete Environment Record method SetMutableValue for object environment records attempts to set the value of the environment record's associated binding object's property whose name is the value of the argument N to the value of argument V. A property named N should already exist but if it

does not or is not currently writable, error handling is determined by the value of the Boolean argument S.

1. Let *envRec* be the object environment record for which the method was invoked.

Let bindings be the binding object for envRec.

3. Call the [[ThrowingPut]] method of bindings with arguments N, V, and S.

#### 10.2.1.2.4 GetBindingValue(N,S)

The concrete Environment Record method GetBindingValue for object environment records returns the value of it's associated binding object's property whose name is the string value of the argument identifier N. The property should already exist but if it does not the result depends upon the value of S argument:

Let envRec be the object environment record for which the method was invoked.

- Let bindings be the binding object for envRec.
- Let value be the result of calling the [[HasProperty]] method of bindings, passing N as the property name.
- If value is false, then

a. If S is false, return the value undefined, otherwise throw a ReferenceError exception. Return the result of calling the [[Get]] method of *bindings*, passing N for the argument.

#### 10.2.2 Lexical Environment Operations

The following abstract operations are used in this specification to operate upon lexical environments:

#### 10.2.2.1 GetIdentifierReference (lex, name, strict)

The abstract operation GetIdentifierReference is called with a Lexical Environment *lex*, an identifier string *name*, and a boolean flag *strict*. The value of *lex* may be **null**. When called, the following steps are performed:

- 1. If *lex* is the value **null**, then
  - a. Return a value of type Reference whose base value is null, whose referenced name is name, and whose strict mode flag is strict.
- Let envRec be lex's environment record
- Let exists be the result of calling the HasBinding(N) concrete method of envRec passing name as the argument N.

#### If exists is true, then

Return a value of type Reference whose base value is envRec, whose referenced name is name, and whose strict mode flag is strict.

## Else

- Let *outer* be the value of *lex*'s outer environment reference. Return the result of calling GetIdentifierReference passing *outer*, *name*, and *strict* as b. arguments ..

#### 10.2.2.2 NewDeclarativeEnvironmentRecord(E)

When the abstract operation NewDeclarativeEnvironmentRecord is called with either a Lexical Environment or null as argument E the following steps are performed:

1. Let env be a new Lexical Environment.

- Let *envRec* be a new DeclarativeEnvironmentRecord containing no bindings.
- Set env's environment record to be envRec.
- Set the outer lexical envroment reference of env to E. 4.
- Return env.

#### 10.2.2.3 NewObjectEnvironmentRecord(O, E)

When the abstract operation NewObjectEnvironmentRecord is called with an Object O and a Lexical Environment E (or null) as arguments, the following steps are performed:

- Let env be a new Lexical Environment.
- Let envRec be a new ObjectEnvironmentRecord containing using O as the binding object.
- Set env's environment record to be envRec. 3.
- Set the outer lexical environment reference of env to E.
- Return env.

#### **10.2.3** The Global Environment

The *global environment* is a unique Lexical Environment which is created before any ECMAScript code is executed. The global environment's Environment Record is an object environment record whose binding object is the global object (15.1). The global environments's outer environment reference is **null**.

As ECMAScript code is executed, additional properties may be added to the global object and the initial properties may be modified.

### **10.3 Execution Contexts**

When control is transferred to ECMAScript executable code, control is entering an *execution context*. Active execution contexts logically form a stack. The top execution context on this logical stack is the running execution context. A new execution context is created whenever control is transferred from the excutiable code associated with the currently running execution context to executable code that is not associated with that execution context. The newly created execution context is pushed onto the stack and becomes the running execution context.

An execution context contains whatever state is necessary to tract the execution progress of its associated code. In addition, each execution context has the following state components:

<u>Component</u>	<u>Purpose</u>	
LexicalEnvironment	Identifes the Lexical Environment used to resolve identifier references made by code within this execution context.	
VariableEnvironmnet	Identifies the Lexical Environment whose environment record holds bindings created by <i>VariableStatements</i> and <i>FunctionDeclarations</i> within this execution context.	
ThisBinding	The value associated with the <b>this</b> keyword within ECMAScript code associated with this execution context.	

The LexicalEnvironment and VariableEnvironment components of an execution context are always Lexical Environments. When an execution context is created its LexicalEnvironment and VariableEnvironment components initially have the same value. The value of the VariableEnvironment component never changes while the value of the LexicalEnvironment component may change during execution of code within an execution context.

In most situations only the running execution context (the top of the execution context stack) is directly manipulated by algorithms within this specification. Hence when the terms "LexicalEnvironment", "VariableEnvironment" and "ThisBinding" are used without qualification they are in reference to those components of the running execution context.

An execution context is purely a specification mechanism and need not correspond to any particular artefact of an ECMAScript implementation. It is impossible for an ECMAScript program to access an execution context.

#### 10.3.1 Identifier Resolution

Identifier resultion is process of determining the binding of an *Identifer* using the LexicalEnvironment of the running execution context. During execution of ECMAScript code, the syntactic production *PrimaryExpression*. *Identifier* is evaluated using the following algorithm:

- 1. Let *env* be the running execution context's LexicalEnvironment.
- 2. If the syntactic production that is being evaluated is contained in a strict mode code, then let *strict* be **true** else let *strict* be **false**.
- 3. Return the result of calling GetIdentifierReference function passing *env*, *Identifier*, and *strict* as arguments.

The result of evaluating an identifier is always a value of type Reference with its referenced name component equal to the *Identifier* string.

#### **10.4 Establishing An Execution Context**

Evaluation of global code or code using the eval function (15.1.2.1) establishes and enters a new execution context. Every invocation of a ECMAScript code function (13.2.1) also establishes and enters a new

12 January 2009

### - 49 -

- 50 -

execution context, even if a function is calling itself recursively. Every return exits an execution context. A thrown exception may also exit one or more execution contexts.

When control enters an execution context, the execution context's ThisBinding is set, its VariableEnvironment and initial LexicalEnvironment are defined, and declaration binding instantiation is performed. The exact manner in which these actions occur depend on the type of code being entered.

#### 10.4.1 Global Code

The following steps are performed when control enters the execution context for global code:

Initialize the execution context using the global code as described in 10.4.1.1.

2. Perform Declaration Binding Instantiation as described in 10.6 using the global code.

### 10.4.1.1 Initital Global Execution Context

The following steps are performed to initialize an execution context for ECMAScript code C:

- 1. Set the VariableEnvironment to the Global Environment.
- . Set the LexicalEnvironment to the Global Environment.
- 3. If *C* is strict code, set the ThisBinding to **undefined**, otherwise set the ThisBinding to the global <u>object.</u>

### 10.4.2 Eval Code

The following sets are performed when control enters the execution context for eval code:

 If there is no calling context or if the eval code is not being evaluated by a direct call (15.1.2.1) then,
 a. Initialize the execution context as if it was a global execution context using the eval code as C as described in 10.4.1.1.

#### 2. Else,

- a. Set the ThisBinding to the same value as the ThisBinding of the calling execution context.
- b. Set the LexicalEnvironment to the LexicalEnvironment of the calling execution context.
- c. Set the VariableEnvironment to the same value as the VariableEnvironment of the calling execution context.
- 3. If the eval code is strict code, then
  - a. Let *strictVarEnv* be the result of calling NewDeclarativeEnvironmentRecord(E) passing the LexicalEnvironment as the argument.
  - b. Set the VariableEnvironment to strictVarEnv.
  - Perform Declaration Binding Instantiation as described in 10.6 using the eval code.

### 10.4.2.1 Strict Mode Restrictions

The eval code cannot instantiate variable or function bindings in the variable environment of the calling context that invoked the eval if either the code of the calling context or the eval code is strict code. Instead such bindings are instantiated in a new VariableEnvironment that is only accessable to the eval code.

#### 10.4.3 Function Code

The following sets are performed when control enters the execution context for function code contained in function object F, a caller provided *thisArg*, and a caller provided *argumentsList*:

- . If the function code is strict code, set the ThisBinding to thisArg.
- 2. Else if *thisArg* is **null** or **undefined**, set the ThisBinding to the global object.
- 3. Else if *thisArg* is not an Object, set the ThisBinding to ToObject(*thisArg*).
- 4. Else set the ThisBinding to thisArg.
- 5. Let *localEnv* be the result of calling NewDeclarativeEnvironmentRecord(E) passing the value of the [[Scope]] property of *F* as the argument.
- 6. Set the LexicalEnvironment to *localEnv*.
- 7. Set the VariableEnvironment to *localEnv*.
- 8. Let *code* be the value of F's [[Code]] internal property.
- Perform Declaration Binding Instantiation using the function code code and argumentList as described in 10.6.

#### 10.5 **Arguments Object**

#### When control enters an execution context for function code, an arguments object is created.

The arguments object is created by calling the abstract operation CreateArgumentsObject with arguments func the function object whose code is to be evaluated, names a List containing the formal parameter names, args the actual arguments pass to the [[Call]] method, env the variable environment for the function code, and strict a Boolean that indicates whether or not the function code is strict code. When CreateArgumentsObject is call the following steps are performed:

#### If *strict* is **true**, perform the following steps:

- Let len be the number of elements in args.
- Let obj be the result of creating a new object as if by the expression new Array(len) where Array is the standard built-in constructor with that name and len is the numeric value of len.
- Let indx = 0
- Repeat while indx < len, 4.
  - Let val be the element of args at 0-origined list position indx. a.
  - b. Call the [[Put]] method of obj passing indx and val as arguments.
  - Let indx = indx + 1
- Let f be a function which when evaluated throws a **TypeError** exception and performs no other actions.
- Call the [[DefineOwnProperty]] method on obj passing "callee", the property descriptor {[[Get]]: f, [[Enummerable]]: false, [[Configurable]]: false}, and true as arguments.
- Call the [[DefineOwnProperty]] method on obj passing "caller", the property descriptor {[[Get]]: f, [[Enummerable]]: false, [[Configurable]]: false}, and true as arguments.
- 8 Return obi

#### If strict is false, perform the following steps:

- Let len be the number of elements in args.
- Let obj be the result of creating a new ECMAScript object. Set the [[Class]] property of obj to "Object".
- Set the [[Constructor]] property of *obj* to the standard built-in Object constructor (Section 15.2.3). Set the [[Prototype]] property of *obj* to the standard built-in Array prototype object (Section 15.4.4).
- Call the [[DefineOwnProperty]] method on *obj* passing "length", the property descriptor {[[Value]]: *len*, [[Enummerable]]. **false**, [[Configurable]]: **true**}, and **false** as arguments. 6.
- Let indx = 0
  - Repeat while indx < len,
    - If *indx* is less than the number of elements in *names*, then i. Let *name* be the the element of *names* at 0-origined list position *indx*.
      - Let g be the result of calling the MakeArgGetter function with arguments name and <u>ii.</u> –
        - env.
        - Let p be the result of calling the MakeArgSetter function with arguments name and
        - env. Call the [[DefineOwnProperty]] method on obj passing ToString(indx), the property descriptor {[[Set]]: p, [[Get]]: g, [[Enumerable]]: false, [[Configurable]]: true}, and false as arguments.
    - b. Else, there are fewer arg names than actual arguments so
      - i. Let  $\overline{val}$  be the element of args at 0-origined list position indx.
      - ii. Call the [[Put]] method of *obj* passing *indx* and *val* as arguments.
      - Let indx = indx + 1

iii.

Call the [[DefineOwnProperty]] method on *obj* passing "callee", the property descriptor {[[Value]]: func, [[Enummerable]]: false, [[Configurable]]: true}, and false as arguments.

10. Return obj

The function MakeArgGetter called with string name and environment record env creates a function object that when executes returns the value bound for name in env. It performs the following steps:

Let body be the result of concatenating the strings "return ", name, and ";"

Create a function object as described in 13.2 using no FormalParameterList, body for FunctionBody, env as Scope, and the empty string as Name.

#### 3. Return Result(2)

The function MakeArgSetter called with string name and environment record env creates a function object that when executes returns the value bound for name in env. It performs the following steps:

Let param be the string *name* concatenated with the string "\_arg"

- Let body be the string "<name> = <param>;" with <name> replaced by the value of name and <param> replaced by the value of param.
- Create a function object as described in 13.2 using a List containing the single string param as FormalParameterList, body for FunctionBody, env as Scope, and the empty string as Name.
- Return Result(3). 4.

#### 10.5.1 Strict Mode Restrictions

If a arguments object is created, a callee property is not created.

The arguments object does not share properties with the activation object. Changing the value of a arguments object property does not change the value of the corresponding activation object property and vice versa.

#### 10.6 **Declaration Binding Instantiation**

Every execution context has associated with a VariableEnviornment. Variables and functions declared in ECMAScript code evaluated in an execution context are added as bindings in that VariableEnvironment's Environment Record. For function code, parameters are also added as bindings to that Environment Record.

Which Environment Record is used to bind declaration and its kind depends upon the type of ECMAScript code executed by the execution context, but the remainder of the behaviour is generic. On entering an execution context, bindings are created in the VariableEnvironment environment record as follows using the called provided code and (if it is function code) a function object func and argument list args:

Let env be the environment record component of the running execution context's VariableEnvironment.

- If code is strict mode code, then let strict be true else let strict be false.
- If code is eval code, let eval be true, otherwise let eval be false.

- If code is function code, then a. Let names be the value of func's [[FormalParameters]] internal property.
  - Let argCount be the number of elements in args. b.
  - Let func be the function object that is the this value of the [[Call]] internal method that is is executing the function code.
  - Let *n* be the number 0.
  - e. For each string argName in names, in list order do
    - i. Let *n* be the current value of *n* plus 1.
      - If n is greater than the number of elements in args, let v be undefined otherwise let v be the value of the n'th element of args.
      - Let argAlreadyDeclared be the result of calling env's HasBinding(N) concrete method passing argName as the argument.
      - If argAlreadyDeclared is false, call env's CreateMutableBind(N) concrete method passing argName as the argument.
      - Call env's SetMutableBinding(N,V,S) concrete method passing argName, v, and strict as the arguments.

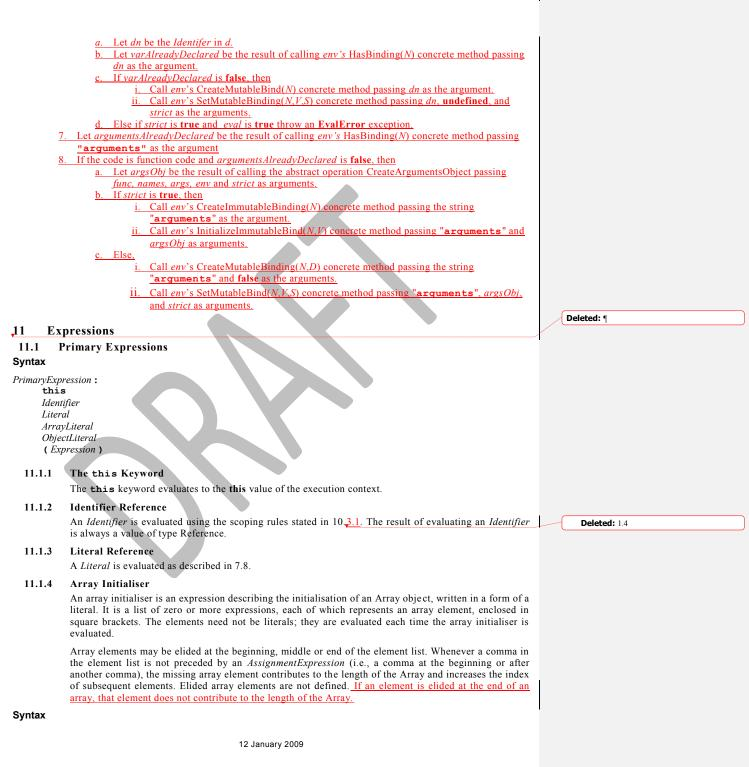
## 5. For each FunctionDeclaration f in the execution context's code, in source text order do

- a. Let fn be the Identifer in FunctionDeclaration f.
- Let fo be the result of evaluating FunctionDeclaration for f as described in 13. c. Let funcAlreadyDeclared be the result of calling env's HasBinding(N) concrete method passing
- fn as the argument. If funcAlreadyDeclared is false, call env's CreateMutableBind(N) concrete method passing fn
- as the argument. Else if strict is true and eval is true throw an EvalError exception.
- Call *env's* SetMutableBinding(N,V,S) concrete method passing *fn*, *fo*, and *strict* as the arguments.

For each VariableDeclaration and VariableDeclarationNoIn d in the execution context's code, in source text order do

12 January 2009

### - 52 -



- 53 -

- 54 -

ArrayLiteral :

- [ Elision<sub>opt</sub> ]
  - [ ElementList ]
  - [ ElementList,  $Elision_{opt}$  ]

### ElementList :

Elision<sub>opt</sub> AssignmentExpression ElementList, Elision<sub>opt</sub> AssignmentExpression

#### Elision :

Elision,

### Semantics

The production ArrayLiteral: [  $Elision_{opt}$  ] is evaluated as follows:

- 1. Let array be the result of creating a new object as if by the expression new Array() where
- Array is the standard built-in constructor with that name.
- 2. Let *pad* be the result of evaluating *Elision*; if not present, use the numeric value zero.
- 3. Call the [[Put]] internal method of array with arguments "length" and pad
- 4. Return <u>array</u>.

The production ArrayLiteral: [ ElementList ] is evaluated as follows:

1. <u>Return the result of evaluating *ElementList*.</u>

The production ArrayLiteral: [ ElementList, Elision<sub>opt</sub> ] is evaluated as follows:

- 1. Let array be the result of evaluating ElementList.
- 2. Let *pad* be the result of evaluating *Elision*; if not present, use the numeric value zero.
- 3. Let len be the result of calling the [[Get]] internal method of array with argument "length"
- 4. Call the [[Put]] internal method of array with arguments "length" and ToUint32(pad+len).
- 5. Return <u>array</u>.

The production *ElementList* : *Elision*<sub>opt</sub> AssignmentExpression is evaluated as follows:

- 1. Let array be the result of creating a new <u>object</u> as if by the expression **new Array()** where **Array** is the standard built-in constructor with that name.
- 2. Let firstIndex be the result of evaluating, Elision; if not present, use the numeric value zero.
- 3. Let *initResult* be the result of evaluating AssignmentExpression.
- 4. Let *initValue* be GetValue(*initResult*).
- Call the [[DefineOwnProperty]] internal method of *array* with arguments <u>ToString(*firstIndex*)</u>, the Property Descriptor { [[Value]]: *initValue*, [[Writable]]: true, [[Enumerable]]: true, [[Configurable]]: true}, and false.
- 6. Return <u>array.</u>

The production *ElementList* : *ElementList* , *Elision<sub>opt</sub> AssignmentExpression* is evaluated as follows:

1. Let array be the result of evaluating ElementList.

- 2. Let pad be the result of evaluating Elision; if not present, use the numeric value zero.
- 3. Let *initResult* be the result of evaluating AssignmentExpression.
- 4. Let initValue be, GetValue(initResult).

```
5. Let len be the result of calling the [[Get]] internal method of array with argument "length".
```

6. Call the [[DefineOwnProperty]] internal method of array with arguments

ToString(ToUint32((*pad+len*)) and the Property Descriptor { [[Value]]: *initValue*, [[Writable]]: **true**, [[Enumerable]]: **true**, [[Configurable]]: **true**}, and **false**.

7. Return <u>array.</u>

The production *Elision*:, is *evaluated* as follows:

1. Return the numeric value 1.

Deleted: Create
Deleted: array
Deleted: Evaluate
Deleted: Result(1)
Deleted: Result(2)
Deleted: Result(1)
Deleted: Evaluate
Deleted: <#>Return Result(1).¶
Deleted: Evaluate
Deleted: Evaluate
Deleted: Call
Deleted: Result(1)
Deleted: Result(1)
Deleted: Result(2)
Deleted: Result(3)
Deleted: Result(1)
Deleted: Create
Deleted: array
Deleted: Evaluate
Deleted: Evaluate
Deleted: Call
Deleted: Result(3)
Deleted: Put
Deleted: Result(1)
Deleted: Result(2)
<b>Deleted:</b> and <i>Result(4)</i>
Deleted: Result(1)
Deleted: Evaluate
Deleted: Evaluate
Deleted: Evaluate
Deleted: Call
Deleted: Result(3)
Deleted: Call
Deleted: Result(1)
Deleted: Put
Deleted: Result(1)
Deleted: Result(2)
Deleted: Result(5)
Deleted: Result(4)
Deleted: Result(1)

	The production Elision : Elision, is evaluated as follows:		
	1. Let preceeding be the result of evaluating Elision.	-	Deleted: Evaluate
	2. Return ( <i>preceeding</i> +1).	(	Deleted: Result(1)
	NOTE The use of [[Put]] rather than [[ThrowingPut]] in this section is intentional as there are no situations where these [[Put]] operations may fail. [[DefineOwnProperty]] is used to ensure that own properties are defined for the array even if the standard built-in Array prototype object has been modified in a manner that would preclude the creation of new own properties using [[Put]].		
11.1.5	Object Initialiser	l	
	An object initialiser is an expression describing the initialisation of an Object, written in a form resembling a literal. It is a list of zero or more pairs of property names and associated values, enclosed in curly braces. The values need not be literals; they are evaluated each time the object initialiser is evaluated.		
Syntax			
<u>{</u> Pr	l : copertyNameAndValueList } copertyNameAndValueList , } neAndValueList :		
Prop	ertyAssignment		<b>Deleted:</b> PropertyName : AssignmentExpression
Prop	ertyNameAndValueList , <u>PropertyAssignment</u>		Deleted: PropertyName : AssignmentExpression
<mark>get P</mark> set P PropertyNar Ident String Nume	<pre>ertyName : AssignmentExpression ropertyName () { FunctionBody } ropertyName () { FunctionBody } ropertyName ( PropertySetParameterList ) { FunctionBody } me :     filerName gLiteral ericLiteral ParameterList :     filer Semantics The production ObjectLiteral : { } is evaluated as follows:         1. Create a new object as if by the expression new Object () where Object is the standard built-in constructor with that name.         2. Return Result(1).</pre>		
	The productions ObjectLiteral : { PropertyNameAndValueList } and	-(	Deleted:
	ObjectLiteral : { PropertyNameAndValueList , } are evaluated as follows:		Deleted: is
	1. <u>Return the result of evaluating</u> PropertyNameAndValueList.	-(	Deleted: Evaluate
	The production	(	Deleted: <#>Return Result(1);¶
	PropertyNameAndValueList : <u>PropertyAssignment</u> is evaluated as follows:	(	<b>Deleted:</b> PropertyName : AssignmentExpression
	1. Let obj be the result of creating a new object as if by the expression new Object() where	-(	Deleted: Create
	Object is the standard built-in constructor with that name. 2. Let propId be the result of evaluating PropertyAssignment.		
	2. Let propra de the result of evaluating property Assignment.	$\triangleleft$	Deleted: Evaluate
		ι	Deleted: PropertyName

12 January 2009

- 55 -

3. <b>Call</b> the [[DefineOwnProperty]] internal method of <i>obj</i> with arguments <i>propId</i> .name,	Deleted: Evaluate AssignmentExpression.
<ul> <li><u>propId.descriptor</u>, and false,</li> <li>4. Return <i>obj</i>.</li> </ul>	Deleted: GetValue(Result(3))
4. Keium <u>201</u> . The production	<b>Deleted:</b> Call the [[Put]] method of Result(1) with arguments Result(2) and Result(4).¶
PropertyNameAndValueList : PropertyNameAndValueList , <u>PropertyAssignment</u>	Deleted: Result(1)
is evaluated as follows:	Deleted: PropertyName : AssignmentExpression
1. Let obj be the result of evaluating PropertyNameAndValueList.	Deleted: Evaluate
<ol> <li>Let propId be the result of evaluating PropertyAssignment.</li> <li>Let previous be the result of calling the [[GetOwnProperty]] internal method of obj with argument</li> </ol>	Deleted: Evaluate
propld.name.	Deleted: PropertyName
<ol> <li>If previous is not undefined then throw a SyntaxError exception if any of the following conditions are true         <ul> <li>a. This production is contained in strict code and IsAccessorDescriptor(previous) is true and IsAccessorDescriptor(propId.descriptor) is true.</li> <li>b. IsPropertyDescriptor(previous) is true and IsAccessorDescriptor(propId.descriptor) is true.</li> <li>c. IsAccessDescriptor(previous) is true and IsPropertyDescriptor(propId.descriptor) is true.</li> <li>d. IsPropertyDescriptor(previous) is true and IsPropertyDescriptor(propId.descriptor) is true.</li> <li>d. IsPropertyDescriptor(previous) is true and IsPropertyDescriptor(propId.descriptor) is true and either both previous and propId.descriptor have [[Get1] fields or both previous and propId.descriptor have [[Set1] fields</li> </ul> </li> <li>Call the [[DefineOwnProperty]] internal method of obj with arguments propId.name, propId.descriptor, and false.</li> <li>Return obj.</li> </ol>	Deleted:         Evaluate         AssignmentExpression.¶           Deleted:         GetValue(Result(3))
If the above steps would throw a SyntaxError then an implementation must report the error immediately	<b>Deleted:</b> Call the [[Put]] method of Result(1) with arguments Result(2) and Result(4).¶
when scanning the program.	Deleted: Result(1)
<ul> <li>The production PropertyAssignment : PropertyName : AssignmentExpression is evaluated as follows: <ol> <li>Let propName be the result of evaluating PropertyName.</li> <li>Let exprValue be the result of evaluating AssignmentExpression.</li> <li>Let propValue be GetValue(exprValue).</li> <li>Let desc be the Property Descriptor {[[Value]]: propValue, [[Writable]]: true, [[Enumerable]]: true, [[Configurable]]: true]</li> <li>Return Property Identifer (propName, desc).</li> </ol> </li> <li>The production PropertyAssignment : get PropertyName () { FunctionBody } is evaluated as follows: <ol> <li>Let propName be the result of evaluating PropertyName.</li> <li>Let closure be the result of evaluating PropertyName.</li> <li>Let desc be the Property Descriptor {[[Get]]: closure, [[Enumerable]]: true, [[Configurable]]: true]</li> <li>Return Property Identifier (propName, desc).</li> </ol> </li> <li>The production PropertyAssignment : set PropertyName () { FunctionBody } is evaluated as follows: <ol> <li>Let desc be the Property Descriptor { [[Get]]: closure, [[Enumerable]]: true, [[Configurable]]: true]</li> <li>Return Property Identifier (propName, desc).</li> </ol> </li> <li>The production PropertyAssignment : set PropertyName ( PropertySetParameterList ) { FunctionBody } is evaluated as follows: <ol> <li>Let closure be the result of creating a new Function object as specified in 13.2 with parameters specified by PropertySetParameterList ) { FunctionBody } is evaluated as follows: <ol> <li>Let propName be the result of evaluating PropertyName.</li> <li>Let closure be the result of creating a new Function object as specified in 13.2 with parameters specified by PropertySetParameterList and body specified by FunctionBody. Pass in the Lexical EnvironMent of the running execution context as the Scope, and propName as the Scope, and propName as the Name.</li> <li>Let closure be the result of creating a new Function object as specified in 13.2 with parameters specified by PropertySetParameterList and body specified by</li></ol></li></ol></li></ul>	
1. <u>Return the string value</u> containing the same sequence of characters as the <i>Identifier<u>Name</u></i> .	Deleted: Form a string literal
The production <i>PropertyName</i> : <i>StringLiteral</i> is evaluated as follows:	Deleted: <#>Return Result(1).¶
1 Return the value of the <i>StringLiteral</i>	Deleten. A Keitum Kestin(1).

- 57 -The production PropertyName : NumericLiteral is evaluated as follows: Let nbr be the result of forming the value of the NumericLiteral.
 Return ToString(<u>nbr</u>). Deleted: Form Deleted: Result(1) 11.1.6 The Grouping Operator The production *PrimaryExpression* : (*Expression*) is evaluated as follows: 1. Evaluate Expression. This may be of type Reference. 2. Return Result(1). NOTE This algorithm does not apply GetValue to Result(1). The principal motivation for this is so that operators such as **delete** and **typeof** may be applied to parenthesised expressions. 11.2 Left-Hand-Side Expressions Syntax MemberExpression: PrimaryExpression FunctionExpression MemberExpression [ Expression ] MemberExpression . IdentifierName **new** MemberExpression Arguments NewExpression : MemberExpression **new** NewExpression CallExpression: MemberExpression Arguments CallExpression Arguments CallExpression [ Expression ] CallExpression . IdentifierName Arguments : () (ArgumentList) ArgumentList : AssignmentExpression ArgumentList, AssignmentExpression LeftHandSideExpression: NewExpression CallExpression 11.2.1 **Property Accessors** Properties are accessed by name, using either the dot notation: MemberExpression . Identifier<u>Name</u> CallExpression . IdentifierName or the bracket notation: MemberExpression [ Expression ] CallExpression [ Expression ] The dot notation is explained by the following syntactic conversion: 12 January 2009

MemberExpression . IdentifierName

#### is identical in its behaviour to

MemberExpression [ <identifier-<u>name-</u>string> ]

and similarly

CallExpression . Identifier<u>Name</u>

is identical in its behaviour to

CallExpression [ <identifier-<u>name-</u>string> ]

where <identifier-<u>name</u>-string> is a string literal containing the same sequence of characters<u>after</u> processing of Unicode escape sequences as the *IdentifierName*.

The production MemberExpression : MemberExpression [ Expression ] is evaluated as follows:

#### 1. Let baseReference be the result of evaluating MemberExpression.

- 2. Let baseValue be GetValue(baseReference).
- 3. Let propertyNameReference be the result of evaluating Expression.
- 4. Let propertyNameValue be GetValue(propertyNameReference)
- 5. Let base be ToObject(baseValue).
- 6. Let propertyNameString be ToString(propertyNameValue).
- If the syntactic production that is being evaluated is contained in strict mode code, let *strict* be true, else let *strict* be false.
- Return a value of type Reference whose base <u>value</u> is <u>base</u> and whose <u>referenced</u> name is <u>propertyNameString</u>, and whose strict mode flag is <u>strict</u>.

The production *CallExpression* : *CallExpression* [ *Expression* ] is evaluated in exactly the same manner, except that the contained *CallExpression* is evaluated in step 1.

#### 11.2.2 The new Operator

The production NewExpression : new NewExpression is evaluated as follows:

- 1. Evaluate NewExpression.
- 2. Call GetValue(Result(1)).
- 3. If Type(Result(2)) is not Object, throw a **TypeError** exception.
- 4. If Result(2) does not implement the internal [[Construct]] method, throw a TypeError exception.
- 5. Call the [[Construct]] method on Result(2), providing no arguments (that is, an empty list of arguments).
- Return Result(5).

The production MemberExpression : new MemberExpression Arguments is evaluated as follows:

- 1. Evaluate MemberExpression.
- 2. Call GetValue(Result(1)).
- 3. Evaluate Arguments, producing an internal list of argument values (11.2.4).
- 4. If Type(Result(2)) is not Object, throw a **TypeError** exception.
- 5. If Result(2) does not implement the internal [[Construct]] method, throw a TypeError exception.
- 6. Call the [[Construct]] method on Result(2), providing the list Result(3) as the argument values.
- 7. Return Result(6).

#### 11.2.3 Function Calls

The production *CallExpression* : *MemberExpression Arguments* is evaluated as follows:

- 1. Evaluate MemberExpression.
- 2. Call GetValue(Result(1)).
- 3. Evaluate Arguments, producing an internal list of argument values (see 11.2.4).
- 4. If Type(Result(2)) is not Object, throw a **TypeError** exception.
- 5. If <u>IsCallable(Result(2)) is false</u>, throw a TypeError exception.

Deleted: Evaluate
Deleted: Call
Deleted: Result(1)
Deleted: Evaluate
Deleted: Call
Deleted: Result(3)
Deleted: Call
Deleted: Result(2)
Deleted: Call
Deleted: Result(4)
Deleted: object
Deleted: Result(5)
Deleted: property
Deleted: Result(6)

Deleted: <#>Call GetValue(Result(1)).¶ Deleted: 3 Deleted: 3 Deleted: does not implement the internal [[Call]]

method

- 58 -

### 6. If Type(Result(1)) is Reference, and IsPropertyReference(Result(1)) is true, Result(6) is

- 59 -

- GetBase(Result(1)). Otherwise, Result(6) is null.
- 7. Call the [[Call]] method on Result(2), providing Result(6) as the **this** value and providing the list Result(3) as the argument values.
- 8. Return Result(7).

The production *CallExpression* : *CallExpression Arguments* is evaluated in exactly the same manner, except that the contained *CallExpression* is evaluated in step 1.

### NOTE

Result(8) will never be of type Reference if Result(2) is a native ECMAScript object. Whether calling a host object can return a value of type Reference is implementation-dependent. If a value of type Reference is returned, it must be a non-strict Property Reference.

#### 11.2.4 Argument Lists

The evaluation of an argument list produces an internal list of values (see 8.8).

- The production Arguments : ( ) is evaluated as follows:
- 1. Return an empty internal list of values.

The production Arguments: ( ArgumentList ) is evaluated as follows:

- 1. Evaluate ArgumentList.
- 2. Return Result(1).

The production ArgumentList : AssignmentExpression is evaluated as follows:

- 1. Evaluate AssignmentExpression.
- 2. Call GetValue(Result(1)).
- 3. Return an internal list whose sole item is Result(2).

The production ArgumentList: ArgumentList , AssignmentExpression is evaluated as follows:

- 1. Evaluate ArgumentList.
- 2. Evaluate AssignmentExpression.
- 3. Call GetValue(Result(2)).
- 4. Return an internal list whose length is one greater than the length of Result(1) and whose items are the items of Result(1), in order, followed at the end by Result(3), which is the last item of the new list.

## 11.2.5 Function Expressions

The production MemberExpression : FunctionExpression is evaluated as follows:

- 1. Evaluate FunctionExpression.
- 2. Return Result(1).

### 11.3 Postfix Expressions

### Syntax

PostfixExpression:

LeftHandSideExpression LeftHandSideExpression [no LineTerminator here] ++ LeftHandSideExpression [no LineTerminator here] --

#### 11.3.1 Postfix Increment Operator

The production *PostfixExpression* : *LeftHandSideExpression* [no *LineTerminator* here] ++ is evaluated as follows:

- 1. Evaluate LeftHandSideExpression.
- 2. Call GetValue(Result(1)).
- 3. Call ToNumber(Result(2)).

<b>Deleted:</b> <#>If Result(6) is an activation object, Result(7) is <b>null</b> . Otherwise, Result(7) is the same as Result(6).¶
Deleted: 3
Deleted: 7
Deleted: 2
Deleted: 8
Deleted: 3
<b>Comment [pL6]:</b> We wanted to remove this possibility but have not done so because this could break bridging to VBScript. Cannot afford to do that as VBScript is still used in the intranet.

- 60 -

- 4. Add the value 1 to Result(3), using the same rules as for the + operator (see 11.6.3).
- Call PutValue(Result(1), Result(4)). 5.
- 6. Return Result(3)

#### 11.3.2 **Postfix Decrement Operator**

The production PostfixExpression : LeftHandSideExpression [no LineTerminator here] -- is evaluated as follows:

- Evaluate LeftHandSideExpression. 1.
- Call GetValue(Result(1)). 2
- Call ToNumber(Result(2)). 3
- Subtract the value 1 from Result(3), using the same rules as for the operator (11.6.3). 4
- Call PutValue(Result(1), Result(4)). 5
- 6. Return Result(3).

#### 11.4 **Unary Operators**

#### Syntax

UnaryExpression:

- PostfixExpression
  - delete UnaryExpression
  - void UnaryExpression
  - typeof UnaryExpression
  - ++ UnaryExpression
  - -- UnaryExpression
  - + UnaryExpression
  - UnaryExpression
  - ~ UnaryExpression
  - ! UnaryExpression

#### The delete Operator 11.4.1

The production UnaryExpression : delete UnaryExpression is evaluated as follows:

- Let ref be the result of evaluating UnaryExpression. 1.
- If Type(<u>ref</u>) is not Reference, return true. 2.
- If UnresolvableReference(ref) retrun true.
- If IsPropertyReference(ref) is true, then
  - a. Return the result of calling the [[Delete]] internal method on GetBase(ref) providing GetReferencedName(ref) and IsStrictReference(ref) as the arguments,
  - Else, ref is a Reference to an Environment Record binding, so
    - If IsStrictReference(ref) is true throw a ReferenceError exception.
    - If GetBase(ref) is a declarative environment record, return false. Let obj be the binding object of the object environment record that is the value of c
    - GetBase(ref).
    - Return the result of calling the [[Delete]] internal method on obj, providing d. GetReferencedName(ref) and false as the arguments.

#### NOTE

When a **delete** operator occurs within strict mode code, a **ReferenceError** exception is thrown if its UnaryExpression is a direct reference to a variable, function argument, or function name. In addition, if the property to be deleted has the attribute { [[Configurable]]: false }, a TypeError exception is thrown.

#### 11.4.2 The void Operator

The production UnaryExpression : void UnaryExpression is evaluated as follows:

- 1. Evaluate UnaryExpression.
- 2. Call GetValue(Result(1)).
- 3. Return undefined.

12 January 2009

# Deleted: Evaluate Deleted: Result(1)

Deleted: <#>Call GetBase(Result(1)).¶ <#>Call GetPropertyName(Result(1)).¶ Call

Deleted: Result(3), providing Result(4) Deleted: as the property name to delete

Deleted: Return Result(5).¶

## 11.4.3 The typeof Operator

The production *UnaryExpression* : **typeof** *UnaryExpression* is evaluated as follows:

- 1. Evaluate UnaryExpression.
- 2. If Type(Result(1)) is not Reference, go to step 4.
- 3. If <u>IsUnresolvableReference</u>(Result(1)) is <u>true</u>, return "undefined".
- 4. Call GetValue(Result(1)).
- 5. Return a string determined by Type(Result(4)) according to the following table:

Туре	Result
Undefined	"undefined"
Null	"object"
Boolean	"boolean"
Number	"number"
String	"string"
Object (native and doesn't implement [[Call]])	"object"
Object (native <u>or host</u> and implements [[Call]])	"function"
Object (host <u>and doesn't</u> implement [[Call]])	Implementation- <u>defined</u>

11.4.4 Prefix Increment Operator

The production UnaryExpression : ++ UnaryExpression is evaluated as follows:

- 1. Evaluate UnaryExpression.
- Call GetValue(Result(1)),
- Call ToNumber(Result(2)).
- 4. Add the value 1 to Result(3), using the same rules as for the + operator (see 11.6.3).
- 5. Call PutValue(Result(1), Result(4)).
- 6. Return Result(4).

### 11.4.5 Prefix Decrement Operator

The production *UnaryExpression* : -- *UnaryExpression* is evaluated as follows:

- 1. Evaluate UnaryExpression.
- Call GetValue(Result(1)).
- Call ToNumber(Result(2)).
- 4. Subtract the value 1 from Result(3), using the same rules as for the operator (see 11.6.3).
- 5. Call PutValue(Result(1), Result(4)).
- 6. Return Result(4).

### 11.4.6 Unary + Operator

The unary + operator converts its operand to Number type.

The production *UnaryExpression* : + *UnaryExpression* is evaluated as follows:

- 1. Evaluate UnaryExpression.
- 2. Call GetValue(Result(1)).
- Call ToNumber(Result(2)).
   Return Result(3).

### 11.4.7 Unary - Operator

The unary – operator converts its operand to Number type and then negates it. Note that negating +0 produces -0, and negating -0 produces +0.

12 January 2009

### - 61 -

Deleted: GetBase

Deleted: null

Deleted: dependent

The production UnaryExpression : - UnaryExpression is evaluated as follows:

- 1. Evaluate UnaryExpression.
- 2. Call GetValue(Result(1)).
- 3. Call ToNumber(Result(2)).
- 4. If Result(3) is NaN, return NaN.
- 5. Negate Result(3); that is, compute a number with the same magnitude but opposite sign.

- 62 -

6. Return Result(5).

### 11.4.8 Bitwise NOT Operator (~)

The production *UnaryExpression* : ~ *UnaryExpression* is evaluated as follows:

- 1. Evaluate UnaryExpression.
- Call GetValue(Result(1)).
- 3. Call ToInt32(Result(2)).
- 4. Apply bitwise complement to Result(3). The result is a signed 32-bit integer.
- 5. Return Result(4).

### 11.4.9 Logical NOT Operator ( ! )

The production UnaryExpression : ! UnaryExpression is evaluated as follows:

- 1. Evaluate UnaryExpression.
- 2. Call GetValue(Result(1)).
- 3. Call ToBoolean(Result(2)).
- 4. If Result(3) is true, return false.
- 5. Return true.

### 11.5 Multiplicative Operators

### Syntax

MultiplicativeExpression:

UnaryExpression MultiplicativeExpression \* UnaryExpression

MultiplicativeExpression / UnaryExpression MultiplicativeExpression % UnaryExpression

### Semantics

The production *MultiplicativeExpression* : *MultiplicativeExpression* @ UnaryExpression, where @ stands for one of the operators in the above definitions, is evaluated as follows:

- 1. Evaluate MultiplicativeExpression.
- 2. Call GetValue(Result(1)).
- 3. Evaluate UnaryExpression.
- 4. Call GetValue(Result(3)).
- 5. Call ToNumber(Result(2)).
- 6. Call ToNumber(Result(4)).
- 7. Apply the specified operation (\*, /, or %) to Result(5) and Result(6). See the notes below (11.5.1,
- 11.5.2, 11.5.3).
- 8. Return Result(7).

### 11.5.1 Applying the \* Operator

The \* operator performs multiplication, producing the product of its operands. Multiplication is commutative. Multiplication is not always associative in ECMAScript, because of finite precision.

The result of a floating-point multiplication is governed by the rules of IEEE 754 double-precision arithmetic:

If either operand is NaN, the result is NaN.

The sign of the result is positive if both operands have the same sign, negative if the operands have different signs.

Multiplication of an infinity by a zero results in NaN.

- Multiplication of an infinity by an infinity results in an infinity. The sign is determined by the rule already stated above.
- Multiplication of an infinity by a finite non-zero value results in a signed infinity. The sign is determined by the rule already stated above.
- In the remaining cases, where neither an infinity or NaN is involved, the product is computed and rounded to the nearest representable value using IEEE 754 round-to-nearest mode. If the magnitude is too large to represent, the result is then an infinity of appropriate sign. If the magnitude is too small to represent, the result is then a zero of appropriate sign. The ECMAScript language requires support of gradual underflow as defined by IEEE 754.

### 11.5.2 Applying the / Operator

The / operator performs division, producing the quotient of its operands. The left operand is the dividend and the right operand is the divisor. ECMAScript does not perform integer division. The operands and result of all division operations are double-precision floating-point numbers. The result of division is determined by the specification of IEEE 754 arithmetic:

### If either operand is NaN, the result is NaN.

- The sign of the result is positive if both operands have the same sign, negative if the operands have different signs.
- Division of an infinity by an infinity results in NaN.
- Division of an infinity by a zero results in an infinity. The sign is determined by the rule already stated above.
- Division of an infinity by a non-zero finite value results in a signed infinity. The sign is determined by the rule already stated above.
- Division of a finite value by an infinity results in zero. The sign is determined by the rule already stated above.
- Division of a zero by a zero results in **NaN**; division of zero by any other finite value results in zero, with the sign determined by the rule already stated above.
- Division of a non-zero finite value by a zero results in a signed infinity. The sign is determined by the rule already stated above.
- In the remaining cases, where neither an infinity, nor a zero, nor **NaN** is involved, the quotient is computed and rounded to the nearest representable value using IEEE 754 round-to-nearest mode. If the magnitude is too large to represent, the operation overflows; the result is then an infinity of appropriate sign. If the magnitude is too small to represent, the operation underflows and the result is a zero of the appropriate sign. The ECMAScript language requires support of gradual underflow as defined by IEEE 754.

### 11.5.3 Applying the % Operator

The & operator yields the remainder of its operands from an implied division; the left operand is the dividend and the right operand is the divisor.

### NOTE

In C and  $C^{++}$ , the remainder operator accepts only integral operands; in ECMAScript, it also accepts floating-point operands.

The result of a floating-point remainder operation as computed by the & operator is not the same as the "remainder" operation defined by IEEE 754. The IEEE 754 "remainder" operation computes the remainder from a rounding division, not a truncating division, and so its behaviour is not analogous to that of the usual integer remainder operator. Instead the ECMAScript language defines & on floating-point operations to behave in a manner analogous to that of the Java integer remainder operator; this may be compared with the C library function fmod.

The result of a ECMAScript floating-point remainder operation is determined by the rules of IEEE arithmetic:

If either operand is NaN, the result is NaN.

The sign of the result equals the sign of the dividend.

- 64 -

If the dividend is an infinity, or the divisor is a zero, or both, the result is NaN.

If the dividend is finite and the divisor is an infinity, the result equals the dividend.

If the dividend is a zero and the divisor is finite, the result is the same as the dividend.

In the remaining cases, where neither an infinity, nor a zero, nor **NaN** is involved, the floating-point remainder r from a dividend n and a divisor d is defined by the mathematical relation r = n - (d \* q) where q is an integer that is negative only if n/d is negative and positive only if n/d is positive, and whose magnitude is as large as possible without exceeding the magnitude of the true mathematical quotient of n and d.

### 11.6 Additive Operators

### Syntax

### AdditiveExpression:

MultiplicativeExpression AdditiveExpression + MultiplicativeExpression AdditiveExpression - MultiplicativeExpression

### 11.6.1 The Addition operator (+)

The addition operator either performs string concatenation or numeric addition.

The production *AdditiveExpression* : *AdditiveExpression* + *MultiplicativeExpression* is evaluated as follows:

- 1. Evaluate AdditiveExpression
- 2. Call GetValue(Result(1)).
- 3. Evaluate MultiplicativeExpression.
- 4. Call GetValue(Result(3)).
- 5. Call ToPrimitive(Result(2))
- 6. Call ToPrimitive(Result(4)).
- 7. If Type(Result(5)) is String or Type(Result(6)) is String, then,
  - a. Call ToString(Result(5)).
  - b. Call ToString(Result(6)).
  - <u>Concatenate Result(7a) followed by Result(7b).</u>
     <u>Return Result(7c).</u>
- 8. Call ToNumber(Result(5)).
- Call ToNumber(Result(5)).
   Call ToNumber(Result(6)).
- 10. Apply the addition operation to Result(8) and Result(9). See the note below (11.6.3).
- 11. Return Result(10).

### NOTE

I

No hint is provided in the calls to ToPrimitive in steps 5 and 6. All native ECMAScript objects except Date objects handle the absence of a hint as if the hint Number were given; Date objects handle the absence of a hint as if the hint String were given. Host objects may handle the absence of a hint in some other manner.

### 11.6.2 The Subtraction Operator (-)

The production *AdditiveExpression* : *AdditiveExpression* - *MultiplicativeExpression* is evaluated as follows:

- 1. Evaluate AdditiveExpression.
- 2. Call GetValue(Result(1)).
- 3. Evaluate MultiplicativeExpression.
- 4. Call GetValue(Result(3)).
- 5. Call ToNumber(Result(2)).
- 6. Call ToNumber(Result(4)).
- 7. Apply the subtraction operation to Result(5) and Result(6). See the note below (11.6.3).
- 8. Return Result(7).

12 January 2009

**Deleted:** go to step 12. (Note that this step differs from step 3 in the comparison algorithm for the relational operators, by using or instead of and.)

Deleted: <#>Call ToString(Result(5)).¶ <#>Call ToString(Result(6)).¶ <#>Concatenate Result(12) followed by Result(13).¶ <#>Return Result(14).¶

#### 11.6.3 Applying the Additive Operators (+, - ) to Numbers

The + operator performs addition when applied to two operands of numeric type, producing the sum of the operands. The - operator performs subtraction, producing the difference of two numeric operands.

Addition is a commutative operation, but not always associative.

The result of an addition is determined using the rules of IEEE 754 double-precision arithmetic:

If either operand is NaN, the result is NaN.

The sum of two infinities of opposite sign is NaN.

The sum of two infinities of the same sign is the infinity of that sign.

The sum of an infinity and a finite value is equal to the infinite operand.

The sum of two negative zeros is -0. The sum of two positive zeros, or of two zeros of opposite sign, is +0

The sum of a zero and a nonzero finite value is equal to the nonzero operand.

The sum of two nonzero finite values of the same magnitude and opposite sign is +0.

In the remaining cases, where neither an infinity, nor a zero, nor NaN is involved, and the operands have the same sign or have different magnitudes, the sum is computed and rounded to the nearest representable value using IEEE 754 round-to-nearest mode. If the magnitude is too large to represent, the operation overflows and the result is then an infinity of appropriate sign. The ECMAScript language requires support of gradual underflow as defined by IEEE 754.

The - operator performs subtraction when applied to two operands of numeric type, producing the difference of its operands; the left operand is the minuend and the right operand is the subtrahend. Given numeric operands a and b, it is always the case that a-b produces the same result as a + (-b).

#### 11.7 **Bitwise Shift Operators**

### Syntax

ShiftExpression :

AdditiveExpression

ShiftExpression << AdditiveExpression ShiftExpression >> AdditiveExpression ShiftExpression >>> AdditiveExpression

### 11.7.1 The Left Shift Operator ( << )

Performs a bitwise left shift operation on the left operand by the amount specified by the right operand.

The production *ShiftExpression* : *ShiftExpression* << *AdditiveExpression* is evaluated as follows:

- 1. Evaluate ShiftExpression.
- 2. Call GetValue(Result(1)).
- Evaluate AdditiveExpression.
   Call GetValue(Result(3)).
- 5. Call ToInt32(Result(2)).
- Call ToUint32(Result(4)) 6.
- 7. Mask out all but the least significant 5 bits of Result(6), that is, compute Result(6) & 0x1F.
- 8. Left shift Result(5) by Result(7) bits. The result is a signed 32 bit integer.
- 9. Return Result(8).

#### 11.7.2 The Signed Right Shift Operator ( >> )

Performs a sign-filling bitwise right shift operation on the left operand by the amount specified by the right operand.

The production *ShiftExpression* : *ShiftExpression* >> *AdditiveExpression* is evaluated as follows:

- 1. Evaluate ShiftExpression.
- 2. Call GetValue(Result(1)).
- 3. Evaluate AdditiveExpression.
- 4. Call GetValue(Result(3)).

- 66 -
- 5. Call ToInt32(Result(2)).
- Call ToUint32(Result(4)). 6.
- Mask out all but the least significant 5 bits of Result(6), that is, compute Result(6) & 0x1F. 7
- 8. Perform sign-extending right shift of Result(5) by Result(7) bits. The most significant bit is
- propagated. The result is a signed 32 bit integer.
- 9. Return Result(8).

#### 11.7.3 The Unsigned Right Shift Operator ( >>> )

Performs a zero-filling bitwise right shift operation on the left operand by the amount specified by the right operand.

The production *ShiftExpression* : *ShiftExpression* >>> *AdditiveExpression* is evaluated as follows:

- 1. Evaluate ShiftExpression.
- Call GetValue(Result(1)). 2.
- 3. Evaluate AdditiveExpression.
- Call GetValue(Result(3)). 4
- Call ToUint32(Result(2)). 5.
- Call ToUint32(Result(4)). 6.
- 7.
- Mask out all but the least significant 5 bits of Result(6), that is, compute Result(6) & 0x1F. Perform zero-filling right shift of Result(5) by Result(7) bits. Vacated bits are filled with zero. The 8.
- result is an unsigned 32 bit integer.

## 9. Return Result(8).

#### <u>11.8</u> **Relational Operators**

## Syntax

RelationalExpression:

ShiftExpression

RelationalExpression < ShiftExpression *RelationalExpression* > *ShiftExpression* 

RelationalExpression <= ShiftExpression

*RelationalExpression* >= *ShiftExpression* 

RelationalExpression instanceof ShiftExpression RelationalExpression in ShiftExpression

RelationalExpressionNoIn:

ShiftExpression *RelationalExpressionNoIn* < *ShiftExpression RelationalExpressionNoIn* > *ShiftExpression* RelationalExpressionNoIn <= ShiftExpression RelationalExpressionNoIn >= ShiftExpression RelationalExpressionNoIn instanceof ShiftExpression

### NOTE

The 'NoIn' variants are needed to avoid confusing the in operator in a relational expression with the in operator in a for statement.

### Semantics

The result of evaluating a relational operator is always of type Boolean, reflecting whether the relationship named by the operator holds between its two operands.

The RelationalExpressionNoIn productions are evaluated in the same manner as the RelationalExpression productions except that the contained RelationalExpressionNoIn is evaluated instead of the contained RelationalExpression.

#### 11.8.1 The Less-than Operator ( < )

The production *RelationalExpression* : *RelationalExpression* < *ShiftExpression* is evaluated as follows:

1. Evaluate RelationalExpression.

12 January 2009

Deleted: 11.4

- 67 -2. Call GetValue(Result(1)). Evaluate ShiftExpression. 3 Call GetValue(Result(3)). 4 Perform the comparison  $\text{Result}(2) \leq \text{Result}(4)$ . (see 11.8.5) 5 6. If Result(<u>6</u>) is **undefined**, return **false**. Otherwise, return Result(<u>6</u>). Deleted: 5 Deleted: 5 11.8.2 The Greater-than Operator (>) The production *RelationalExpression* : *RelationalExpression* > *ShiftExpression* is evaluated as follows: Evaluate RelationalExpression. 1. 2 Call GetValue(Result(1)). 3 Evaluate ShiftExpression. 4. Call GetValue(Result(3)). 5. Perform the comparison Result(4) < Result(2) with LeftFirst equal to false. (see 11.8.5). If Result(6) is undefined, return false. Otherwise, return Result(6). Deleted: 5 Deleted: 5 11.8.3 The Less-than-or-equal Operator ( <= ) The production *RelationalExpression* : *RelationalExpression* <= *ShiftExpression* is evaluated as follows: Evaluate RelationalExpression. 2 Call GetValue(Result(1)). Evaluate ShiftExpression. 3. 4. Call GetValue(Result(3)). Perform the comparison Result(4) < Result(2) with LeftFirst equal to false. (see 11.8.5). 5 If Result(<u>6</u>) is true or undefined, return false. Otherwise, return true. 6. Deleted: 5 11.8.4 The Greater-than-or-equal Operator ( >= ) The production Relational Expression : Relational Expression >= Shift Expression is evaluated as follows:Evaluate RelationalExpression. 1. 2. Call GetValue(Result(1)). Evaluate ShiftExpression. 3 Call GetValue(Result(3)). 4 Perform the comparison Result(2) < Result(4). (see 11.8.5). 5 If Result(6) is true or undefined, return false. Otherwise, return true. 6. Deleted: 5 11.8.5 The Abstract Relational Comparison Algorithm The comparison x < y, where x and y are values, produces true, false, or undefined (which indicates that at least one operand is NaN). In addition to x and y the algorithm takes a boolean flag named *LeftFirst* as a parameter. The flag is used to control the order in which operations with potentially visible side effects are performed upon x and y. It is necessary because ECMAScript specifies left to right evaluation of Deleted: Call expressions. The default value of *LeftFirst* is **true** and indicates that the *x* parameter corresponds to an expression that occurs to the left of the *y* parameters corresponding expression. If *LeftFirst* is **false**, the Deleted: Call Comment [pL7]: See Deviations doc item 2.8 reverse is the case and operations must be performed upon y before x. Such a comparison is performed as follows: Deleted: Result(1) If the LeftFirst flag is true, then Deleted: and a. Let *px* be the result of calling ToPrimitive(*x*, hint Number). Deleted: Result(2) Let py be the result of calling ToPrimitive(y, hint Number). b Deleted: Call Else the order of evaluation needs to be reversed to preserve left to right evaluation Deleted: Result(1) Let *py* be the result of calling ToPrimitive(*y*, hint Number). Let px be the result of calling ToPrimitive(x, hint Number). Deleted: Call ToNumber 3. If Type(<u>px</u>) is String or Type(<u>py</u>) is String, go to step 16. (Note that this step differs from step 7 in Deleted: Result(2) the algorithm for the addition operator + in using and instead of or.) Deleted: Result(4) Let nx be the result of calling ToNumber(px). Because of px and py are primitive values evaluation order is not important. Deleted: Result(5) Let ny be the result of calling ToNumber(py). 5 Deleted: Result(4) If <u>nx</u> is NaN, return undefined. 6. Deleted: Result(5) If <u>ny</u> is NaN, return undefined. 7. 8. If <u>nx</u> and <u>ny</u> are the same number value, return false. Deleted: Result(4) 9. If  $\underline{nx}$  is +0 and  $\underline{ny}$  is -0, return false. Deleted: Result(5)

- 10. If  $\underline{nx}$  is  $-\mathbf{0}$  and  $\underline{ny}$  is  $+\mathbf{0}$ , return false.
- 11. If  $\underline{nx}$  is  $+\infty$ , return false.
- 12. If <u>*ny*</u> is +∞, return **true**.
- 13. If  $\underline{ny}$  is  $-\infty$ , return false.
- 14. If  $\underline{nx}$  is  $-\infty$ , return true.
- 15. If the mathematical value of  $\underline{nx}$  is less than the mathematical value of  $\underline{ny}_{\underline{r}}$ -note that these mathematical values are both finite and not both zero—return **true**. Otherwise, return **false**.

- 68 -

- 16. If py is a prefix of px, return false. (A string value p is a prefix of string value q if q can be the result of concatenating p and some other string r. Note that any string is a prefix of itself, because r may be the empty string.)
- 17. If <u>px</u> is a prefix of <u>py</u>, return **true**.
- 18. Let k be the smallest nonnegative integer such that the character at position k within px is different from the character at position k within py. (There must be such a k, for neither string is a prefix of the other.)
- 19. Let m be the integer that is the <u>code unit</u> value for the character at position k within <u>px</u>.
- 20. Let *n* be the integer that is the <u>code unit</u> value for the character at position k within <u>py</u>.
- 21. If m < n, return **true**. Otherwise, return **false**.

### NOTE

The comparison of strings uses a simple lexicographic ordering on sequences of <u>code unit</u> value values. There is no attempt to use the more complex, semantically oriented definitions of character or string equality and collating order defined in the Unicode specification. Therefore strings that are canonically equal according to the Unicode standard could test as unequal. In effect this algorithm assumes that both strings are already in normalised form.

### 11.8.6 The instance of operator

The production *RelationalExpression*: *RelationalExpression* **instanceof** *ShiftExpression* is evaluated as follows:

- 1. Evaluate RelationalExpression.
- 2. Call GetValue(Result(1)).
- 3. Evaluate *ShiftExpression*.
- 4. Call GetValue(Result(3)).
- 5. If Result(4) is not an object, throw a **TypeError** exception.
- 6. If Result(4) does not have a [[HasInstance]] method, throw a TypeError exception.
  7. Call the [[HasInstance]] method of Result(4) with parameter Result(2).
- 8. Return Result(7).

## 11.8.7 The in operator

The production RelationalExpression : RelationalExpression in ShiftExpression is evaluated as follows:

- 1. Evaluate RelationalExpression.
- Call GetValue(Result(1)).
- 3. Evaluate ShiftExpression.
- 4. Call GetValue(Result(3)).
- 5. If Result(4) is not an object, throw a TypeError exception.
- 6. Call ToString(Result(2)).
- 7. Call the [[HasProperty]] method of Result(4) with parameter Result(6).
- 8. Return Result(7).

### 11.9 Equality Operators

### Syntax

- EqualityExpression :
  - RelationalExpression
    - EqualityExpression == RelationalExpression
    - $Equality Expression \ != Relational Expression$
    - EqualityExpression === RelationalExpression

EqualityExpression !== RelationalExpression

Deleted: Result(4)
Deleted: Result(5)
Deleted: Result(4)
Deleted: Result(5)
Deleted: Result(5)
Deleted: Result(4)
Deleted: Result(4)
Deleted: Result(5)
Deleted: Result(2)
Deleted: Result(1)
Deleted: Result(1)
Deleted: Result(2)
Deleted: Result(1)
Deleted: Result(2)
Deleted: code point
Deleted: Result(1)
Deleted: code point
Deleted: Result(2)
Deleted: code point

EqualityExpressionNoIn :

RelationalExpressionNoIn EqualityExpressionNoIn == RelationalExpressionNoIn EqualityExpressionNoIn != RelationalExpressionNoIn EqualityExpressionNoIn === RelationalExpressionNoIn EqualityExpressionNoIn !== RelationalExpressionNoIn

### Semantics

The result of evaluating an equality operator is always of type Boolean, reflecting whether the relationship named by the operator holds between its two operands.

- 69 -

The *EqualityExpressionNoIn* productions are evaluated in the same manner as the *EqualityExpression* productions except that the contained *EqualityExpressionNoIn* and *RelationalExpressionNoIn* are evaluated instead of the contained *EqualityExpression* and *RelationalExpression*, respectively.

## 11.9.1 The Equals Operator ( == )

The production *EqualityExpression* : *EqualityExpression* == *RelationalExpression* is evaluated as follows:

- 1. Evaluate EqualityExpression.
- 2. Call GetValue(Result(1)).
- 3. Evaluate RelationalExpression.
- 4. Call GetValue(Result(3)).
- 5. Perform the comparison Result(4) == Result(2). (see 11.9.3).
   6. Return Result(5).

### 0. **Heta**in Heban(6).

# 11.9.2 The Does-not-equals Operator ( != )

The production *EqualityExpression* : *EqualityExpression* != *RelationalExpression* is evaluated as follows:

- 1. Evaluate EqualityExpression.
- Call GetValue(Result(1)).
- 3. Evaluate RelationalExpression.
- 4. Call GetValue(Result(3)).
- 5. Perform the comparison Result(4) == Result(2). (see 11.9.3).
- 6. If Result(5) is true, return false. Otherwise, return true.

### 11.9.3 The Abstract Equality Comparison Algorithm

The comparison x = y, where x and y are values, produces **true** or **false**. Such a comparison is performed as follows:

- 1. If Type(x) is different from Type(y), go to step 14.
- 2. If Type(x) is Undefined, return true.
- 3. If Type(x) is Null, return true.
- 4. If Type(x) is not Number, go to step 11.
- 5. If x is NaN, return false.
- 6. If y is NaN, return false.
- 7. If x is the same number value as y, return **true**.
- 8. If x is +0 and y is -0, return true.
- 9. If x is -0 and y is +0, return true.
- 10. Return false.
- 11. If Type(x) is String, then return **true** if x and y are exactly the same sequence of characters (same length and same characters in corresponding positions). Otherwise, return **false**.
- 12. If Type(x) is Boolean, return true if x and y are both true or both false. Otherwise, return false.
- 13. Return true if x and y refer to the same object. Otherwise, return false.
- 14. If x is **null** and y is **undefined**, return **true**.
- 15. If x is **undefined** and y is **null**, return **true**.
- 16. If Type(x) is Number and Type(y) is String,
- return the result of the comparison x == ToNumber(y).

12 January 2009

**Deleted:** or if they refer to objects joined to each other (see 13.1.2)

- 17. If Type(x) is String and Type(y) is Number,
- return the result of the comparison ToNumber(x) == y.
- 18. If Type(x) is Boolean, return the result of the comparison ToNumber(x) == y.
- 19. If Type(y) is Boolean, return the result of the comparison x == ToNumber(y).
- 20. If Type(x) is either String or Number and Type(y) is Object, return the result of the comparison x == ToPrimitive(y).
- If Type(x) is Object and Type(y) is either String or Number, return the result of the comparison ToPrimitive(x) == y.
- 22. Return false.
- NOTE

1

Given the above definition of equality:

String comparison can be forced by: "" + a == "" + b.

Numeric comparison can be forced by:  $\mathbf{a} - \mathbf{0} == \mathbf{b} - \mathbf{0}$ .

Boolean comparison can be forced by: !a == !b.

The equality operators maintain the following invariants:

A != B is equivalent to ! (A == B).

### A == B is equivalent to B == A, except in the order of evaluation of A and B.

The equality operator is not always transitive. For example, there might be two distinct String objects, each representing the same string value; each String object would be considered equal to the string value by the == operator, but the two String objects would not be equal to each other.

Comparison of strings uses a simple equality test on sequences of <u>code unit</u> value values. There is no attempt to use the more complex, semantically oriented definitions of character or string equality and collating order defined in the Unicode 2.0 specification. Therefore strings that are canonically equal according to the Unicode standard could test as unequal. In effect this algorithm assumes that both strings are already in normalised form.

## 11.9.4 The Strict Equals Operator ( === )

The production *EqualityExpression* : *EqualityExpression* === *RelationalExpression* is evaluated as follows:

- 1. Evaluate EqualityExpression.
- 2. Call GetValue(Result(1)).
- 3. Evaluate RelationalExpression.
- 4. Call GetValue(Result(3)).
- 5. Perform the comparison Result(4) === Result(2). (See below.)
- 6. Return Result(5).

## 11.9.5 The Strict Does-not-equal Operator ( !== )

The production *EqualityExpression* : *EqualityExpression* !== *RelationalExpression* is evaluated as follows:

- 1. Evaluate EqualityExpression.
- 2. Call GetValue(Result(1)).
- 3. Evaluate RelationalExpression.
- 4. Call GetValue(Result(3)).
- 5. Perform the comparison Result(4) === Result(2). (See below.)
- 6. If Result(5) is true, return false. Otherwise, return true.

### 11.9.6 The Strict Equality Comparison Algorithm

The comparison x == y, where x and y are values, produces **true** or **false**. Such a comparison is performed as follows:

- 1. If Type(x) is different from Type(y), return **false**.
- 2. If Type(x) is Undefined, return true.
- 3. If Type(x) is Null, return **true**.

12 January 2009

Deleted: code point

- 4. If Type(x) is not Number, go to step 11.
- 5. If x is NaN, return false.
- 6. If y is NaN, return false.
- 7. If x is the same number value as y, return **true**.
- 8. If x is +0 and y is -0, return **true**.
- 9. If x is -0 and y is +0, return **true**.
- 10. Return false.
- 11. If Type(x) is String, then return **true** if x and y are exactly the same sequence of characters (same length and same characters in corresponding positions); otherwise, return **false**.

- 71 -

- 12. If Type(x) is Boolean, return true if x and y are both true or both false; otherwise, return false. 13. Return true if x and y refer to the same object. Otherwise, return false.
- <u>13.</u> Keturn **u ue** in x and y refer to the same object

# **11.10** Binary Bitwise Operators

## Syntax

## BitwiseANDExpression :

EqualityExpression BitwiseANDExpression & EqualityExpression

## BitwiseANDExpressionNoIn:

EqualityExpressionNoIn BitwiseANDExpressionNoIn & EqualityExpressionNoIn

# BitwiseXORExpression :

BitwiseANDExpression BitwiseXORExpression ^ BitwiseANDExpression

### BitwiseXORExpressionNoIn : BitwiseANDExpressionNoIn

BitwiseXORExpressionNoIn ^ BitwiseANDExpressionNoIn

## BitwiseORExpression :

BitwiseXORExpression BitwiseORExpression | BitwiseXORExpression

## BitwiseORExpressionNoIn :

BitwiseXORExpressionNoIn BitwiseORExpressionNoIn | BitwiseXORExpressionNoIn

## Semantics

The production A : A @ B, where @ is one of the bitwise operators in the productions above, is evaluated as follows:

- 1. Evaluate A.
- 2. Call GetValue(Result(1)).
- 3. Evaluate *B*.
- 4. Call GetValue(Result(3)).
- 5. Call ToInt32(Result(2)).
- 6. Call ToInt32(Result(4)).
- 7. Apply the bitwise operator @ to Result(5) and Result(6). The result is a signed 32 bit integer.

# 8. Return Result(7).

## 11.11 Binary Logical Operators

## Syntax

LogicalANDExpression : BitwiseORExpression LogicalANDExpression & BitwiseORExpression

12 January 2009

**Deleted:** or if they refer to objects joined to each other (see 13.1.2) **Deleted:** <#>¶ - 72 -

LogicalANDExpressionNoIn : BitwiseORExpressionNoIn LogicalANDExpressionNoIn && BitwiseORExpressionNoIn

## Logical ORE x pression:

LogicalANDExpression LogicalORExpression || LogicalANDExpression

## Logical OR Expression No In:

LogicalANDExpressionNoIn LogicalORExpressionNoIn || LogicalANDExpressionNoIn

Semantics

The production *LogicalANDExpression* : *LogicalANDExpression* **&&** *BitwiseORExpression* is evaluated as follows:

- 1. Evaluate LogicalANDExpression.
- 2. Call GetValue(Result(1)).
- 3. Call ToBoolean(Result(2)).
- 4. If Result(3) is false, return Result(2).
- 5. Evaluate BitwiseORExpression.
- 6. Call GetValue(Result(5)).
- 7. Return Result(6).

The production *LogicalORExpression* : *LogicalORExpression* || *LogicalANDExpression* is evaluated as follows:

- 1. Evaluate LogicalORExpression.
- 2. Call GetValue(Result(1)).
- 3. Call ToBoolean(Result(2)).
- 4. If Result(3) is true, return Result(2).
- 5. Evaluate LogicalANDExpression.
- 6. Call GetValue(Result(5)).
- 7. Return Result(6).

The LogicalANDExpressionNoIn and LogicalORExpressionNoIn productions are evaluated in the same manner as the LogicalANDExpression and LogicalORExpression productions except that the contained LogicalANDExpressionNoIn, BitwiseORExpressionNoIn and LogicalORExpressionNoIn are evaluated instead of the contained LogicalANDExpression, BitwiseORExpression and LogicalORExpression, respectively.

NOTE

The value produced by a **55** or || operator is not necessarily of type Boolean. The value produced will always be the value of one of the two operand expressions.

## 11.12 Conditional Operator (?:)

### Syntax

Conditional Expression:

LogicalORExpression LogicalORExpression ? AssignmentExpression : AssignmentExpression

ConditionalExpressionNoIn :

LogicalORExpressionNoIn LogicalORExpressionNoIn ? AssignmentExpression : AssignmentExpressionNoIn

### Semantics

The production *ConditionalExpression* : *LogicalORExpression* ? *AssignmentExpression* : *AssignmentExpression* is evaluated as follows:

- Evaluate LogicalORExpression. 1.
- Call GetValue(Result(1)). 2.
- 3. Call ToBoolean(Result(2)).
- If Result(3) is **false**, go to step 8. 4
- Evaluate the first AssignmentExpression. 5.
- 6. Call GetValue(Result(5)).
- 7. Return Result(6).
- 8. Evaluate the second AssignmentExpression.
- 9 Call GetValue(Result(8)).
- 10. Return Result(9).

The ConditionalExpressionNoIn production is evaluated in the same manner as the ConditionalExpression production except that the contained LogicalORExpressionNoln, AssignmentExpression and AssignmentExpressionNoln are evaluated instead of the contained LogicalORExpression, first AssignmentExpression and second AssignmentExpression, respectively.

### NOTE

The grammar for a ConditionalExpression in ECMAScript is a little bit different from that in C and Java, which each allow the second subexpression to be an Expression but restrict the third expression to be a ConditionalExpression. The motivation for this difference in ECMAScript is to allow an assignment expression to be governed by either arm of a conditional and to eliminate the confusing and fairly useless case of a comma expression as the centre expression.

#### 11.13 **Assignment Operators**

### Syntax

### AssignmentExpression:

ConditionalExpression

AssignmentExpressionNoIn:

ConditionalExpressionNoIn LeftHandSideExpression AssignmentOperator AssignmentExpressionNoIn

AssignmentOperator : one of \*= =

<<= >>>= |=

## Semantics

The AssignmentExpressionNoIn productions are evaluated in the same manner as the AssignmentExpression productions except that the contained ConditionalExpressionNoIn and AssignmentExpressionNoIn are evaluated instead of the contained ConditionalExpression and AssignmentExpression, respectively.

### 11.13.1 Simple Assignment ( = )

/=

The production AssignmentExpression : LeftHandSideExpression = AssignmentExpression is evaluated as follows:

1. Evaluate LeftHandSideExpression.

응=

- 2. Evaluate AssignmentExpression.
- 3. Call GetValue(Result(2)).
- 4. Call PutValue(Result(1), Result(3)).
- 5. Return Result(3).

### NOTE

When a simple assignment occurs within strict mode code, its LeftHandSide must not evaluate to an unresolvable reference. If it does a **ReferenceError** exception is thrown upon assignment. The LeftHandSide also may not be a reference to a property with the attribute value {[[Writable]]: false} nor to a non-existent property of an object whose [[Extensible]] property has the value false. In these cases a TypeError exception is thrown.

12 January 2009

### - 73 -

LeftHandSideExpression AssignmentOperator AssignmentExpression

## 11.13.2 Compound Assignment ( op= )

The production AssignmentExpression : LeftHandSideExpression @ = AssignmentExpression, where @ represents one of the operators indicated above, is evaluated as follows:

- 1. Evaluate LeftHandSideExpression.
- 2. Call GetValue(Result(1)).
- 3. Evaluate AssignmentExpression.
- 4. Call GetValue(Result(3)).
- 5. Apply operator @ to Result(2) and Result(4).
- 6. Call PutValue(Result(1), Result(5)).
- 7. Return Result(5).

### 11.13.2.1 Strict Mode Restrictions

### The same restrictions apply as specified in 11.13.1.1.

### 11.14 Comma Operator (,)

## Syntax

Expression : AssignmentExpression Expression , AssignmentExpression

ExpressionNoIn : AssignmentExpressionNoIn

ExpressionNoIn , AssignmentExpressionNoIn

### Semantics

The production Expression : Expression , AssignmentExpression is evaluated as follows:

- 1. Evaluate Expression.
- 2. Call GetValue(Result(1)).
- 3. Evaluate AssignmentExpression.
- Call GetValue(Result(3)).
   Return Result(4).
- 5. Return Result(4).

The *ExpressionNoIn* production is evaluated in the same manner as the *Expression* production except that the contained *ExpressionNoIn* and *AssignmentExpressionNoIn* are evaluated instead of the contained *Expression* and *AssignmentExpression*, respectively.

12 January 2009

### - 74 -

### 12 Statements Syntax

Statement :

Block VariableStatement EmptyStatement ExpressionStatement IfStatement IterationStatement ContinueStatement BreakStatement ReturnStatement WithStatement LabelledStatement SwitchStatement ThrowStatement **TryStatement** DebuggerStatement

### Semantics

A Statement can be part of a LabelledStatement, which itself can be part of a LabelledStatement, and so on. The labels introduced this way are collectively referred to as the "current label set" when describing the semantics of individual statements. A LabelledStatement has no semantic meaning other than the introduction of a label to a label set. The label set of an IterationStatement or a SwitchStatement initially contains the single element empty. The label set of any other statement is initially empty.

### Note:

TBD: Implementations have been known to support *FunctionDeclaration* in a *Statement*; however there is no uniform support. It is impossible to reconcile their differing semantics, and hence this specification excludes their possibility.

#### 12.1 Block

Syntax

Block :

```
{ StatementList<sub>opt</sub> }
```

StatementList : Statement

StatementList Statement

### Semantics

The production *Block* : { } is evaluated as follows:

## 1. Return (normal, empty, empty).

The production *Block* : { *StatementList* } is evaluated as follows:

- 1. Evaluate StatementList.
- Return Result(1). 2

The production *StatementList* : *Statement* is evaluated as follows:

Evaluate Statement. 1

- If an exception was thrown, return (throw, V, empty) where V is the exception. (Execution now 2 proceeds as if no exception were thrown.) Return Result(1).
- 3.

The production StatementList: StatementList Statement is evaluated as follows:

12 January 2009

- 75 -

- 1. Evaluate StatementList.
- 2. If Result(1) is an abrupt completion, return Result(1).
- 3. Evaluate Statement.
- 4. If an exception was thrown, return (throw, V, empty) where V is the exception. (Execution now proceeds as if no exception were thrown.)
- 5. If Result(3).value is **empty**, let V = Result(1).value, otherwise let V = Result(3).value.
- 6. Return (Result(3).type, V, Result(3).target).

## 12.2 Variable statement

### Syntax

## VariableStatement :

var VariableDeclarationList ;

VariableDeclarationList : VariableDeclaration VariableDeclarationList , VariableDeclaration

VariableDeclarationListNoIn :

VariableDeclarationNoIn VariableDeclarationListNoIn , VariableDeclarationNoIn

VariableDeclaration : Identifier Initialiser<sub>opt</sub>

VariableDeclarationNoIn : Identifier InitialiserNoIn<sub>opt</sub>

Initialiser :

I

= AssignmentExpression

InitialiserNoIn :

= AssignmentExpressionNoIn

### Description

A variable statement declares variables that are created as defined in section 10.6. Variables are initialised to undefined when created. A variable with an *Initialiser* is assigned the value of its *AssignmentExpression* when the *VariableStatement* is executed, not when the variable is created.

### Semantics

The production VariableStatement : var VariableDeclarationList ; is evaluated as follows:

1. Evaluate VariableDeclarationList.

2. Return (normal, empty, empty).

The production VariableDeclarationList :VariableDeclaration is evaluated as follows:

1. Evaluate VariableDeclaration.

The production *VariableDeclarationList* : *VariableDeclarationList* , *VariableDeclaration* is evaluated as follows:

1. Evaluate VariableDeclarationList.

2. Evaluate VariableDeclaration.

The production VariableDeclaration : Identifier is evaluated as follows:

1. Return a string value containing the same sequence of characters as in the Identifier.

The production VariableDeclaration : Identifier Initialiser is evaluated as follows:

12 January 2009

### Deleted: If the

**Deleted:** occurs inside a *FunctionDeclaration*, the variables are defined with function-local scope in that function, as described in s10.1.3. Otherwise, they are defined with global scope (that is, they are created as members of the global object, as described in 10.1.3) using property attributes { DontDelete }. Variables are created when the execution scope is entered. A *Block* does not define a new execution scope. Only *Program* and *FunctionDeclaration* produce a new scope. Variables

- 76 -

- 1. Jf the VariableDeclaration occurs in strict mode code, let strict be true, otherwise let strict be false.
- 2. Let *rhs* be the result of evaluating *Initialiser*.
- 3. Let value be GetValue(*rhs*).
- 4. Call the SetMutableBinding(N,V,S) concrete method of the execution context's VariableEnvironment
- bassing the Identifer, value, and strict as arguments,
- 5. Return a string value containing the same sequence of characters as in the Identifier.

The production *Initialiser* : = *AssignmentExpression* is evaluated as follows:

1. Evaluate AssignmentExpression.

2. Return Result(1).

The VariableDeclarationListNoIn, VariableDeclarationNoIn and InitialiserNoIn productions are evaluated in the same manner as the VariableDeclarationList, VariableDeclaration and Initialiser productions except that the contained VariableDeclarationListNoIn, VariableDeclarationNoIn, InitialiserNoIn and AssignmentExpressionNoIn are evaluated instead of the contained VariableDeclarationList, VariableDeclaration, Initialiser and AssignmentExpression, respectively.

#### 12.3 **Empty Statement**

### Syntax

EmptyStatement : ;

### Semantics

The production *EmptyStatement* : ; is evaluated as follows:

1. Return (normal, empty, empty)

#### 12.4 **Expression Statement**

### Syntax

ExpressionStatement :

[lookahead ∉ {{, function}] Expression ;

Note that an ExpressionStatement cannot start with an opening curly brace because that might make it ambiguous with a Block. Also, an ExpressionStatement cannot start with the function keyword because that might make it ambiguous with a FunctionDeclaration.

### Semantics

The production *ExpressionStatement* : [lookahead  $\notin \{\{, function\}\}$ ] *Expression*; is evaluated as follows:

- Evaluate Expression.
   Call GetValue(Result(1)).
   Return (normal, Result(2), empty).

#### 12.5 The if Statement

# Syntax

IfStatement :

- if (Expression) Statement else Statement
  - if (Expression) Statement

Each else for which the choice of associated if is ambiguous shall be associated with the nearest possible if that would otherwise have no corresponding else.

### Semantics

The production IfStatement : if ( Expression ) Statement else Statement is evaluated as follows:

1. Evaluate Expression.

<b>Deleted:</b> Evaluate <i>Identifier</i> as described in 11.1.2.
Deleted: Evaluate
Deleted: Call
Deleted: Result(2)
Deleted: Call PutValue(Result(1), Result(3))

- 2. Call GetValue(Result(1)).
- Call ToBoolean(Result(2)). 3.
- If Result(3) is false, go to step 7. 4.
- 5. Evaluate the first Statement.
- 6. Return Result(5).
- Evaluate the second Statement. 7
- 8. Return Result(7).

The production IfStatement : if ( Expression ) Statement is evaluated as follows:

- 1. Evaluate Expression.
- Call GetValue(Result(1)). 2
- Call ToBoolean(Result(2)). 3.
- 4. If Result(3) is false, return (normal, empty, empty).
- 5. Evaluate Statement.
- 6. Return Result(5).

#### Strict Mode Restrictions 12.5.1

In strict mode code a Statement that is part of an IfStatement production may not be a VariableStatement nor may it be a *LabelledStatment* whose *Statement* production is a *VariableStatment*. The *LabelledStatement* restriction also applies if such an *VariableStatment* is preceded by multiple labels.

#### 12.6 **Iteration Statements**

An iteration statement consists of a header (which consists of a keyword and a parenthesised control construct) and a body (which consists of a Statement).

### Syntax

IterationStatement :

- do Statement while (Expression);
- while (Expression) Statement
- for  $(ExpressionNoIn_{opt}; Expression_{opt}; Expression_{opt})$  Statement
- for (var VariableDeclarationListNoln; Expressionopt; Expressionopt) Statement
- for (LeftHandSideExpression in Expression) Statement
- for (var VariableDeclarationNoIn in Expression) Statement

### **Strict Mode Restrictions**

A Statement that is an element of an IterationStatement production may not be a VariableStatement nor may it be a LabelledStatement whose Statement production is a VariableStatement. The LabelledStatement restriction also applies if such an VariableStatement is preceded by multiple labels.

#### 12.6.1 The do-while Statement

The production do Statement while (Expression); is evaluated as follows:

- 1. Let V = empty.
- 2. Evaluate Statement.
- 3. If Result(2).value is not **empty**, let *V* = Result(2).value.
- If Result(2).type is continue and Result(2).target is in the current label set, go to step 7. 4
- 5. If Result(2).type is **break** and Result(2).target is in the current label set, return (**normal**, *V*, **empty**).
- 6. If Result(2) is an abrupt completion, return Result(2).
- Evaluate Expression. 7.
- 8 Call GetValue(Result(7)).
- 9. Call ToBoolean(Result(8)).
- 10. If Result(9) is true, go to step 2.
- 11. Return (normal, V, empty);

#### 12.6.2 The while statement

The production IterationStatement : while (Expression) Statement is evaluated as follows:

- 1. Let V = empty.
- 2. Evaluate Expression.

12 January 2009

- 78 -

- 79 -3. Call GetValue(Result(2)). 4. Call ToBoolean(Result(3)). 5. If Result(4) is false, return (normal, V, empty). 6. Evaluate Statement. 7. If Result(6).value is not **empty**, let *V* = Result(6).value. 8. If Result(6).type is continue and Result(6).target is in the current label set, go to 2. 9. If Result(6).type is break and Result(6).target is in the current label set, return (normal, V, empty). 10. If Result(6) is an abrupt completion, return Result(6). 11. Go to step 2. 12.6.3 The for Statement The production IterationStatement : for (ExpressionNoInopt ; Expressionopt ; Expressionopt) Statement is evaluated as follows: 1. If *ExpressionNoIn*, is not present, go to step 4. Deleted: the first Expression 2. Evaluate ExpressionNoIn. 3. Call GetValue(Result(2)). (This value is not used.) 4 Let V = empty. 5. If the first *Expression* is not present, go to step 10. 6. Evaluate the first Expression. 7. Call GetValue(Result(6)). 8. Call ToBoolean(Result(7)). 9. If Result(8) is false, go to step 19. 10. Evaluate Statement. 11. If Result(10).value is not **empty**, let V = Result(10).value 12. If Result(10).type is break and Result(10).target is in the current label set, go to step 19.
13. If Result(10).type is continue and Result(10).target is in the current label set, go to step 15. 14. If Result(10) is an abrupt completion, return Result(10). 15. If the second Expression is not present, go to step 5 16. Evaluate the second Expression. 17. Call GetValue(Result(16). (This value is not used.) 18. Go to step 5. 19. Return (normal, V, empty). The production IterationStatement : for ( var VariableDeclarationListNoIn ; Expression<sub>opt</sub> ; *Expression*<sub>opt</sub> ) *Statement* is evaluated as follows: 1. Evaluate VariableDeclarationListNoIn. Let V = empty. If the first *Expression* is not present, go to step 8. 3. 4. Evaluate the first Expression. 5. Call GetValue(Result(4)). 6. Call ToBoolean(Result(5)). 7. If Result(6) is **false**, go to step  $\frac{17}{17}$ . Deleted: 14 8. Evaluate Statement. 9. If Result(8).value is not **empty**, let V = Result(8).value. 10. If Result(8) type is break and Result(8) target is in the current label set, go to step 17. 11. If Result(8).type is continue and Result(8).target is in the current label set, go to step 13. 12. If Result(8) is an abrupt completion, return Result(8). 13. If the second *Expression* is not present, go to step 3. 14. Evaluate the second Expression. 15. Call GetValue(Result(14)). (This value is not used.) 16. Go to step 3. 17. Return (normal, V, empty). 12.6.4 The for-in Statement The production IterationStatement : for ( LeftHandSideExpression in Expression ) Statement is evaluated as follows:

- 80 -	
1. Evaluate the <i>Expression</i> .	
2. Call GetValue(Result(1)).	
3. If Result(2) is null or undefined, return (normal, V, empty).	
4. Call ToObject(Result(2)).	
5. Let $V = \text{empty}$ .	
6. Get the name of the next property of Result( <u>4</u> ) <u>whose [[Enumerable]] attribute is true</u> . If there is no such property, go to step <u>15</u> .	Deleted: 3
<ol> <li>7. Evaluate the LeftHandSideExpression ( it may be evaluated repeatedly).</li> </ol>	<b>Deleted:</b> that doesn't have the DontEnum attribute
8. Call PutValue(Result( $\delta$ ), Result( $\frac{1}{2}$ )).	Deleted: 14
9. Evaluate Statement.	Deleted: 5
10. If Result(2).value is not empty, let V = Result(2).value.	Deleted: 8
<ul> <li>11. If Result(2).type is break and Result(2).target is in the current label set, go to step 15.</li> <li>12. If Result(2).type is continue and Result(2).target is in the current label set, go to step 6.</li> </ul>	Deleted: 8
13. If Result(9) is an abrupt completion, return Result(9).	Deleted: 8
14. Go to step 6.	
15. Return (normal, V, empty).	Deleted: 8
	Deleted: 14
The production IterationStatement : for (var VariableDeclarationNoIn in Expression ) Statement is	Deleted: 8
evaluated as follows:	Deleted: 8
1. Evaluate VariableDeclarationNoIn.	Deleted: 5
2. Evaluate Expression.	Deleted: 8
3. Call GetValue(Result(2)).	Deleted: 8
4. If Result(3) is null or undefined, return (normal, V, empty).	Deleted: 5
5. Call ToObject(Result(3)).	
<ol> <li>Let V = empty.</li> <li>Get the name of the next property of Result(5) whose [[Enumerable]] attribute is true. If there is no</li> </ol>	Deleted: 4
such property, go to step 16.	<b>Deleted:</b> that doesn't have the DontEnum attribute
8. Evaluate Result(1) as if it were an Identifier; see step 7 from the previous algorithm (it may be	Deleted: 15
evaluated repeatedly).	
9. Call PutValue(Result(7), Result(8)).	Comment [pL8]: From AWB:
10. Evaluate Statement.	I don't see what value this phrase adds. It just adds a spot
11. If Result( $\frac{10}{10}$ ) value is not <b>empty</b> , let V = Result( $\frac{10}{10}$ ) value.	where step numbering can get out of whack.
12.1f Result( <u>10</u> ).type is <b>break</b> and Result( <u>10</u> ).target is in the current label set, go to step <u>16</u> . 13.1f Result( <u>10</u> ).type is <b>continue</b> and Result( <u>10</u> ).target is in the current label set, go to step <u>7</u> .	Deleted: 0
14.1f Result(2) is an abrupt completion, return Result(2).	Deleted: yes,
15. Go to step 7.	Deleted: 6
16. Return (normal, V, empty).	Deleted: 9
The mechanics of enumerating the properties (step 5 in the first algorithm, step 6 in the second) is not	Deleted: 9
specified. Properties of the object being enumerated may be deleted during enumeration. If a property	Deleted: 9
that has not yet been visited during enumeration is deleted, then it will not be visited. If new properties	Deleted: 9
are added to the object being enumerated during enumeration, the newly added properties are guaranteed	Deleted: 15
not to be visited in the active enumeration.	Deleted: 15
Enumerating the properties of an object includes enumerating properties of its prototype, and the	
prototype of the prototype, and so on, recursively; but a property of a prototype is not enumerated if it is	Deleted: 9
"shadowed" because some previous object in the prototype chain has a property with the same name.	Deleted: 6
Strict Mode Restrictions	Deleted: 8

12.6.4.1 Strict Mode Restrictions

The same restrictions apply as specified in section 11.13.1.1.

### 12.7 The continue Statement

## Syntax

ContinueStatement :

**continue** [no LineTerminator here] Identifier<sub>opt</sub>;

Semantics

12 January 2009

**Comment [pL9]:** Mark wants to delete this, but it isn't obvious that this is a requirement that we can (or should) force upon implementations. Deleted: not

Deleted: 8

Deleted: 6

Deleted: implementation dependent

**Deleted:** The order of enumeration is defined by the object.

A program is considered syntactically incorrect if either of the following are true:

The program contains a **continue** statement without the optional *Identifier*, which is not nested, directly or indirectly (but not crossing function boundaries), within an *IterationStatement*.

The program contains a **continue** statement with the optional *Identifier*, where *Identifier* does not appear in the label set of an enclosing (but not crossing function boundaries) *IterationStatement*.

A ContinueStatement without an Identifier is evaluated as follows:

1. Return (continue, empty, empty).

A ContinueStatement with the optional Identifier is evaluated as follows:

1. Return (continue, empty, Identifier).

### 12.8 The break Statement

## Syntax

### BreakStatement :

**break** [no LineTerminator here] Identifier ont;

### Semantics

A program is considered syntactically incorrect if either of the following are true:

The program contains a **break** statement without the optional *Identifier*, which is not nested, directly or indirectly (but not crossing function boundaries), within an *IterationStatement* or a *SwitchStatement*.

The program contains a **break** statement with the optional *Identifier*, where *Identifier* does not appear in the label set of an enclosing (but not crossing function boundaries) *Statement*.

A BreakStatement without an Identifier is evaluated as follows:

1. Return (break, empty, empty).

A BreakStatement with an Identifier is evaluated as follows:

1. Return (break, empty, Identifier).

## 12.9 The return Statement

## Syntax

ReturnStatement :

**return** [no LineTerminator here] Expression<sub>opt</sub>;

## Semantics

An ECMAScript program is considered syntactically incorrect if it contains a **return** statement that is not within a *FunctionBody*. A **return** statement causes a function to cease execution and return a value to the caller. If *Expression* is omitted, the return value is **undefined**. Otherwise, the return value is the value of *Expression*.

The production ReturnStatement : return [no LineTerminator here] Expression opt ; is evaluated as:

- 1. If the *Expression* is not present, return (return, undefined, empty).
- 2. Evaluate Expression.
- 3. Call GetValue(Result(2)).
- 4. Return (return, Result(3), empty).

## 12.10 The with Statement

### Syntax

WithStatement :

with (Expression) Statement

Description

The with statement adds a computed object environment record to the lexical environment of the current execution context, then executes a statement with this augmented scope chain, then restores the Jexical environment

- 82 -

### Semantics

The production WithStatement : with (Expression) Statement is evaluated as follows:

- 1. Let val be the result of evaluating Expression.
- Let obj be ToObject(GetValue(val). 2.
- 3. Let oldEnv be the running execution context's LexicalEnvironment.
- 4. Let newEnv be the result of calling NewObjectEnvironmentRecord(O,E) passing obj and oldEnv as the arguments,
- Set the running execution context's LexicalEnvironment to newEnv. Let C be the result of evaluating *Statement* but if an exception is thrown during the evaluation, let C be 6. (throw, V, empty), where V is the exception. (Execution now proceeds as if no exception were thrown.)
- 7. Set the running execution context's Lexical Environment to oldEnv
- 8. Return C.

### NOTE

No matter how control leaves the embedded 'Statement', whether normally or by some form of abrupt completion or exception, the *LexicalEnvironment* is always restored to its former state.

#### 12.10.1 Strict Mode Restrictions

Strict mode code may not include a WithStatement. The occurrence of a WithStatement in such a context is treated as a syntax error.

#### 12.11 The switch Statement

### Syntax

SwitchStatement :

switch (Expression) CaseBlock

### CaseBlock :

{ CaseClauses<sub>opt</sub> } { CaseClauses<sub>opt</sub> DefaultClause CaseClauses<sub>opt</sub> }

CaseClauses :

CaseClause CaseClauses CaseClause

### CaseClause :

**case** Expression : StatementList<sub>opt</sub>

DefaultClause :

default : StatementList<sub>opt</sub>

### Semantics

The production SwitchStatement : switch (Expression) CaseBlock is evaluated as follows:

- Evaluate Expression. 1.
- Call GetValue(Result(1)). 2
- Evaluate CaseBlock, passing it Result(2) as a parameter. 3.
- 4. If Result(3).type is break and Result(3).target is in the current label set, return (normal, Result(3).value, empty).
- 5. Return Result(3).

12 January 2009

Deleted: front of the scope chain Deleted: scope chain

Deleted: Evaluate
Deleted: Call
Deleted: Result(1)
Deleted: Call ToObject(Result(2)).
<b>Deleted:</b> Add Result(3) to the front of the scope chain.
Deleted: Evaluate
<b>Deleted:</b> using the augmented scope chain from step 4.¶ Let <i>C</i> be Result(5). If an exception was thrown in step 5
<b>Deleted:</b> Remove Result(3) from the front of the scope chain
Deleted: scope chain

The production CaseBlock : { CaseClausesont } is given an input parameter, input, and is evaluated as follows:

1. Let V =empty.

2. Let *A* be the list of CaseClause items in source text order.

- 3. Let C be the next CaseClause in A. If there is no such CaseClause, then go to step 16.
- 4. Evaluate C.

5. If *input* is not equal to Result(4) as defined by the !== operator, then go to step 3.

- 6. If C does not have a StatementList, then go to step 10.
- Evaluate C's StatementList and let R be the result.
- 8. If R is an abrupt completion, then return R.
- 9. Let V = R.value.
  10. Let C be the next CaseClause in A. If there is no such CaseClause, then go to step 16.
- 11. If C does not have a StatementList, then go to step 10.
- 12. Evaluate C's StatementList and let R be the result.
- 13. If *R*.value is not **empty**, then let V = R.value.
- 14. If R is an abrupt completion, then return (R.type, V, R.target).
- 15. Go to step 10.
- 16. Return (normal, V, empty).

The production CaseBlock : { CaseClausesopt\_DefaultClause CaseClausesopt\_} is given an input parameter, input, and is evaluated as follows:

1. Let *V* = empty.

- 2. Let A be the list of CaseClause items in the first CaseClauses, in source text order.
- 3. Let C be the next CaseClause in A. If there is no such CaseClause, then go to step 11.
- 4. Evaluate C.
- 5. If *input* is not equal to Result(4) as defined by the !== operator, then go to step 3.
- 6. If C does not have a StatementList, then go to step 20.
- 7. Evaluate C's StatementList and let R be the result.
- 8. If R is an abrupt completion, then return R.
- 9. Let V = R.value
- 10. Go to step 20.
- Let B be the list of CaseClause items in the second CaseClauses, in source text order.
   Let C be the next CaseClause in B. If there is no such CaseClause, then go to step 26.
- 13. Evaluate C
- 14. If *input* is not equal to Result(13) as defined by the !== operator, then go to step 12.
- 15. If C does not have a StatementList, then go to step 31
- 16. Evaluate C's StatementList and let R be the result.
- 17. If *R* is an abrupt completion, then return *R*.
- 18. Let V = R.value.
- 19. Go to step 31.
- 20. Let C be the next CaseClause in A. If there is no such CaseClause, then go to step 26.
  21. If C does not have a StatementList, then go to step 20.
- Evaluate C's StatementList and let R be the result. 22.
- 23. If *R*.value is not **empty**, then let V = R.value.
- 24. If R is an abrupt completion, then return (R.type, V, R.target).
- 25. Go to step 20.
- 26. If the DefaultClause does not have a StatementList, then go to step 30.
- 27. Evaluate the DefaultClause's StatementList and let *R* be the result.
- 28. If *R*.value is not **empty**, then let V = R.value.
- 29. If R is an abrupt completion, then return (R.type, V, R.target).
- 30. Let B be the list of CaseClause items in the second CaseClauses, in source text order.
- 31. Let C be the next CaseClause in B. If there is no such CaseClause, then go to step 37.
- 32. If C does not have a StatementList, then go to step 31.
- 33. Evaluate C's StatementList and let R be the result.
- 34. If *R*.value is not **empty**, then let V = R.value.
- 35. If R is an abrupt completion, then return (R.type, V, R.target).
- 36. Go to step 31.
- 37. Return (normal, V, empty).

The production CaseClause : case Expression : StatementListopt is evaluated as follows:

- 84 -

- 1. Evaluate *Expression*.
- Call GetValue(Result(1)).
- Return Result(2).

### NOTE

Evaluating CaseClause does not execute the associated StatementList. It simply evaluates the Expression and returns the value, which the CaseBlock algorithm uses to determine which StatementList to start executing.

### 12.11.1 Strict Mode Restrictions

A Statement that is an element of an StatementList that is part of a CauseClause or DefaultClause may not be a VariableStatment nor may it be a LabelledStatment whose Statement production is a VariableStatment. The LabelledStatement restriction also applies if such a VariableStatment is preceded by multiple labels.

### 12.12 Labelled Statements

### Syntax

LabelledStatement :

Identifier : Statement

### Semantics

A *Statement* may be prefixed by a label. Labelled statements are only used in conjunction with labelled **break** and **continue** statements. ECMAScript has no **goto** statement.

An ECMAScript program is considered syntactically incorrect if it contains a *LabelledStatement* that is enclosed by a *LabelledStatement* with the same *Identifier* as label. This does not apply to labels appearing within the body of a *FunctionDeclaration* that is nested, directly or indirectly, within a labelled statement.

The production *Identifier*: Statement is evaluated by adding *Identifier* to the label set of Statement and then evaluating Statement. If the LabelledStatement itself has a non-empty label set, these labels are also added to the label set of Statement before evaluating it. If the result of evaluating Statement is (**break**, V, L) where L is equal to *Identifier*, the production results in (**normal**, V, **empty**).

Prior to the evaluation of a *LabelledStatement*, the contained *Statement* is regarded as possessing an empty label set, except if it is an *IterationStatement* or a *SwitchStatement*, in which case it is regarded as possessing a label set consisting of the single element, **empty**.

### 12.13 The throw statement

### Syntax

# ThrowStatement :

**throw** [no LineTerminator here] Expression ;

### Semantics

The production ThrowStatement : throw [no LineTerminator here] Expression ; is evaluated as:

- 1. Evaluate Expression.
- 2. Call GetValue(Result(1)).
- 3. Return (throw, Result(2), empty).

### 12.14 The try statement

## Syntax

TryStatement : try Block Catch try Block Finally try Block Catch Finally

12 January 2009

**Deleted:** The production *CaseBlock* : { *CaseClauses DefaultClause CaseClauses* } is given an input parameter, *input*, and is evaluated as follows:¶ <#>Let *A* be the list of *CaseClause* items in the first

CaseClauses, in source text order.¶ <#>For the next CaseClause in A, evaluate CaseClause. If there is no such CaseClause, go to step

7.¶ <#>If *input* is not equal to Result(2), as defined by the

!== operator, go to step 2.¶

<#>Evaluate the StatementList of this CaseClause¶
<#>If Result(4) is an abrupt completion then return
Result(4)¶
<#>Chi Ca tate 12 ¶

<#>Go to step 13.¶

<#>Let B be the list of CaseClause items in the second CaseClauses, in source text order.¶

<#>For the next CaseClause in B, evaluate CaseClause. If there is no such CaseClause, go to step

15.¶
<#>If input is not equal to Result(8), as defined by the

! == operator, go to step 8.¶ <#>Evaluate the *StatementList* of this *CaseClause*.¶

<#>If Result(10) is an abrupt completion then return

Result(10)¶ <#>Go to step 18.¶

<#>For the next CaseClause in A, evaluate the StatementList of this CaseClause. If there is no such

CaseClause, go to step 15.¶ <#>If Result(13) is an abrupt completion then return Result(13).¶

<#>Execute the StatementList of DefaultClause.¶
<#>If Result(15) is an abrupt completion then return

Result(15)¶ <#>Let *B* be the list of *CaseClause* items in the second

CaseClauses, in source text order.¶ <#>For the next CaseClause in B. evaluate the

StatementList of this CaseClause in B, evaluate the

*CaseClause*, return (**normal**, **empty**, **empty**).¶ <#>If Result(18) is an abrupt completion then return

Result(18).¶ <#>Go to step 18.¶ - 85 -

### Catch:

catch (Identifier ) Block

### Finally:

finally Block

### Description

The **try** statement encloses a block of code in which an exceptional condition can occur, such as a runtime error or a **throw** statement. The **catch** clause provides the exception-handling code. When a catch clause catches an exception, its *Identifier* is bound to that exception.

### Semantics

The production *TryStatement* : try *Block Catch* is evaluated as follows:

- 1. Evaluate *Block*.
- 2. If Result(1).type is not **throw**, return Result(1).
- 3. Evaluate *Catch* with parameter Result(1).
- 4. Return Result(3).

The production *TryStatement* : try *Block Finally* is evaluated as follows:

- 1. Evaluate Block.
- 2. Evaluate Finally.
- 3. If Result(2) .type is normal, return Result(1).
- Return Result(2).

The production TryStatement : try Block Catch Finally is evaluated as follows:

- 1. Evaluate Block.
- 2. Let C = Result(1)
- 3. If Result(1).type is not throw, go to step 6
- 4. Evaluate Catch with parameter Result(1).
- 5. Let C = Result(4).
- 6. Evaluate Finally
- 7. If Result(6).type is **normal**, return C
- 8. Return Result(6).

The production Catch : catch (Identifier ) Block is evaluated as follows:

- 1. Let C be the parameter that has been passed to this production.
- 2. Let oldEnv be the running execution context's LexicalEnvironment.
- 3. Let *catchEnv* be the result of calling NewDeclarativeEnvironmentRecord(E) passing *oldEnv* as the <u>argument.</u>
- Call the CreateMutableBinding(N) concrete method of catchEnv passing the Identifier String value as the argument.
- 5. Call the SetMutableBinding(N, V, S) concrete method of *catchEnv* passing the *Identifer*, C, and **false** as arguments. Note that the last argument is immaterial in this situation.
- 5. Set the running execution context's LexicalEnvironment to catchEnv.
- 7. Let *B* be the result of evaluating *Block*.
- 8. Set the running execution context's LexicalEnvironment to oldEnv.
- 9. Return <u></u>*<u>B</u>.*

The production *Finally* : **finally** *Block* is evaluated as follows:

- 1. Evaluate Block.
- 2. Return Result(1).

## 12.15 Debugger statement

<u>Syntax</u>

12 January 2009

Deleted: If Result(4).type is not normal,

Deleted: Create a new object as if by the expression new Object ().¶ <#>Create a property in the object Result(2). The property's name is *Identifier*, value is *C*.value, and attributes are { DontDelet }.¶ <#>Add Result(2) to the front of the scope chain.¶ <#>Evaluate *Block.*¶ Remove Result(2) from the front of the scope

Deleted: Result(5)

chain

- 86 -

### **DebuggerStatement**: debugger ;

### Semantics

Evaluating the DebuggerStatement production may allow an implementation to cause a breakpoint when run under a debugger.

#### 13 **Function Definition**

## Syntax

FunctionDeclaration:

function Identifier (FormalParameterList<sub>opt</sub>) { FunctionBody }

### FunctionExpression:

function Identifier<sub>opt</sub> ( FormalParameterList<sub>opt</sub> ) { FunctionBody }

### FormalParameterList :

Identifier FormalParameterList , Identifier

### FunctionBody:

<u>UseStrictDirective<sub>opt</sub></u>SourceElements

### Semantics

The production FunctionDeclaration : function Identifier (FormalParameterListopt) { FunctionBody } is processed for function declarations as follows during Declaration Binding instantiation (10.3.3):

Return the result of creating a new Function object as specified in 13.2 with parameters specified by 1. FormalParameterList<sub>opt</sub>, and body specified by FunctionBody. Pass in the <u>VariableEnvironment</u> of the running execution context as the Scope and the string value of Identifier as Name.

The production FunctionExpression : function (FormalParameterList<sub>opt</sub>) { FunctionBody } is evaluated as follows:

Return the result of creating a new Function object as specified in 13.2 with parameters specified by 1. FormalParameterListopt and body specified by FunctionBody. Pass in the LexicalEnvironment of the running execution context as the Scope and an empty string as Name.

The production FunctionExpression : function Identifier (FormalParameterListopt) { FunctionBody } is evaluated as follows:

- Let funcEnv be the result of calling NewDeclarativEnvironmentRecord(E) passing the running execution context's Lexical Environment as the argument
- Let envRec be funcEnv's environment record.
- Call the CreateImmutableBinding(N) concrete method of envRec passing the string value of Identifier as the argument.
- Let closure be the result of creating a new Function object as specified in 13.2 with parameters specified 4. by FormalParameterListopt and body specified by FunctionBody. Pass in funcEnv as the Scope and the string value of Identifier as Name.
- Call the InitializeImmutableBinding(N, V) concrete method of envRec passing the string value of Identifier 5. and *closure* as the arguments. 6. Return <u>closure</u>.

NOTE

The Identifier in a FunctionExpression can be referenced from inside the FunctionExpression's FunctionBody to allow the function to call itself recursively. However, unlike in a FunctionDeclaration, the Identifier in a FunctionExpression cannot be referenced from and does not affect the scope enclosing the FunctionExpression.

The production *FunctionBody* : *SourceElements* is evaluated as follows:

12 January 2009

Deleted: Create
Deleted: scope chain
<b>Deleted:</b> <#>Create a property of the current variable object (as specified in 10.1.3) with name <i>Identifier</i> and value Result(1).¶
Deleted: Create
Deleted: scope chain
Deleted: <#>Return Result(2).¶

<b>Deleted:</b> <#>Create a new object as if by the expression <b>new Object()</b> .¶ <#>Add Result(1) to the front of the scope chain.¶ Create
<b>Deleted:</b> the scope chain of the running execution context
Deleted:
<b>Deleted:</b> <#>Create a property in the object Result(1). The property's name is <i>ldentifier</i> , value is Result(3), and attributes are { <b>DontDelete</b> , <b>ReadOny</b> }.¶ Remove Result(1) from the front of the scope chain

Deleted: Result(3)

- If the optional UseStrictDirective is present, SourceElements is processed and evaluated in the following steps as strict mode code. Otherwise SourceElements is processed and evaluated in the following steps as non-strict mode code.
- Process SourceElements for function declarations.
- Evaluate SourceElements.
- 4. Return Result(3).

### 13.1 Definitions

### This section is no longer used.

#### 13.2 **Creating Function Objects**

Given an optional parameter list specified by FormalParameterList, a body specified by FunctionBody, a Lexical Environment specified by Scope, and a possibly empty string Name, a Function object is constructed as follows:

- Create a new native ECMAScript object and let F be that object. 1.
- 2. Set the [[Class]] internal property of F to "Function".
- 3. Set the [[Prototype]] internal property of F to the original Function prototype object as specified in 15.3.3.1
- Set the [[Call]] internal property of F as described in 13.2.1. 4
- Set the [[Construct]] internal property of F as described in 13.2.2. 5.
- Set the [[Scope]] internal property of F to the value of Scope. 6
- Let names be a List containing, in left to right textual order, the strings corresponding to the identifiers of FormalParameterList.
- Set the [[FormalParameters]] internal property of F to names
- Set the [[Code]] internal property of F to FunctionBody.
- 10. Set the length property of F to the number of formal parameters specified in FormalParameterList. If no parameters are specified, set the length property of F to 0. This property is given attributes as specified in 15.3.5.1.
- Set the [[Extensible]] internal property of F to true.
- 12. Let proto be the result of creating a new object as would be constructed by the expression new Object() where Object is the standard built-in constructor with that name. 13. Set the constructor property of <u>proto</u> to F. This property <u>has</u> attributes { [[Writable]]: true.
- [[Enumerable]]: false, [[Configurable]]: true.]
- Set the prototype property of F to <u>proto</u>. This property is given attributes as specified in 15.3.5.2.
   Set the name property of F to Name. This property is given attributes as specified in 15.3.5.4.

## 16. Return *F*.

### NOTE

A prototype property is automatically created for every function, to allow for the possibility that the function will be used as a constructor.

#### 13.2.1 [[Call]]

When the [[Call]] property for a Function object F is called, the following steps are taken:

- Let funcCtx be the result of establishing a new execution context for function code using Fs 1.
- FormalParameterList, the passed arguments list args, and the this value as described in 10.4.3.
- Let result be the result of evaluating F's FunctionBody.
- 3 Exit the execution context *funcCtx*, restoring the previous execution context.
- 4. If *result*.type is **throw** then throw *result*.value.
- 5. If *result*.type is **return** then return *result*.value.
- 6. Otherwise result.type must be normal\_Return undefined.

#### 13.2.2 [[Construct]]

- Set the [[Class]] internal property of <u>obj</u> to "Object" 2.

12 January 2009

### Deleted: 2

Deleted: A couple of definitions are needed to describe the process of creating function objects:

### Deleted: ¶

13.1.1 Equated Grammar Productions Two uses of the FunctionBody grammar production are defined to be equated when one of the following is true: Both uses obtained their FunctionBody from the same location in the source text of the same ECMAScript program. This source text consists

of global code and any contained function codes according to the definitions in 10.1.2.¶ Both uses obtained their FunctionBody from the same location in the source text of the same call to eval (15.1.2.1). This source text consists of eval code and any contained function codes according to the definitions in 10.1.2.¶ NOTE¶

Two uses of FunctionBody obtained from a call to the Function constructor 15.3.1 and 15.3.2) are never equated. Also, two uses of FunctionBody obtained from two different calls to eval are never equated, even if those two calls to eval were passed the same argument.¶ 13.1.2 Joined Objects¶

When two or more Function objects are joined, they have the following special behaviours: Any time a non-internal property of an object O is created or set, the corresponding property is  $\boxed{}$ .

### Deleted: and

Deleted: scope chain
Deleted: <#>If there already exists an obje
<b>Deleted:</b> a new scope chain (10.1.4) that
Deleted: properties
Deleted: Create
Deleted:
Deleted: Result(9)

## Deleted: is given Deleted: DontEnum Deleted: Result(9) Deleted: <#>At the implementation's Deleted: Step 1 allows an implementation t Deleted: Establish Deleted: 2 Deleted: Evaluate Deleted: established in step 1 Deleted: Result(2) Deleted: Result(2)

When the [[Construct]] property for a Function object F is called, the following steps are taken:

- Let *obj* be a newly created native ECMAScript object.
- Set the [[Extensible]] internal property of obj to true.

Deleted: (Result(2) Deleted: ) Deleted: Create a new

Deleted: Result(1)

Deleted: Result(2)

Deleted: Result(2)

- 87 -

- Let proto be the value of the prototype property of F.
   If proto is an Object, set the [[Prototype]] internal property of obj to proto.
   If proto is not an Object, set the [[Prototype]] internal property of obj to the standard built-in Object prototype object as described in 15.2.4.
   Let result be the result of invoking the [[Call]] internal property of F, providing obj as the this value and providing the argument list passed into [[Construct]] as args.
- If Type(<u>result</u>) is Object then return <u>result</u>. Return <u>obj</u>. 8.
- 9.

Deleted: Get
Deleted: the
Deleted: Result(3)
Deleted: object
Deleted: Result(1)
Deleted: Result(3)
Deleted: Result(3)
Deleted: object
Deleted: Result(1)
Deleted: original
Deleted: 3.1
Deleted: Invoke
Deleted: Result(1)
<b>Deleted:</b> the argument values
Deleted: Result(6)
Deleted: Result(6)
Deleted: Result(1)

12 January 2009

- 88 -

## Syntax

## Program :

<u>UseStrictDirectiveopt</u>SourceElements

<u>UseStrictDirective</u> : <u>" use strict useExtension<sub>ont</sub> ";</u>

<u>useExtension</u>: <u>, DoubleStringCharacters<sub>opt</sub></u>

### SourceElements :

SourceElement SourceElements SourceElement

SourceElement :

Statement FunctionDeclaration

### Semantics

The production Program : <u>UseStrictDirective<sub>opt</sub></u>SourceElements is evaluated as follows:

1. If the optional *UseStrictDirective* is present, SourceElements is processed and evaluated in the following steps as strict mode code. Otherwise SourceElements is processed and evaluated in the following steps as non-strict mode code.

- 2. Process SourceElements for function declarations
- 3. Evaluate SourceElements.
- 4. Return Result(<u>3</u>).

The production *SourceElements* : *SourceElement* is processed for function declarations as follows:

1. Process SourceElement for function declarations.

The production SourceElements : SourceElement is evaluated as follows:

- 1. Evaluate SourceElement.
- 2. Return Result(1).

The production *SourceElements* : *SourceElements SourceElement* is processed for function declarations as follows:

- 1. Process SourceElements for function declarations.
- 2. Process *SourceElement* for function declarations.

The production SourceElements : SourceElements SourceElement is evaluated as follows:

- 1. Evaluate *SourceElements*.
- 2. If Result(1) is an abrupt completion, return Result(1)
- 3. Evaluate SourceElement.
- 4. Return Result(3).

The production SourceElement : Statement is processed for function declarations by taking no action.

The production *SourceElement* : *Statement* is evaluated as follows:

- 1. Evaluate Statement.
- 2. Return Result(1).

The production SourceElement : FunctionDeclaration is processed for function declarations as follows:

1. Process FunctionDeclaration for function declarations (see clause 13).

12 January 2009

Deleted: 2

The production *SourceElement* : *FunctionDeclaration* is evaluated as follows:

1. Return (normal, empty, empty).

<u>The productions  $UseStrictDirective_{opt}$ : " use strict  $useExtension_{opt}$ "; and  $useExtension_{op}$ : , DoubleStringCharacters<sub>opt</sub> have no associated semantic actions.</u>



12 January 2009

- 90 -

### 15 Native ECMAScript Objects

There are certain built-in objects available whenever an ECMAScript program begins execution. One, the global object, is <u>part of the lexical environment</u> of the executing program. Others are accessible as initial properties of the global object.

Unless specified otherwise, the [[Class]] property of a built-in object is "Function" if that built-in object has a [[Call]] property, or "Object" if that built-in object does not have a [[Call]] property. <u>Unless specified</u> otherwise, the [[Extensible]] property of a built-in object has the value true.

Many built-in objects are functions: they can be invoked with arguments. Some of them furthermore are constructors: they are functions intended for use with the **new** operator. For each built-in function, this specification describes the arguments required by that function and properties of the Function object. For each built-in constructor, this specification furthermore describes properties of the prototype object of that constructor and properties of specific object instances returned by a **new** expression that invokes that constructor.

Unless otherwise specified in the description of a particular function, if a function or constructor described in this section is given fewer arguments than the function is specified to require, the function or constructor shall behave exactly as if it had been given sufficient additional arguments, each such argument being the **undefined** value.

Unless otherwise specified in the description of a particular function, if a function or constructor described in this section is given more arguments than the function is specified to allow, the behaviour of the function or constructor is undefined.

### NOTE

Implementations that add additional capabilities to the set of built-in functions are encouraged to do so by adding new functions rather than adding new parameters to existing functions.

Every built-in function and every built-in constructor has the Function prototype object, which is the initial value of the expression **Function.prototype** (15.3.2.1), as the value of its internal [[Prototype]] property.

Every built-in prototype object has the Object prototype object, which is the initial value of the expression **Object.prototype** (15.3.2.1), as the value of its internal [[Prototype]] property, except the Object prototype object itself.

None of the built-in functions described in this section shall implement the internal [[Construct]] method unless otherwise specified in the description of a particular function. None of the built-in functions described in this section shall initially have a **prototype** property unless otherwise specified in the description of a particular function. Every built-in Function object described in this section—whether as a constructor, an ordinary function, or both—has a **length** property whose value is an integer. Unless otherwise specified, this value is equal to the largest number of named arguments shown in the section headings for the function description, including optional parameters.

### NOTE

For example, the Function object that is the initial value of the slice property of the String prototype object is described under the section heading "String.prototype.slice (start, end)" which shows the two named arguments start and end; therefore the value of the length property of that Function object is 2.

In every case, the **length** property of a built-in Function object described in this section has the attributes { [[Writable]]: false, [[Enumerable]]: false, [[Configurable]]: false, ] (and no others). Every other property described in this section has the attribute { [[Writable]]: true, [[Enumerable]]: false, [[Configurable]]: true, ] unless otherwise specified.

### 15.1 The Global Object

The unique global object is created before control enters any execution context.

Unless other wise specified, the properties of the global object have attributes { [[Enumerable]]: false }.

The global object does not have a [[Construct]] property; it is not possible to use the global object as a constructor with the **new** operator.

**Deleted:** In particular, an implementation is permitted (but not required) to throw a **TypeError** exception in this case.

Deleted: ReadOnly, DontDelete, DontEnum
Deleted: DontEnum
Deleted: (and no others)

Deleted: in the scope chain

The global object does not have a [[Call]] property; it is not possible to invoke the global object as a function.

- 92 -

The values of the [[Prototype]] and [[Class]] properties of the global object are implementation-dependent.

In addition to the properties defined in this specification the global object may have additional host defined properties. This may include a property whose value is the global object itself; for example, in the HTML document object model the **window** property of the global object is the global object itself.

### 15.1.1 Value Properties of the Global Object

### 15.1.1.1 NaN

The initial value of **NaN** is **NaN** (8.5). This property has the attributes { [[Writable]]: false, [[Enumerable]]: false, [[Configurable]]: false, }.

### 15.1.1.2 Infinity

The initial value of **Infinity** is +∞ (8.5). This property has the attributes { [[Writable]]: false, [[Enumerable]]: false, [[Configurable]]: false, ].

### 15.1.1.3 undefined

The initial value of **undefined** is **undefined** (8.1). This property has the attributes { [[Writable]]: false, [[Enumerable]]: false, [[Configurable]]: false, ].

### 15.1.2 Function Properties of the Global Object

## 15.1.2.1 eval (x)

When the **eval** function is called with one argument *x*, the following steps are taken:

- 1. If x is not a string value, return x.
- 2. Let prog be the ECMAScript code that is the result of parsing x as a Program. If the parse fails, throw a SyntaxError exception (but see also clause 16).
- B. Let evalCtx be the result of establishing a new execution context (10.4.2) for the eval code prog.
- 4. Let result be the result of evaluating the program prog.
- 5. Exit the running execution context evalCtx, restoring the previous execution context.
- 6. If <u>result</u> type is **normal** and its completion value is a value V, then return the value V
- 7. If <u>result</u> type is **normal** and its completion value is **empty**, then return the value **undefined**.
- 8. <u>Otherwise</u>, *result*, type must be throw. Throw *result*, value as an exception.

If <u>the</u> value of the **eval** property is used in any way other than a direct call (that is, other than by the explicit use of its name as an *Identifier* which is the *MemberExpression* in a *CallExpression*), or if the **eval** property is assigned to, an **EvalError** exception may be thrown.

## 15.1.2.1.1 Strict Mode Restrictions

If strict mode code uses the value of the **eval** property any way other than as a direct call (that is, other than by the explicit use of its name as an *Identifier* which is the *MemberExpression* in a *CallExpression*), or if the **eval** property is assigned to, an **EvalError** exception is thrown.

### 15.1.2.2 parseInt (string , radix)

The **parseInt** function produces an integer value dictated by interpretation of the contents of the *string* argument according to the specified *radix*. Leading white space in the string is ignored. If *radix* is **undefined** or 0, it is assumed to be 10 except when the number begins with the character pairs 0x or 0x, in which case a radix of 16 is assumed. Any radix-16 number may also optionally begin with the character pairs 0x or 0x.

When the **parseInt** function is called, the following steps are taken:

- 1. Call ToString(string).
- 2. Let S be a newly created substring of Result(1) consisting of the first character that is not a *StrWhiteSpaceChar* and all characters following that character. (In other words, remove leading white space.)
- 3. Let sign be 1.
- 4. If S is not empty and the first character of S is a minus sign -, let sign be -1.

12 January 2009

**Comment [pL10]:** This is an intentional incompatible change from ES3.

Deleted: DontEnum, DontDelete

Deleted: DontEnum, DontDelete

Deleted: DontEnum, DontDelete

 Deleted: Parse

 Deleted: Evaluate

 Deleted: from step 2

 Deleted: Result(3)

 Deleted: Result(3)

 Deleted: Result(3)

 Deleted: Result(3)

 Deleted: Result(3)

- 5. If S is not empty and the first character of S is a plus sign + or a minus sign -, then remove the first character from S.
- 6. Let R = ToInt32(radix).
- 7. If R = 0, go to step 11.
   8. If R < 2 or R > 36, then return NaN.
- 9. If R = 16, go to step 13.
- 10. Go to step 14.
- 11. Let R = 10.
- 12. If the length of S is at least 1 and the first character of S is "0", then at the implementation's discretion either let R = 8 or leave R unchanged.
- 13. If the length of S is at least 2 and the first two characters of S are either "0x" or "0x", then remove the first two characters from S and let R = 16.
- 14. If S contains any character that is not a radix-R digit, then let Z be the substring of S consisting of all characters before the first such character; otherwise, let Z be S.
- 15. If Z is empty, return NaN.
- 16. Compute the mathematical integer value that is represented by Z in radix-R notation, using the letters A-Z and  $\mathbf{a}$ -z for digits with values 10 through 35. (However, if R is 10 and Z contains more than 20 significant digits, every significant digit after the 20th may be replaced by a 0 digit, at the option of the implementation; and if R is not 2, 4, 8, 10, 16, or 32, then Result(16) may be an implementation-dependent approximation to the mathematical integer value that is represented by Z in radix-R notation.)
- 17. Compute the number value for Result(16).
- 18. Return  $sign \times \text{Result}(17)$ .

### NOTE

parseInt may interpret only a leading portion of the string as an integer value; it ignores any characters that cannot be interpreted as part of the notation of an integer, and no indication is given that any such characters were ignored.

When radix is 0 or **undefined** and the string's number begins with a **0** digit not followed by an  $\mathbf{x}$  or  $\mathbf{X}$ , then the implementation may, at its discretion, interpret the number either as being octal or as being decimal. Implementations are encouraged to interpret numbers in this case as being decimal.

#### 15.1.2.3 parseFloat (string)

The parseFloat function produces a number value dictated by interpretation of the contents of the string argument as a decimal literal.

When the **parseFloat** function is called, the following steps are taken:

- Call ToString(string).
- Compute a substring of Result(1) consisting of the leftmost character that is not a StrWhiteSpaceChar and all characters to the right of that character.(In other words, remove leading white space.)
- 3. If neither Result(2) nor any prefix of Result(2) satisfies the syntax of a StrDecimalLiteral (see 9.3.1), return NaN.
- Compute the longest prefix of Result(2), which might be Result(2) itself, which satisfies the 4 syntax of a StrDecimalLiteral.
- 5. Return the number value for the MV of Result(4).

### NOTE

parseFloat may interpret only a leading portion of the string as a number value; it ignores any characters that cannot be interpreted as part of the notation of an decimal literal, and no indication is given that any such characters were ignored.

#### 15.1.2.4 isNaN (number)

Returns true if the result is NaN, and otherwise returns false.

- Call GetValue(number).
- Call ToNumber(Result(1)).
- If Result(2) is NaN, return true.
- 4. Return false.

12 January 2009

Deleted: 0

Deleted: Applies ToNumber to its argument. then returns

- 93 -

## 15.1.2.5 isFinite (number)

<u>Returns</u> false if the result is NaN,  $+\infty$ , or  $-\infty$ , and otherwise returns true.

- 94 -

1. Call GetValue(number).

2. Call ToNumber(Result(1)).

<u>3.</u> If Result(2) is NaN, +∞, or -∞, return false.
 <u>4.</u> Return true.

### 15.1.3 URI Handling Function Properties

Uniform Resource Identifiers, or URIs, are strings that identify resources (e.g. web pages or files) and transport protocols by which to access them (e.g. HTTP or FTP) on the Internet. The ECMAScript language itself does not provide any support for using URIs except for functions that encode and decode URIs as described in 15.1.3.1, 15.1.3.2, 15.1.3.3 and 15.1.3.4.

NOTE

Many implementations of ECMAScript provide additional functions and methods that manipulate web pages; these functions are beyond the scope of this standard.

A URI is composed of a sequence of components separated by component separators. The general form is:

Scheme : First / Second ; Third ? Fourth

where the italicised names represent components and the ":", "/", ";" and "?" are reserved characters used as separators. The **encodeURI** and **decodeURI** functions are intended to work with complete URIs; they assume that any reserved characters in the URI are intended to have special meaning and so are not encoded. The **encodeURIComponent** and **decodeURIComponent** functions are intended to work with the individual component parts of a URI; they assume that any reserved characters represent text and so must be encoded so that they are not interpreted as reserved characters when the component is part of a complete URI.

The following lexical grammar specifies the form of encoded URIs.

uri ::: uriCharacters<sub>opt</sub>

uriCharacters ::: uriCharacter uriCharacters<sub>op</sub>

ß

uriCharacter ::: uriReserved

uriUnescaped uriEscaped

uriReserved ::: one of ; / ? :

uriUnescaped **:::** uriAlpha DecimalDigit uriMark

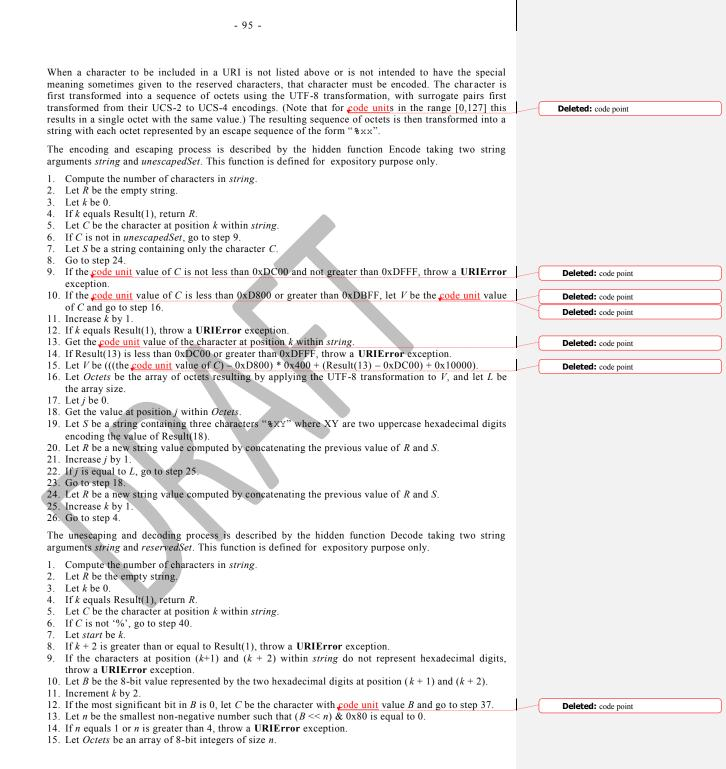
uriEscaped ::: % HexDigit HexDigit

uriAlpha ::: one of

g h i G H I b d С e f 1 m n M N o p O P s S j J Ч О r R t T СD к L А в Е F uriMark ::: one of ~ \* . () ! \_ ·

12 January 2009

Deleted: Applies ToNumber to its argument, then returns



16. Put B into Octets at position 0.

- 17. If k + (3 \* (n 1)) is greater than or equal to Result(1), throw a URIError exception.
- 18. Let *j* be 1.
- 19. If j equals n, go to step 29.
- 20. Increment k by 1.
- 21. If the character at position k is not '%', throw a **URIError** exception.
- 22. If the characters at position (k + 1) and (k + 2) within *string* do not represent hexadecimal digits, throw a **URIError** exception.
- 23. Let B be the 8-bit value represented by the two hexadecimal digits at position (k + 1) and (k + 2).
- 24. If the two most significant bits in *B* are not 10, throw a URIError exception.
- 25. Increment k by 2.
- 26. Put B into Octets at position j.
- 27. Increment *j* by 1.
- 28. Go to step 19.
- 29. Let V be the value obtained by applying the UTF-8 transformation to *Octets*, that is, from an array of octets into a 32-bit value.
- 30. If V is less than 0x10000, go to step 36.
- 31. If V is greater than 0x10FFFF, throw a **URIError** exception.
- 32. Let *L* be (((V 0x10000) & 0x3FF) + 0xDC00).
- 33. Let *H* be ((((V 0x10000) >> 10) & 0x3FF) + 0xD800).
- 34. Let S be the string containing the two characters with <u>code unit</u> values H and L.
- 35. Go to step 41.
- 36. Let C be the character with <u>code unit</u> value V.
- 37. If C is not in reservedSet, go to step 40.
- 38. Let *S* be the substring of *string* from position *start* to position *k* included.
- 39. Go to step 41.
- 40. Let S be the string containing only the character C.
- 41. Let R be a new string value computed by concatenating the previous value of R and S.
- 42. Increase k by 1.
- 43. Go to step 4.

NOTE I

## The syntax of Uniform Resource Identifiers is given in RFC2396.

NOTE 2

A formal description and implementation of UTF-8 is given in the Unicode Standard, Version 2.0, Appendix A.

In UTF-8, characters are encoded using sequences of 1 to 6 octets. The only octet of a "sequence" of one has the higher-order bit set to 0, the remaining 7 bits being used to encode the character value. In a sequence of n octets, n > 1, the initial octet has the n higher-order bits set to 1, followed by a bit set to 0. The remaining bits of that octet contain bits from the value of the character to be encoded. The following octets all have the higher-order bit set to 1 and the following bit set to 0, leaving 6 bits in each to contain bits from the character to be encoded. The possible UTF-8 encodings of ECMAScript characters are:

<b>Code Unit</b> Value	Representation	1 <sup>st</sup> Octet	2 <sup>nd</sup> Octet	3 <sup>rd</sup> Octet	4 <sup>th</sup> Octet
0x0000 - 0x007F	00000000 0 <i>zzzzzz</i>	0 <i>zzzzzz</i>			
0x0080 - 0x07FF	00000yyy yyzzzzz	<b>110</b> <i>ууууу</i>	10 <i>zzzzz</i>		
0x0800 - 0xD7FF	xxxxyyyy yyzzzzz	<b>1110</b> <i>xxxx</i>	<b>10</b> <i>yyyyyy</i>	10 <i>zzzzz</i> z	
0xD800 - 0xDBFF	<b>110110</b> <i>VV VVWWWWXX</i>				
followed by	followed by	<b>11110</b> <i>uuu</i>	<b>10</b> <i>uuwwww</i>	<b>10</b> <i>xxyyyy</i>	10 <i>zzzzz</i>
0xDC00 - 0xDFFF	<b>110111</b> <i>yy yyzzzzz</i>				
0xD800 - 0xDBFF					
not followed by	causes URIError				

Deleted: Code Point

Deleted: code point

Deleted: code point

12 January 2009

- 96 -

97 -	
------	--

0xDC00 - 0xDFFF					
0xDC00 - 0xDFFF	causes URIError				
0xE000 - 0xFFFF	xxxxyyyy yyzzzzz	<b>1110</b> <i>XXXXX</i>	<b>10</b> <i>yyyyyyy</i>	10 <i>zzzzzz</i>	

Where

uuuuu = vvvv + 1

to account for the addition of 0x10000 as in 3.7, Surrogates of the Unicode Standard version 2.0.

The range of <u>code unit</u> values 0xD800-0xDFFF is used to encode surrogate pairs; the above transformation combines a UCS-2 surrogate pair into a UCS-4 representation and encodes the resulting 21-bit value in UTF-8. Decoding reconstructs the surrogate pair.

### 15.1.3.1 decodeURI (encodedURI)

The **decodeURI** function computes a new version of a URI in which each escape sequence and UTF-8 encoding of the sort that might be introduced by the **encodeURI** function is replaced with the character that it represents. Escape sequences that could not have been introduced by **encodeURI** are not replaced.

When the **decodeURI** function is called with one argument *encodedURI*, the following steps are taken:

- 1. Call ToString(encodedURI).
- Let reserved URISet be a string containing one instance of each character valid in uriReserved plus "#".
- 3. Call Decode(Result(1), reservedURISet)
- 4. Return Result(3).

## NOTE

The character "#" is not decoded from escape sequences even though it is not a reserved URI character.

### 15.1.3.2 decodeURIComponent (encodedURIComponent)

The decodeURIComponent function computes a new version of a URI in which each escape sequence and UTF-8 encoding of the sort that might be introduced by the encodeURIComponent function is replaced with the character that it represents.

When the **decodeURIComponent** function is called with one argument *encodedURIComponent*, the following steps are taken:

- 1. Call ToString(encodedURIComponent).
- 2. Let reserved URIComponentSet be the empty string.
- 3. Call Decode(Result(1), reservedURIComponentSet)
- 4. Return Result(3).

#### 15.1.3.3 encodeURI (uri)

The **encodeURI** function computes a new version of a URI in which each instance of certain characters is replaced by one, two or three escape sequences representing the UTF-8 encoding of the character.

When the **encodeURI** function is called with one argument *uri*, the following steps are taken:

- 1. Call ToString(uri).
- 2. Let *unescapedURISet* be a string containing one instance of each character valid in *uriReserved* and *uriUnescaped* plus "#".
- 3. Call Encode(Result(1), unescapedURISet)
- 4. Return Result(3).

NOTE

12 January 2009

Deleted: code point

The character "#" is not encoded to an escape sequence even though it is not a reserved or unescaped URI character.

#### 15.1.3.4 encodeURIComponent (uriComponent)

The **encodeURIComponent** function computes a new version of a URI in which each instance of certain characters is replaced by one, two or three escape sequences representing the UTF-8 encoding of the character.

When the **encodeURIComponent** function is called with one argument *uriComponent*, the following steps are taken:

- 1. Call ToString(uriComponent).
- 2. Let *unescapedURIComponentSet* be a string containing one instance of each character valid in *uriUnescaped*.
- 3. Call Encode(Result(1), *unescapedURIComponentSet*)
- 4. Return Result(3).

## 15.1.4 Constructor Properties of the Global Object

- 15.1.4.1 Object ( . . . )
  - See 15.2.1 and 15.2.2.
- **15.1.4.2** Function ( . . . ) See 15.3.1 and 15.3.2.
- **15.1.4.3** Array (...) See 15.4.1 and 15.4.2.
- **15.1.4.4** String (...) See 15.5.1 and 15.5.2.
- **15.1.4.5 Boolean** (...) See 15.6.1 and 15.6.2.
- **15.1.4.6** Number ( . . . ) See 15.7.1 and 15.7.2.
- **15.1.4.7 Date** ( . . . ) See 15.9.2.
- **15.1.4.8 RegExp** (...) See 15.10.3 and 15.10.4.
- **15.1.4.9** Error (...) See 15.11.1 and 15.11.2.
- **15.1.4.10 EvalError ( . . . )** See 15.11.6.1.
- **15.1.4.11 RangeError ( . . . )** See 15.11.6.2.
- **15.1.4.12** ReferenceError ( . . . ) See 15.11.6.3.
- **15.1.4.13** SyntaxError ( . . . ) See 15.11.6.4.
- **15.1.4.14 TypeError (...)** See 15.11.6.5.
- **15.1.4.15 URIError (...)** See 15.11.6.6.

12 January 2009

- 98 -

- 99 -

#### 15.1.5 Other Properties of the Global Object

#### 15.1.5.1 Math

See 15.8.

15.1.5.2 JSON

See 15.12.

#### **Object Objects** 15.2

#### 15.2.1 The Object Constructor Called as a Function

When Object is called as a function rather than as a constructor, it performs a type conversion.

#### 15.2.1.1 Object ([value])

When the Object function is called with no arguments or with one argument value, the following steps are taken:

- If value is null, undefined or not supplied, create and return a new Object object exactly if the 1.
- object constructor had been called with the same arguments (15.2.2.1).
- 2 Return ToObject(value).

#### 15.2.2 The Object Constructor

When Object is called as part of a new expression, it is a constructor that may create an object.

#### 15.2.2.1 new Object ([value])

When the Object constructor is called with no arguments or with one argument value, the following steps are taken:

- 1. If value is not supplied, go to step 8.
- 2 If the type of value is not Object, go to step 5.
- 3. If the value is a native ECMAScript object, do not create a new object but simply return value. If the value is a host object, then actions are taken and a result is returned in an implementation -4.
- dependent manner that may depend on the host object.
- If the type of *value* is String, return ToObject(*value*). If the type of *value* is Boolean, return ToObject(*value*). 5
- 6
- If the type of value is Number, return ToObject(value). 7.
- (The argument value was not supplied or its type was Null or Undefined.)
- Create a new native ECMAScript object.
  - The [[Prototype]] property of the newly constructed object is set to the Object prototype object.
- The [[Class]] property of the newly constructed object is set to "Object"
- The [[Extensible]] property of the newly constructed object is set to true.
- The newly constructed object has no [[PrimitiveValue]] property. 9. Return the newly created native object.

#### 15.2.3 **Properties of the Object Constructor**

The value of the internal [[Prototype]] property of the Object constructor is the Function prototype object.

Besides the internal properties and the length property (whose value is 1), the Object constructor has the following properties:

#### 15.2.3.1 **Object.prototype**

The initial value of Object.prototype is the Object prototype object (15.2.4).

This property has the attributes { [[Writable]]: false, [[Enumerable]]: false, [[Configurable]]: false, }. Deleted: DontEnum, DontDelete, ReadOnly **Object.getPrototypeOf(O)** 

Comment [pL11]: Deviations doc item 3.12

suggests removing this phrase

Deleted:

## 15.2.3.2

When the **getPrototypeOf** function is called with argument *O*, the following steps are taken:

If Type(O) is not Object throw a **TypeError** exception.

Return the value of the [[Prototype]] internal property of O.

- 100 -

## 15.2.3.3 Object.getOwnPropertyDescriptor (O, P)

## When the getOwnPropertyDescriptor function is called, the following steps are taken:

If Type(O) is not Object throw a TypeError exception.

- If *P* is **undefined** or **null**, let *name* be the empty string, otherwise let *name* be ToString(*P*).
- 3. Let desc be the result of calling the [[GetOwnProperty]] internal method of O with argument name.
- Return the result of calling FromPropertyDescriptor(desc).

#### **Object.getOwnPropertyNames** (O) 15.2.3.4

When the getOwnPropertyNames function is called, the following steps are taken:

- If Type(O) is not Object throw a TypeError exception.
- Let array be the result of creating a new object as if by the expression **new Array** () where Array is the standard built-in constructor with that name.
- For each named own property P of O

  - a. Let *name* be the string value that is the name of *P*.
    b. Append a property to *array* as if by calling the standard built-in method
  - Array.prototype.push with array as the this value, and with argument name.

4. Return array.

#### NOTE

If O is a String instance, the set of own properties processed in step 3a does not include the implicit properties defined in 15.5.5.2 that correspond to character positions of the object's [[PrimitiveValue]] string.

#### 15.2.3.5 **Object.create** ( **O** [, **Properties**] )

The create function creates a new object with a specified prototype. When the create function is called, the following steps are taken:

- If Type(O) is not Object throw a **TypeError** exception.
- Let obj be the result of creating a new object as if by the expression new Object() where Object is the standard built-in constructor with that name
- Set the [[Prototype]] internal property of obj to O.

Add own properties to obj as if by calling the standard built-in function Object.defineProperties with arguments obj and Properties.

Return obi.

#### 15.2.3.6 **Object.defineProperty** (O, P, Attributes)

The defineProperty function is used to add an own properties and/or update the attributes of existing own property of an object. When the defineProperty function is called, the following steps are taken:

- If Type(O) is not Object throw a TypeError exception.
- Let name be ToString(P).
- Let desc be the result of calling ToPropertyDescriptor with Attributes as the argument.
- Call the [[DefineOwnProperty]] internal method of O with arguments name, desc, and true.
- Return O.

**Object.defineProperties ( O, Properties )** 15.2.3.7

> The defineProperties function is used to add own properties and/or update the attributes of existing own properties of an object. When the defineProperties function is called, the following steps are taken atomically:

- If Type(O) is not Object throw a **TypeError** exception.
- Let props be ToObject(Properties).
- For each named own property name P of props,
  - a. Let descObj be the result of calling the [[GetOwnProperty]] internal method of props with *P* as the argument.
  - Let desc be the result of calling ToPropertyDescriptor with descObj as the argument.
- Call the [[DefineOwnProperty]] internal method of O with arguments P, desc, and true.
- Return Q.

- 101 -

The above algorithm is specified as a set of sequential steps that include the possibility of a exception being thrown as various intermediate points. Rather than failing after a partial update of O, this function must be implemented such that it either atomically completes all property updates successfully or fails without making any update to the properties of object O.

#### 15.2.3.8 **Object.seal** (**O**)

When the seal function is called, the following steps are taken:

## If Type(O) is not Object throw a **TypeError** exception.

- For each named own property name P of O,
  - Let *desc* be the result of calling the [[GetOwnProperty]] method of O with P.
  - If desc.[[Configurable]] is true, set desc.[[Configurable]] to false h
  - Call the [[DefineOwnProperty]] internal method of O with P, desc, and true as arguments. с.
- Set the internal [[Extensible]] internal property of O to false.
- Return O. 4.

The above algorithm is specified as a set of sequential steps that include the possibility of a exception being thrown as various intermediate points. Rather than failing after a partial update of O, this function must be implemented such that it either atomically completes all property updates successfully or fails without making any update to the properties of object O.

#### 15.2.3.9 **Object.freeze** ( **O** )

When the freeze function is called, the following steps are taken:

- If Type(*O*) is not Object throw a **TypeError** exception.

  - For each named own property name *P* of *O*, a. Let *desc* be the result of calling the [[GetOwnProperty]] method of *O* with *P*. If IsDataDescriptor(desc) then
    - i. If desc.[[Writable]] is true, set desc.[[Writable]] to false. If desc.[[Configurable]] is true, set desc.[[Configurable]] to false.

    - Call the [[DefineOwnProperty]] internal method of O with P, desc, and true as d. arguments
- Set the [[Extensible]] internal property of O to false.

Return (

The above algorithm is specified as a set of sequential steps that include the possibility of a exception being thrown as various intermediate points. Rather than failing after a partial update of O, this function must be implemented such that it either atomically completes all updates successfully or fails without making any update to object O.

#### 15.2.3.10 Object.preventExtensions (O)

When the preventExtensions function is called, the following steps are taken:

- If Type(O) is not Object throw a **TypeError** exception.
- Set the [[Extensible]] internal property of O to false.
- Return O.

#### 15.2.3.11 Object.isSealed (O)

When the isSealed function is called with argument O, the following steps are taken:

- If Type(O) is not Object throw a **TypeError** exception.
- For each named own data property P of O,
  - a. Let desc be the result of calling the [[GetOwnProperty]] internal method of O with P. If the desc.[[Configurable]] is true, then return false. b.
- If the [[Extensible]] internal property of O is false, then return true.
- Otherwise, return false.

### 15.2.3.12 Object.isFrozen (O)

When the **isFrozen** function is called with argument O, the following steps are taken:

- If Type(O) is not Object throw a **TypeError** exception.
- For each named own data property name P of O,
  - a. Let *desc* be the result of calling the [[GetOwnProperty]] method of O with P.

	- 102 -	
	b. If IsDataDescriptor( <i>desc</i> ) then	
	i. If desc.[[Writable]] is true, return false.	
	<ul> <li>c. If desc.[[Configurable]] is true, then return false.</li> <li>3. If the [[Extensible]] internal property of O is true, then return false.</li> </ul>	
	4. Otherwise, return true.	
<u>15.2.3.13</u>	<b>Object.isExtensible (O)</b> When the <b>isExtensible</b> function is called with argument O, the following steps are taken:	
	1. If Type(O) is not Object throw a <b>TypeError</b> exception.	
	<ol> <li>Return the Boolean value of the [[Extensible]] internal property of O.</li> </ol>	
<u>15.2.3.14</u>	<u>Object.keys ( O )</u>	
	When the <b>keys</b> function is called with argument O, the following steps are taken:	
	<ol> <li>If the Type(O) is not Object, throw a TypeError exception.</li> <li>Let array be the result of creating a new Object as if by the expression new Array () where</li> </ol>	
	<ul> <li>Array is the standard built-in constructor with that name.</li> <li>For each own enumerable property of O, append the key string of the property to array.</li> </ul>	
	<u>4. Return array.</u>	
	<u>NOTE</u> If an implementation defines a specific order of enumeration for the for-in statement, Object.keys must	
	return that same order.	
	Properties of the Object Prototype Object	
	The value of the internal [[Prototype]] property of the Object prototype object is <b>null</b> , the value of the internal [[Class]] property is <b>"Object"</b> , and the value of the internal [[Extensible]] property is <b>true</b> .	Deleted: and
15.2.4.1	Object.prototype.constructor	
	The initial value of Object.prototype.constructor is the built-in Object constructor.	
15.2.4.2	Object.prototype.toString ()	
	When the tostring method is called, the following steps are taken:	
	<ol> <li>Let O be the result of calling ToObject passing the this object as the argument.</li> <li>Get the [[Class]] property of Q.</li> </ol>	<b>Deleted:</b> this object
	<ol> <li>Compute a string value by concatenating the three strings "[object ", Result(2), and "]".</li> <li>Return Result(3).</li> </ol>	Deleted: 1
15.2.4.3	4. Keium Kesung). Object.prototype.toLocaleString ( )	Deleted: 2
10.2.110	When the toLocaleString method is called, the following steps are taken:	
	1. Let <i>Q</i> be the result of calling ToObject passing the <b>this</b> object as the argument.	
	<ol> <li><u>Call the [[Get]] internal method of <i>O</i> passing "toString" as the argument.</u></li> <li>If IsCallable(Result(2)) is false, throw a TypeError exception.</li> </ol>	
	<ul> <li><u>4. Call the [[Call]] internal method of Result(2) passing O as the this value and no arguments.</u></li> <li><u>5. Return Result(4)</u>.</li> </ul>	
	NOTE 1	<b>Deleted:</b> <#>This function returns the result of
	This function is provided to give all Objects a generic toLocaleString interface, even though not all may use it. Currently, Array, Number, and Date provide their own locale-sensitive	calling toString().¶
	toLocaleString methods.	
	NOTE 2	
	The first parameter to this function is likely to be used in a future version of this standard; it is recommended that implementations do not use this parameter position for anything else.	
15.2.4.4	Object.prototype.valueOf ( )	
	The <b>valueOf</b> method returns its <b>this</b> value. If the object is the result of calling the Object constructor with a best chiese $(5, 2, 2, 1)$ it is implementation defined whether <b>returns</b> its <b>this</b> value or	
	with a host object (15.2.2.1), it is implementation-defined whether <b>valueOf</b> returns its <b>this</b> value or another value such as the host object originally passed to the constructor	

12 January 2009

another value such as the host object originally passed to the constructor.

		I		
	- 103 -			
15.2.4.5	Object.prototype.hasOwnProperty (V)			
	When the <b>hasOwnProperty</b> method is called with argument V, the following steps are taken:			
	<ol> <li>Let O be the result of calling ToObject passing the this object as the argument.</li> <li>Call ToString(V).</li> </ol>	l		
	3. <u>Call the [[GetOwnProperty]] internal method of <i>O</i> passing Result(2) as the argument,</u>			<b>Deleted:</b> If <i>O</i> doesn't have a property with
	<ol> <li><u>If Result(3) is undefined, return false.</u></li> <li>Return true.</li> </ol>	ļ		the name given by Result(2), return <b>false</b>
	5. Ketuni true.			
	NOTE Unlike [[HasProperty]] (8.6.2.4), this method does not consider objects in the prototype chain.			
15.2.4.6	Object.prototype.isPrototypeOf (V)			
	When the <b>isPrototypeOf</b> method is called with argument V, the following steps are taken:			
	1. Let O be the result of calling ToObject passing the this object as the argument.	l		
	<ol> <li>If V is not an object, return false.</li> <li>Let V be the value of the [[Prototype]] property of V.</li> </ol>			
	4. if V is <b>null</b> , return <b>false</b>			
	<ol> <li>If O and V refer to the same object, return true.</li> <li>Go to step 3.</li> </ol>			<b>Deleted:</b> or if they refer to objects joined to each other (13.1.2)
			<u> </u>	
15.2.4.7	<b>Object.prototype.propertyIsEnumerable (V)</b> When the <b>propertyIsEnumerable</b> method is called with argument V, the following steps are			
	taken:			
	1. Let O be the result of calling ToObject passing the this object as the argument.			
	2. Call ToString( $V$ ).			
	<ol> <li><u>Call the [[GetOwnProperty]] internal method of O passing Result(2) as the argument</u></li> <li>If Result(3) is <u>undefined</u>, return <u>false</u>.</li> </ol>			<b>Deleted:</b> If <i>O</i> doesn't have a property with the name given by Result(2), return <b>false</b>
	5. Return the value of Result(3).[[Enumerable]]			<b>Deleted:</b> <#>If the property has the
	NOTE		<u> </u>	DontEnum attribute, return false.¶ Deleted: true
	This method does not consider objects in the prototype chain.			Deleted. true
	Properties of Object Instances			
(	Object instances have no special properties beyond those inherited from the Object prototype object.			
	nction Objects			
	The Function Constructor Called as a Function			
	When <b>Function</b> is called as a function rather than as a constructor, it creates and initialises a new Function object. Thus the function call <b>Function</b> () is equivalent to the object creation expression			
1	<b>new Function ()</b> with the same arguments.			
15.3.1.1	Function (p1, p2, , pn, body)			
	When the Function function is called with some arguments $p1, p2,, pn, body$ (where n might be			
	0, that is, there are no "p" arguments, and where <i>body</i> might also not be provided), the following steps are taken:			
	1. Create and return a new Function object as if the standard built-in constructor Function was used			Deleted: function
	in a new expression, with the same arguments (15.3.2.1).		<u> </u>	Deleted: had been called
15.3.2	The Function Constructor	ļ	<u> </u>	
	When Function is called as part of a new expression, it is a constructor: it initialises the newly created			
(	object.			
15.3.2.1	new Function (p1, p2, , pn, body)			
	The last argument specifies the body (executable code) of a function; any preceding arguments specify			
	formal parameters.			
	12 January 2009			

- 104 -

When the **Function** constructor is called with some arguments *p1*, *p2*, ..., *pn*, *body* (where *n* might be 0, that is, there are no "p" arguments, and where body might also not be provided), the following steps are taken:

- Let *P* be the empty string. 1.
- If no arguments were given, let *body* be the empty string and go to step 13. 2.
- 3. If one argument was given, let *body* be that argument and go to step 13.
- 4 Let Result(4) be the first argument.
- Let P be ToString(Result(4)). 5
- 6. Let *k* be 2.
- If k equals the number of arguments, let body be the k<sup>th</sup> argument and go to step 13.
   Let Result(8) be the k<sup>th</sup> argument.
- Call ToString(Result(8)).
- 10. Let P be the result of concatenating the previous value of P, the string ", " (a comma), and
  - Result(9)
- 11. Increase k by 1
- 12. Go to step 7.
- 13. Call ToString(body).
- 14. If *P* is not parsable as a *FormalParameterList*<sub>opt</sub> then throw a **SyntaxError** exception. 15. If *body* is not parsable as *FunctionBody* then throw a **SyntaxError** exception.
- 16. Create a new Function object as specified in 13.2 with parameters specified by parsing P as a FormalParameterList<sub>opt</sub> and body specified by parsing body as a FunctionBody. Pass in the Global Environment as the Scope parameter and the empty string as Name.
- 17. Return Result(16).

A prototype property is automatically created for every function, to provide for the possibility that the function will be used as a constructor.

It is permissible but not necessary to have one argument for each formal parameter to be specified. For example, all three of the following expressions produce the same result:

new Function("a", "b", "c", "return a+b+c")

new Function("a, b, c", "return a+b+c")

new Function("a,b", "c", "return a+b+c")

#### 15.3.3 **Properties of the Function Constructor**

The value of the internal [[Prototype]] property of the Function constructor is the Function prototype object (15.3.4).

The value of the internal [[Extensible]] property of the Function constructor is true. The Function constructor has the following properties:

#### 15.3.3.1 Function.prototype

The initial value of Function.prototype is the Function prototype object (15.3.4).

This property has the attributes { [[Writable]]: false, [[Enumerable]]: false, [[Configurable]]: false, }.

#### 15.3 .3.2 **Function.length**

The is a data property with an initial value of 1. This property has the attributes { [[Writable]]: false, [[Enumerable]]: false, [[Configurable]]: false }.

#### 15.3.4 **Properties of the Function Prototype Object**

The Function prototype object is itself a Function object (its [[Class]] is "Function") that, when invoked, accepts any arguments and returns undefined.

The value of the internal [[Prototype]] property of the Function prototype object is the Object prototype object (15.3.2.1). The initial value of the internal [[Extensible]] property of the Function prototype object is true.

12 January 2009

Deleted: a scope chain consisting of the global object

Deleted: Besides the internal properties and the length property (whose value is 1), the

Deleted: DontEnum, DontDelete, ReadOnly

It is a function with an "empty body"; if it is invoked, it merely returns **undefined**.

The Function prototype object does not have a **valueOf** property of its own; however, it inherits the **valueOf** property from the Object prototype Object.

#### 15.3.4.1 Function.prototype.constructor

The initial value of **Function.prototype.constructor** is the built-in **Function** constructor.

#### 15.3.4.2 Function.prototype.toString ()

An implementation-dependent representation of the function is returned. This representation has the syntax of a *FunctionDeclaration*. Note in particular that the use and placement of white space, line terminators, and semicolons within the representation string is implementation-dependent.

The **toString** function is not generic; it throws a **TypeError** exception if its **this** value is not a Function object. Therefore, it cannot be transferred to other kinds of objects for use as a method.

### 15.3.4.3 Function.prototype.apply (thisArg, argArray)

The **apply** method takes two arguments, *thisArg* and *argArray*, and performs a function call using the [[Call]] property of the object. If the object does not have a [[Call]] property, a **TypeError** exception is thrown.

The called function is passed this Arg as the this value.

If argArray is **null** or **undefined**, the called function is passed no arguments. Otherwise, if argArray is neither an array nor an arguments object (see  $10, \underline{3.2}$ ), a **TypeError** exception is thrown. If argArray is either an array or an arguments object, the function is passed the (ToUint32(argArray.length)) arguments argArray[0], argArray[1], ..., argArray[ToUint32(argArray.length)–1].

The length property of the apply method is 2.

### 15.3.4.4 Function.prototype.call (thisArg [, arg1 [, arg2, ... ]])

The **call** method takes one or more arguments, *thisArg* and (optionally) *arg1*, *arg2* etc, and performs a function call using the [[Call]] property of the object. If the object does not have a [[Call]] property, a **TypeError** exception is thrown. The called function is passed *arg1*, *arg2*, etc. as the arguments.

The called function is passed *thisArg* as the **this** value.

1. The length property of the call method is 1.

#### 15.3.4.5 Function.prototype.bind (thisArg [, arg1 [, arg2, ...]])

The bind method takes one or more arguments, thisArg and (optionally) arg1, arg2, etc, and returns a new function object by performing the following steps:

- 1. Let T be this Arg.
- 2. Let G be the this object
- 3. If IsCallable(G) is false, throw a TypeError exception.
- 4. Let *A* be a new (possibly empty) internal list of all of the argument values provided after *thisArg* (arg1, arg2 etc), in order.
- 5. Create a new native ECMAScript object and let F be that object.
- 6. Set the [[Class]] property of F to "Function"
- 7. Set the [[Prototype]] property of *F* to the standard built-in Function prototype object as specified in 15.3.3.1.
- 8. Set the [[Call]] property of *F* as described in 15.3.4.5.1.
- 9. Set the [[Construct]] property of *F* as described in 15.3.4.5.2.

10. [The [[Scope]] property of *F* has no observable effect, and so can be ignored. 11. If the [[Class]] property of *G* is "Function", then

- a. Get the **length** property of G.
- b. Let L be Result(11a) minus the length of A.
- c. Set the length property of F to either 0 or L, whichever is larger.

12. Else set the **length** property of *F* to 0.

- 13. The length property of F is given attributes as specified in 15.3.5.1.
- 14. Set the [[Extensible]] property of F to true.

12 January 2009

 Deleted: If thisArg is null or undefined, the

 Deleted: the global object as the this value.

 Otherwise, the called function is passed

 ToObject(

 Deleted: )

 Deleted: 1.8

Deleted: If *thisArg* is null or undefined, the Deleted: the global object as the this value. Otherwise, the called function is passed ToObject( Deleted: )

**Comment [pL12]:** Rationale: A [[Scope]] property of F would have no observalble effect so it can be ignored.

- 105 -

- 106 -

- 15. If the [[Class]] property of G is "Function", then
  - Get the prototype property of G a.
    - Set the **prototype** property of  $\overline{F}$  to Result(15a).
- 16. Else
  - Create a new object as would be constructed by the expression new Object() where **Object** is the standard built-in constructor with that name.
  - Set the constructor property of Result(16a) to F. This property has attributes {
  - [[Writable]]: true, [[Enumerable]]: false, [[Configurable]]: true }.
  - Set the prototype property of F to Result(16a).
- 17. The prototype property of F is given attributes as specified in 15.3.5.2.

## 18. Return F.

## 15.3.4.5.1 [[Call]]

When executed with zero or more arguments, F uses the values of T, G and A that were associated with it at its creation, and the following steps are taken:

- Let Args be a new internal list containing the same values as the list A in the same order
- followed by the argument list passed to F in the same order.
- Invoke the [[Call]] method of F providing T as the this value and providing Args as the
- arguments.
- Return Result(3).

### 15.3.4.5.2 [[Construct]]

When executed with zero or more arguments, F uses the values of G and A that were associated with it at its creation, and the following steps are taken:

- If G has no [[Construct]] method, a TypeError exception is thrown.
- Let Args be a new internal list containing the same values as the list A in the same order followed by the argument list passed to F in the same order. Invoke the [[Construct]] method of F providing undefined as the **this** value and providing Args
- as the arguments
- Return Result(3).

#### 15.3.5 **Properties of Function Instances**

In addition to the required internal properties, every function instance has a [[Call]] property, a [[Construct]] property and a [[Scope]] property (see 8.6.2 and 13.2). The value of the [[Class]] property is "Function"

#### 15.3.5.1 length

The value of the length property is an integer that indicates the "typical" number of arguments expected by the function. However, the language permits the function to be invoked with some other number of arguments. The behaviour of a function when invoked on a number of arguments other than the number specified by its length property depends on the function. This property has the attributes { [[Writable]]: false, [[Enumerable]]: false, [[Configurable]]: false, }.

#### 15.3.5.2 prototype

The value of the prototype property is used to initialise the internal [[Prototype]] property of a newly created object before the Function object is invoked as a constructor for that newly created object. This property has the attribute { [[Writable]]: true, [[Enumerable]]: false, [[Configurable]]: false ]

#### 15.3.5.3 [[HasInstance]] (V)

Assume F is a Function object.

When the [[HasInstance]] method of F is called with value V, the following steps are taken:

- 1. If V is not an object, return false.
- 2. Call the [[Get]] method of F with property name "prototype".
- 3. Let O be Result(2).
- 4. If O is not an object, throw a TypeError exception.
- 5. Let V be the value of the [[Prototype]] property of V.
- 6. If V is **null**, return **false**.

12 January 2009

# Deleted: usually Deleted: DontDelete, ReadOnly, DontEnum

Deleted: DontDelete

- 107 -

- 7. If O and V refer to the same object, return true.
- 8. Go to step 5.

### 15.3.5.4 name

The value of the name property is the name of the function, or an empty string if the function is anonymous. This property has the attributes {[[Writable]]: false, [[Enumerable]]: false, [[Configurable]]: false }.

## 15.4 Array Objects

Array objects give special treatment to a certain class of property names. A property name P (in the form of a string value) is an *array index* if and only if ToString(ToUint32(P)) is equal to P and ToUint32(P) is not equal to  $2^{32}$ . I. Every Array object has a **length** property whose value is always a nonnegative integer less than  $2^{32}$ . The value of the **length** property is numerically greater than the name of every property whose name is an array index; whenever a property of an Array object is created or changed, other properties are adjusted as necessary to maintain this invariant. Specifically, whenever a property is added whose name is an array index; and whenever the **length** property is changed, every property whose name is an array index; and whenever the **length** property is changed, every property whose name is an array index; and whenever the **length** property is changed, every property whose name is an array index; and whenever the **length** property is changed, every property whose name is an array index; and whenever the **length** property is changed, other properties of the array index; and whenever the **length** property is changed. This constraint applies only to properties of the Array object itself and is unaffected by **length** or array index properties that may be inherited from its prototype.

#### 15.4.1 The Array Constructor Called as a Function

When **Array** is called as a function rather than as a constructor, it creates and initialises a new Array object. Thus the function call **Array**(...) is equivalent to the object creation expression **new Array**(...) with the same arguments.

### 15.4.1.1 Array ([item1[,item2[,...]])

When the **Array** function is called the following steps are taken:

1. Create and return a new Array object exactly as if the <u>standard built-in</u> constructor <u>Array was</u> used in a **new** expression with the same arguments (15.4.2).

#### 15.4.2 The Array Constructor

When **Array** is called as part of a **new** expression, it is a constructor: it initialises the newly created object.

## 15.4.2.1 new Array ([item0[,item1[,...]]])

This description applies if and only if the Array constructor is given no arguments or at least two arguments.

The [[Prototype]] property of the newly constructed object is set to the original Array prototype object, the one that is the initial value of **Array.prototype** (15.4.3.1).

The [[Class]] property of the newly constructed object is set to "Array".

The [[Extensible]] property of the newly constructed object is set to true.

The length property of the newly constructed object is set to the number of arguments.

The **0** property of the newly constructed object is set to *item0* (if supplied); the **1** property of the newly constructed object is set to *item1* (if supplied); and, in general, for as many arguments as there are, the k property of the newly constructed object is set to argument k, where the first argument is considered to be argument number **0**.

### 15.4.2.2 new Array (len)

The [[Prototype]] property of the newly constructed object is set to the original Array prototype object, the one that is the initial value of **Array.prototype** (15.4.3.1). The [[Class]] property of the newly constructed object is set to "**Array**". <u>The [[Extensible]] property of the newly constructed object is set to true.</u>

12 January 2009

Deleted: array
Deleted: had been called

**Deleted:** or if they refer to objects joined to each other (13.1.2)

If the argument *len* is a Number and ToUint32(*len*) is equal to *len*, then the **length** property of the newly constructed object is set to ToUint32(*len*). If the argument *len* is a Number and ToUint32(*len*) is not equal to *len*, a **RangeError** exception is thrown.

If the argument *len* is not a Number, then the **length** property of the newly constructed object is set to **1** and the **0** property of the newly constructed object is set to *len*.

#### 15.4.3 Properties of the Array Constructor

The value of the internal [[Prototype]] property of the Array constructor is the Function prototype object (15.3.4).

Besides the internal properties and the **length** property (whose value is 1), the Array constructor has the following properties:

### 15.4.3.1 Array.prototype

The initial value of Array.prototype is the Array prototype object (15.4.4).

This property has the attributes { [[Writable]]: false, [[Enumerable]]: false, [[Configurable]]: false, }.

### <u>15.4.3.2 Array.isArray ( arg )</u>

The isArray function takes one argument *arg*, and returns the Boolean value **true** if the argument is an object whose [[Class]] internal property has the string value "Array", or whose [[Prototype]] internal property has the value of the original **Array**, prototype; otherwise it return **false**.

### 15.4.4 Properties of the Array Prototype Object

The value of the internal [[Prototype]] property of the Array prototype object is the Object prototype object (15.2.3.1).

The Array prototype object is itself an array; its [[Class]] is "**Array**", and it has a **length** property (whose initial value is +0) and the special internal [[<u>Throwing</u>Put]] method described in <u>15.4.5.1</u>.

In following descriptions of functions that are properties of the Array prototype object, the phrase "this object" refers to the object that is the **this** value for the invocation of the function. It is permitted for the **this** to be an object for which the value of the internal [[Class]] property is not "**Array**".

#### NOTE

The Array prototype object does not have a **valueOf** property of its own; however, it inherits the **valueOf** property from the Object prototype Object.

### 15.4.4.1 Array.prototype.constructor

The initial value of Array.prototype.constructor is the built-in Array constructor.

### 15.4.4.2 Array.prototype.toString ()

The result of calling this function is the same as if the <u>standard</u> built-in <u>method</u> <u>Array.prototype.join</u> were invoked for this object with no argument.

The **toString** function is not generic; it throws a **TypeError** exception if its **this** value is not an Array object. Therefore, it cannot be transferred to other kinds of objects for use as a method.

### 15.4.4.3 Array.prototype.toLocaleString ()

The elements of the array are converted to strings using their **toLocaleString** methods, and these strings are then concatenated, separated by occurrences of a separator string that has been derived in an implementation-defined locale-specific way. The result of calling this function is intended to be analogous to the result of **toString**, except that the result of this function is intended to be locale-specific.

The result is calculated as follows:

- 1. Call the [[Get]] method of this object with argument "length".
- 2. Call ToUint32(Result(1)).
- 3. Let *separator* be the list-separator string appropriate for the host environment's current locale (this is derived in an implementation-defined way).
- 4. Call ToString(separator).

12 January 2009

Deleted: 15231

Deleted: DontEnum, DontDelete, ReadOnly

Deleted: method

- 108 -

- 109 -
- 5. If Result(2) is zero, return the empty string.
- 6. Call the [[Get]] method of this object with argument "O".
- 7. If Result(6) is **undefined** or **null**, use the empty string; otherwise, call ToObject(Result(6)).toLocaleString().
- 8. Let R be Result(7).
- 9. Let *k* be **1**.
- 10. If k equals Result(2), return R.
- 11. Let S be a string value produced by concatenating R and Result(4).
- 12. Call the [[Get]] method of this object with argument ToString(k).
- 13. If Result(12) is **undefined** or **null**, use the empty string; otherwise, call ToObject(Result(12)).toLocaleString().
- 14. Let R be a string value produced by concatenating S and Result(13).
- 15. Increase k by 1.
- 16. Go to step 10.

The toLocaleString function is not generic; it throws a **TypeError** exception if its **this** value is not an Array object. Therefore, it cannot be transferred to other kinds of objects for use as a method. *NOTE* 

The first parameter to this function is likely to be used in a future version of this standard; it is recommended that implementations do not use this parameter position for anything else.

## 15.4.4.4 Array.prototype.concat ( [ item1 [ , item2 [ , ... ] ] ] )

When the **concat** method is called with zero or more arguments *item1*, *item2*, etc., it returns an array containing the array elements of the object followed by the array elements of each argument in order.

The following steps are taken:

- 1. Let A be a new array created as if by the expression **new Array** () where **Array** is the standard built-in constructor with that name.
- 2. Let *n* be 0.
- 3. Let *E* be this object.
- 4. If E is not an Array object, go to step 16.
- 5. Let *k* be 0.
- 6. Call the [[Get]] method of E with argument "length".
- 7. If k equals Result(6) go to step 19.
- 8. Call ToString(k).
- 9. If E has a property named by Result(8), go to step 10, but if E has no property named by Result(8), go to step 13.
- 10. Call ToString(n).
- 11. Call the [[Get]] method of E with argument Result(8).
- 12. Call the [[Put]] method of A with arguments Result(10) and Result(11).
- 13. Increase n by 1.
- 14. Increase k by 1.
- 15. Go to step 7.
- 16. Call ToString(n)
- 17. Call the [[Put]] method of A with arguments Result(16) and E.
- 18. Increase n by 1.
- 19. Get the next argument in the argument list; if there are no more arguments, go to step 22.
- 20. Let *E* be Result(19).
- 21. Go to step 4.
- 22. Call the [[Put]] method of A with arguments "length" and n.
- 23. Return A.

### The length property of the concat method is 1.

### NOTE

The **concat** function is intentionally generic; it does not require that its **this** value be an Array object. Therefore it can be transferred to other kinds of objects for use as a method. Whether the **concat** function can be applied successfully to a host object is implementation-dependent.

#### 15.4.4.5 Array.prototype.join (separator)

The elements of the array are converted to strings, and these strings are then concatenated, separated by occurrences of the separator. If no separator is provided, a single comma is used as the separator.

The join method takes one argument, separator, and performs the following steps:

- 1. Call the [[Get]] method of this object with argument "length".
- 2. Call ToUint32(Result(1)).
- 3. If separator is undefined, let separator be the single-character string ", ".
- 4. Call ToString(separator).
- 5. If Result(2) is zero, return the empty string.
- 6. Call the [[Get]] method of this object with argument "O".
- 7. If Result(6) is **undefined** or **null**, use the empty string; otherwise, call ToString(Result(6)).
- 8. Let R be Result(7).
- 9. Let *k* be **1**.
- 10. If k equals Result(2), return R.
- 11. Let S be a string value produced by concatenating R and Result(4).
- 12. Call the [[Get]] method of this object with argument ToString(k).
- 13. If Result(12) is undefined or null, use the empty string; otherwise, call ToString(Result(12)).
- 14. Let R be a string value produced by concatenating S and Result(13).
- 15. Increase k by 1.
- 16. Go to step 10.

The length property of the join method is 1.

NOTE

The join function is intentionally generic; it does not require that its this value be an Array object. Therefore, it can be transferred to other kinds of objects for use as a method. Whether the join function can be applied successfully to a host object is implementation-dependent.

#### 15.4.4.6 Array.prototype.pop ()

The last element of the array is removed from the array and returned.

- 1. Call the [[Get]] method of this object with argument "length".
- 2. Call ToUint32(Result(1)).
- If Result(2) is not zero, go to step 6.
- 4. Call the [[Put]] method of this object with arguments "length" and Result(2).
- 5. Return undefined.
- 6. Call ToString(Result(2)-1).
- Call the [[Get]] method of this object with argument Result(6).
- Call the [[Delete]] method of this object with argument Result(6).
   Call the [[Put]] method of this object with arguments "length" and (Result(2)-1).
- 10. Return Result(7).

NOTE

The **pop** function is intentionally generic; it does not require that its **this** value be an Array object. Therefore it can be transferred to other kinds of objects for use as a method. Whether the pop function can be applied successfully to a host object is implementation-dependent.

#### 15.4.4.7 Array.prototype.push ([item1[,item2[,...]]])

The arguments are appended to the end of the array, in the order in which they appear. The new length of the array is returned as the result of the call.

When the **push** method is called with zero or more arguments *item1*, *item2*, etc., the following steps are taken:

- 1. Call the [[Get]] method of this object with argument "length".
- 2. Let *n* be the result of calling ToUint32(Result(1)).
- 3. Get the next argument in the argument list; if there are no more arguments, go to step 7.
- 4 Call the [[Put]] method of this object with arguments ToString(n) and Result(3).
- 5. Increase n by 1.

12 January 2009

### - 110 -

## - 111 -

- 6. Go to step 3.
- 7. Call the [[Put]] method of this object with arguments "length" and n.
- 8. Return n.

### The length property of the push method is 1.

### NOTE

The **push** function is intentionally generic; it does not require that its **this** value be an Array object. Therefore it can be transferred to other kinds of objects for use as a method. Whether the **push** function can be applied successfully to a host object is implementation-dependent.

## 15.4.4.8 Array.prototype.reverse ( )

The elements of the array are rearranged so as to reverse their order. The object is returned as the result of the call.

- 1. Call the [[Get]] method of this object with argument "length".
- 2. Call ToUint32(Result(1)).
- 3. Compute floor(Result(2)/2).
- 4. Let *k* be **0**.
- 5. If k equals Result(3), return this object.
- 6. Compute Result(2)-k-1.
- 7. Call ToString(k).
- 8. Call ToString(Result(6)).
- 9. Call the [[Get]] method of this object with argument Result(7).
- 10. Call the [[Get]] method of this object with argument Result(8).
- 11. If this object does not have a property named by Result(8), go to step 19.
- 12. If this object does not have a property named by Result(7), go to step 16.
- 13. Call the [[Put]] method of this object with arguments Result(7) and Result(10).
- 14. Call the [[Put]] method of this object with arguments Result(8) and Result(9).
- 15. Go to step 25.
- 16. Call the [[Put]] method of this object with arguments Result(7) and Result(10).
- 17. Call the [[Delete]] method on this object, providing Result(8) as the name of the property to delete.
- 18. Go to step 25.
- 19. If this object does not have a property named by Result(7), go to step 23.
- 20. Call the [[Delete]] method on this object, providing Result(7) as the name of the property to delete.
- 21. Call the [[Put]] method of this object with arguments Result(8) and Result(9).
- 22. Go to step 25.
- 23. Call the [[Delete]] method on this object, providing Result(7) as the name of the property to delete.
- 24. Call the [[Delete]] method on this object, providing Result(8) as the name of the property to delete.
- 25. Increase *k* by 1.26. Go to step 5.

#### NOTE

The **reverse** function is intentionally generic; it does not require that its **this** value be an Array object. Therefore, it can be transferred to other kinds of objects for use as a method. Whether the **reverse** function can be applied successfully to a host object is implementation-dependent.

### 15.4.4.9 Array.prototype.shift ( )

The first element of the array is removed from the array and returned.

- 1. Call the [[Get]] method of this object with argument "length".
- 2. Call ToUint32(Result(1)).
- 3. If Result(2) is not zero, go to step 6.
- 4. Call the [[Put]] method of this object with arguments "length" and Result(2).
- 5. Return **undefined**.
- 6. Call the [[Get]] method of this object with argument **0**.

- 112 -

- 7. Let *k* be 1.
- 8. If *k* equals Result(2), go to step 18.
- 9. Call ToString(k).
- 10. Call ToString(k-1).
- 11. If this object has a property named by Result(9), go to step 12; but if this object has no property named by Result(9), then go to step 15.
- 12. Call the [[Get]] method of this object with argument Result(9).
- 13. Call the [[Put]] method of this object with arguments Result(10) and Result(12).
- 14. Go to step 16.
- 15. Call the [[Delete]] method of this object with argument Result(10).
- 16. Increase k by 1.
- 17. Go to step 8.
- 18. Call the [[Delete]] method of this object with argument ToString(Result(2)-1).
- 19. Call the [[Put]] method of this object with arguments "length" and (Result(2)-1).
- 20. Return Result(6).

#### NOTE

The **shift** function is intentionally generic; it does not require that its **this** value be an Array object. Therefore it can be transferred to other kinds of objects for use as a method. Whether the **shift** function can be applied successfully to a host object is implementation-dependent.

#### 15.4.4.10 Array.prototype.slice (start, end)

The **slice** method takes two arguments, *start* and *end*, and returns an array containing the elements of the array from element *start* up to, but not including, element *end* (or through the end of the array if *end* is **undefined**). If *start* is negative, it is treated as (*length+start*) where *length* is the length of the array. If *end* is negative, it is treated as (*length+end*) where *length* is the length of the array. The following steps are taken:

- 1. Let A be a new array created as if by the expression **new Array** () where **Array** is the
- standard built-in constructor with that name
- 2. Call the [[Get]] method of this object with argument "length".
- Call ToUint32(Result(2)).
- 4. Call ToInteger(start).
- 5. If Result(4) is negative, use max((Result(3)+Result(4)),0); else use min(Result(4),Result(3)).
- 6. Let k be Result(5).
- 7. If end is **undefined**, use Result(3); else use ToInteger(end).
- 8. If Result(7) is negative, use max((Result(3)+Result(7)),0); else use min(Result(7),Result(3)).
- 9. Let *n* be 0.
- 10. If k is greater than or equal to Result(8), go to step 19.
- 11. Call ToString(k).
- 12. If this object has a property named by Result(11), go to step 13; but if this object has no property named by Result(11), then go to step 16.
- 13. Call ToString(n).
- 14. Call the [[Get]] method of this object with argument Result(11).
- 15. Call the [[Put]] method of A with arguments Result(13) and Result(14).
- 16. Increase k by 1.
- 17. Increase n by 1.
- 18. Go to step 10.
- 19. Call the [[Put]] method of A with arguments "length" and n.
- 20. Return A.

## The length property of the slice method is 2.

NOTE

The **slice** function is intentionally generic; it does not require that its **this** value be an Array object. Therefore it can be transferred to other kinds of objects for use as a method. Whether the **slice** function can be applied successfully to a host object is implementation-dependent.

### 15.4.4.11 Array.prototype.sort (comparefn)

The elements of this array are sorted. The sort is not necessarily stable (that is, elements that compare equal do not necessarily remain in their original order). If *comparefn* is not **undefined**, it should be a function that accepts two arguments x and y and returns a negative value if x < y, zero if x = y, or a positive value if x > y.

If comparefn is not undefined and is not a consistent comparison function for the elements of this array (see below), the behaviour of **sort** is implementation-defined. Let *len* be ToUint32(**this.length**). If there exist integers i and j and an object P such that all of the conditions below are satisfied then the behaviour of **sort** is implementation-defined:

 $0 \le i \le len$ 

 $0 \le j \le len$ 

**this** does not have a property with name ToString(*i*)

P is obtained by following one or more [[Prototype]] properties starting at this

*P* has a property with name ToString(i)

The behaviour of sort is also implementation defined if any of the following conditions are true:

The [[Extensible]] internal property of this array is **false**.

Any array index property of this array whose name has a numeric value that is a nonnegative integer less than *len* is a data property whose [[Writable]] attribute is **false**. If any property of this array whose property name is a nonnegative integer less than *len* is an accessor property.

Otherwise the following steps are taken.

1. Let obj be this object.

2. Let getLen be the result of calling the [[Get]] internal method of obj with argument "length".

3. Let len be ToUint32(getLen).

4. Perform an implementation-dependent sequence of calls to the [[Get]], [[Put]], and [[Delete]] methods of this object and to SortCompare (described below), where the first argument for each call to [[Get]], [[Put]], or [[Delete]] is a nonnegative integer less than <u>len</u> and where the arguments for calls to SortCompare are results of previous calls to the [[Get]] method.

The returned object must have the following two properties.

There must be some mathematical permutation  $\pi$  of the nonnegative integers less than Result(2), such that for every nonnegative integer j less than Result(2), if property old[j] existed, then **new**[ $\pi(j)$ ] is exactly the same value as old[j]. But if property old[j] did not exist, then **new**[ $\pi(j)$ ] does not exist.

Then for all nonnegative integers *j* and *k*, each less than Result(2), if SortCompare(*j*,*k*) < 0 (see SortCompare below), then  $\pi(j) \leq \pi(k)$ .

Here the notation old[j] is used to refer to the hypothetical result of calling the [[Get]] method of this object with argument *j* before this function is executed, and the notation new[j] to refer to the hypothetical result of calling the [[Get]] method of this object with argument *j* after this function has been executed.

A function *comparefn* is a consistent comparison function for a set of values S if all of the requirements below are met for all values a, b, and c (possibly the same value) in the set S: The notation  $a <_{CF} b$  means *comparefn*(a,b) < 0;  $a =_{CF} b$  means *comparefn*(a,b) = 0 (of either sign); and  $a >_{CF} b$  means *comparefn*(a,b) > 0.

Calling *comparefn*(*a*,*b*) always returns the same value *v* when given a specific pair of values *a* and *b* as its two arguments. Furthermore, *v* has type Number, and *v* is not NaN. Note that this implies that exactly one of  $a \leq_{CF} b$ ,  $a =_{CF} b$ , and  $a \geq_{CF} b$  will be true for a given pair of *a* and *b*.  $a =_{CF} a$  (reflexivity)

If  $a =_{CF} b$ , then  $b =_{CF} a$  (symmetry)

C	Deleted: Call
C	Deleted: this object
C	Deleted: Call
C	Deleted: Result(1)
C	Deleted: Result(2)

<sup>5.</sup> Return this object.

- 114 -

If  $a =_{CF} b$  and  $b =_{CF} c$ , then  $a =_{CF} c$  (transitivity of  $=_{CF}$ ) If  $a \leq_{CF} b$  and  $b \leq_{CF} c$ , then  $a \leq_{CF} c$  (transitivity of  $\leq_{CF}$ ) If  $a >_{CF} b$  and  $b >_{CF} c$ , then  $a >_{CF} c$  (transitivity of  $>_{CF}$ )

#### NOTE

The above conditions are necessary and sufficient to ensure that compare fn divides the set S into equivalence classes and that these equivalence classes are totally ordered.

## NOTE 2

#### Calling comparefn(a, b) does not modify the this object.

When the SortCompare abstract operation is called with two arguments j and k, the following steps are taken:

- 1. Let jString be ToString(j).
- Let *kString* ToString(k).
   If this object does not have a property named by *iString*, and this object does not have a property named by kString, return +0.
- If this object does not have a property named by *iString*, return 1.
- 5. If this object does not have a property named by <u>kString</u>, return -1.
- 6. Let x be the result of calling the [[Get]] internal method of this object with argument *iString*.
- Let y be the result of calling the [[Get]] internal method of this object with argument kString.
- 8. If x and y are both undefined, return +0.
- 9. If x is undefined, return 1.
- 10. If v is undefined, return -1
- 11. If the argument comparefn is not undefined, then
  - a. Return the result of calling the [[Call]] internal method of comparefn passing undefined as the this value and with arguments x and y.
- 12. Let *xString* be ToString(*x*).
- 13. Let *yString* be ToString(y).
- 14. If <u>*xString*</u>  $\leq$  <u>*yString*</u>, return -1.
- 15. If <u>xString</u> > <u>vString</u>, return 1.
   16. Return +0.

#### NOTE 1

Because non-existent property values always compare greater than undefined property values, and undefined always compares greater than any other value, undefined property values always sort to the end of the result, followed by non-existent property values.

### NOTE 2

The sort function is intentionally generic; it does not require that its this value be an Array object. Therefore, it can be transferred to other kinds of objects for use as a method. Whether the sort function can be applied successfully to a host object is implementation-dependent.

#### 15.4.4.12 Array.prototype.splice (start, deleteCount [, item1 [, item2 [, ... ]]])

When the splice method is called with two or more arguments start, deleteCount and (optionally) item1, item2, etc., the deleteCount elements of the array starting at array index start are replaced by the arguments *item1*, *item2*, etc. The following steps are taken:

- 1. Let A be a new array created as if by the expression **new Array** () where **Array** is the standard built-in constructor with that name.
- 2. Call the [[Get]] method of this object with argument "length".
- Call ToUint32(Result(2)). 3.
- 4. Call ToInteger(start).
- 5. If Result(4) is negative, use max((Result(3)+Result(4)),0); else use min(Result(4),Result(3)).
- 6. Compute min(max(ToInteger(deleteCount),0),Result(3)-Result(5)).
- 7. Let k be 0.
- 8. If k equals Result(6), go to step 16.
- 0 Call ToString(Result(5)+k).
- 10. If this object has a property named by Result(9), go to step 11; but if this object has no property named by Result(9), then go to step 14.

Deleted: operator
Deleted: Call
Deleted: Call
Deleted: Result(1)
Deleted: Result(2)
Deleted: Result(1)
Deleted: Result(2)
Deleted: Call
Deleted: Result(1)
Deleted: Call
Deleted: Result(2)
<b>Deleted:</b> Let x be Result(6).¶ Let y be Result(7).¶
Deleted: go to step 16.
Deleted: Call
Deleted: Return Result(14).¶ Call
Deleted: Call
Deleted: Result(16)
Deleted: Result(17)
Deleted: Result(16)
Deleted: Result(17)

- 11. Call ToString(k).
- 12. Call the [[Get]] method of this object with argument Result(9).
- 13. Call the [[Put]] method of A with arguments Result(11) and Result(12).

- 115 -

- 14. Increment k by 1.
- 15. Go to step 8.
- 16. Call the [[Put]] method of A with arguments "length" and Result(6).
- 17. Compute the number of additional arguments *item1*, *item2*, etc.
- 18. If Result(17) is equal to Result(6), go to step 48.
- 19. If Result(17) is greater than Result(6), go to step 37.
- 20. Let k be Result(5).
- 21. If k is equal to (Result(3)–Result(6)), go to step 31.
- 22. Call ToString(k+Result(6)).
- 23. Call ToString(k+Result(17)).

24. If this object has a property named by Result(22), go to step 25; but if this object has no property named by Result(22), then go to step 28.

- 25. Call the [[Get]] method of this object with argument Result(22).
- 26. Call the [[Put]] method of this object with arguments Result(23) and Result(25).
- 27. Go to step 29.
- 28. Call the [[Delete]] method of this object with argument Result(23).
- 29. Increase k by 1.
- 30. Go to step 21.
- 31. Let k be Result(3).
- 32. If k is equal to (Result(3)-Result(6)+Result(17)), go to step 48.
- 33. Call ToString(k-1).
- 34. Call the [[Delete]] method of this object with argument Result(33).
- 35. Decrease k by 1.
- 36. Go to step 32.
- 37. Let k be (Result(3)–Result(6)).
- 38. If k is equal to Result(5), go to step 48.
- 39. Call ToString(k+Result(6)-1).
- 40. Call ToString(k+Result(17)-1)
- 41. If this object has a property named by Result(39), go to step 42; but if this object has no property named by Result(39), then go to step 45
- 42. Call the [[Get]] method of this object with argument Result(39).
- 43. Call the [[Put]] method of this object with arguments Result(40) and Result(42).
- 44. Go to step 46.45. Call the [[Delete]] method of this object with argument Result(40).
- 46. Decrease k by 1.
- 47. Go to step 38.
- 48. Let k be Result(5).
- 49. Get the next argument in the part of the argument list that starts with *item1*; if there are no more arguments, go to step 53.
- 50. Call the [[Put]] method of this object with arguments ToString(k) and Result(49).
- 51. Increase k by 1.
- 52. Go to step 49.
- 53. Call the [[Put]] method of this object with arguments "length" and (Result(3)-
- Result(6)+Result(17)).
- 54. Return A.

### The length property of the splice method is 2.

NOTE

The splice function is intentionally generic; it does not require that its this value be an Array object. Therefore it can be transferred to other kinds of objects for use as a method. Whether the splice function can be applied successfully to a host object is implementation-dependent.

## 15.4.4.13 Array.prototype.unshift ( [ item1 [ , item2 [ , ... ] ] ] )

The arguments are prepended to the start of the array, such that their order within the array is the same as the order in which they appear in the argument list.

When the **unshift** method is called with zero or more arguments *item1*, *item2*, etc., the following steps are taken:

- 1. Call the [[Get]] method of this object with argument "length".
- Call ToUint32(Result(1)). 2
- 3 Compute the number of arguments.
- 4. Let k be Result(2).
- 5. If k is zero, go to step 15.
- 6. Call ToString(k-1).
- Call ToString(k+Result(3)-1).
- 8. If this object has a property named by Result(6), go to step 9; but if this object has no property named by Result(6), then go to step 12.
- 9. Call the [[Get]] method of this object with argument Result(6).
- 10. Call the [[Put]] method of this object with arguments Result(7) and Result(9).
- 11. Go to step 13.
- 12. Call the [[Delete]] method of this object with argument Result(7).
- 13. Decrease k by 1.
- 14. Go to step 5.
- 15. Let *k* be 0.
- 16. Get the next argument in the part of the argument list that starts with *item1*; if there are no more arguments, go to step 21.
- 17. Call ToString(k).
- 18. Call the [[Put]] method of this object with arguments Result(17) and Result(16).
- 19. Increase k by 1.
- 20. Go to step 16.
- 21. Call the [[Put]] method of this object with arguments "length" and (Result(2)+Result(3)).
- 22. Return (Result(2)+Result(3)).

The length property of the unshift method is 1.

#### NOTE

The unshift function is intentionally generic; it does not require that its this value be an Array object. Therefore it can be transferred to other kinds of objects for use as a method. Whether the unshift function can be applied successfully to a host object is implementation-dependent.

#### 15.4.4.14 Array.prototype.indexOf ( searchElement [ , fromIndex ] )

indexOf compares searchElement to the elements of the array, in ascending order, using strict equality, and if found at one or more positions, returns the index of the first such position; otherwise, -<u>1 is returned.</u>

The optional second argument fromIndex defaults to 0 (i.e. the whole array is searched). If it is greater than or equal to the length of the array, -1 is returned, i.e. the array will not be searched. If it is negative, it is used as the offset from the end of the array to compute *fromIndex*. If the computed index is less than 0, the whole array will be searched.

When the **indexOf** method is called with one or two arguments, the following steps are taken:

- 1. Let E be this object.
- Call the [[Get]] method of E with the argument "length".
- Call ToUint32(Result(2)).
- If Result(3) is 0 go to step 18.
- Call ToInt32(fromIndex) (if fromIndex is undefined this step produces 0).
- 6. Let *n* be Result(5).
- If *n* is greater than or equal to Result(3) go to step 18.
- If n is greater than or equal to 0, let k be n, and go to step 11.
- Let k be Result(3) abs(n).
- 10. If k is less than 0, let k be 0.
- 11. Call ToString(k).
- 12. Call the [[Get]] method of E with the argument Result(11).
- 13. Perform the comparison SameValue(searchElement, Result(12)).
- 14. If Result(13) is false go to step 16.

12 January 2009

Comment [pL13]: From Lars: I am reasonably confident that this algorithm is not consistent with the one published as part of the JS1.6 spec:

http://developer.mozilla.org/en/docs/Core\_JavaScript\_1.5\_ Reference:Objects:Array:indexOf

In particular, note how the latter algorithm only performs

comparison if the index is present in the array, whereas steps 12-14

simply call [[Get]] and use the result. I am also not confident that

the bounds computations are equivalent.

(As it happens I'm not sure that the code on the mozilla site

what we want either, in particular, unlike array methods in ES3 it

does not appear to bound the length above at 2^32-1, for better or worse)

Anyway, anything that isn't essentially 100% compatible with the

published 1.6 spec will also not be compatible with what's in ES4.

- 117 -

15. Return k. 16. Increase k by 1. 17. If k is less than Result(3) go to step 11. 18. Return -1.

NOTE

**dexOf** function is intentionally generic; it does not require that its **this** value be an Array The is object. Therefore it can be transferred to other kinds of objects for use as a method. Whether the **indexOf** function can be applied successfully to a host object is implementation-dependent.

#### 15.4.4.15 Array.prototype.lastIndexOf ( searchElement [ , fromIndex ] )

**lastIndexOf** compares *searchElement* to the elements of the array in descending order using strict equality, and if found at one or more positions, returns the index of the last such position; otherwise, -1 is returned.

The optional second argument *fromIndex* defaults to the array's length (i.e. the whole array is searched). If it is greater than or equal to the length of the array, the whole array will be searched. If it is negative, it is used as the offset from the end of the array to compute *fromIndex*. If the computed index is less than 0, -1 is returned.

When the **lastIndexOf** method is called with one or two arguments, the following steps are taken:

- Let E be this object.
- Call the [[Get]] method of E with the argument "length".
- Call ToUint32(Result(2)). 3.
- If Result(3) is 0 go to step 1
- Call ToInt32(fromIndex) (if fromIndex is undefined this step produces the same values as Result(3)).
- Let n be Result(5).
- If n is greater than or equal to Result(3), let k be Result(3) 1, and go to step 11.
- If n is greater than or equal to 0, let k be n, and go to step 11.
- 9. Let k be Result(3) abs(n). 10. If k is less than 0 go to step 18.
- 11. Call ToString(k).
- 12. Call the [[Get]] method of E with the argument Result(11).
- 13. Perform the comparison SameValue(searchElement, Result(12)).
- 14. If Result(13) is false go to step 16.
- <u>15. Return k.</u> 16. Decrease k by 1
- 17. If k is greater than or equal to 0 go to step 11.

18. Return -1.

<u>NOTE</u>

The lastIndexOf function is intentionally generic; it does not require that its this value be an Array object. Therefore it can be transferred to other kinds of objects for use as a method. Whether the lastIndexOf function can be applied successfully to a host object is implementation-dependent.

## 15.4.4.16 Array.prototype.every ( callbackfn [ , thisArg ] )

callbackfn should be a function that accepts three arguments and returns the boolean value true or false. every calls the provided callback, as a function, once for each element present in the array, in ascending order, until it finds one where *callbackfn* returns **false**. If such an element is found, **every** immediately returns false. Otherwise, if callbackfn returned true for all elements, every will return true. callbackfn is called only for indexes of the array which have assigned values; it is not called for indexes which have been deleted or which have never been assigned values.

If a this Arg parameter is provided, it will be used as the this value for each invocation of the callback. If it is not provided, undefined is used instead.

callbackfn is called with three arguments: the value of the element, the index of the element, and the Array object being traversed.

every does not mutate the array on which it is called.

- 118 -

The range of elements processed by **every** is set before the first call to *callbackfn*. Elements which are appended to the array after the call to every begins will not be visited by callbackfn. If existing elements of the array are changed, their value as passed to callbackfn will be the value at the time every visits them; elements that are deleted are not visited. every acts like the "for all" quantifier in mathematics. In particular, for an empty array, it returns true.

When the **every** method is called with one or two arguments, the following steps are taken:

- Let E be this object.
- Call the [[Get]] method of *E* with the argument "length".
- Call ToUint32(Result(2)).
- If Result(3) is 0 go to step 18.
- If Type(callbackfn) is not Object, throw a TypeError exception.
- If IsCallable(callbackfn) is false, throw a TypeError exception.
- Let O be this Arg.
- Let k be 0.
- 9. Call ToString(k).
- 10. If E does not have a property named by Result(9), go to step 16.
- 11. Call the [[Get]] method of E with argument Result(9).
- Call the [[Call]] method of callbackfn with O as the this value and arguments Result(11), k, and 12
- 13. Call ToBoolean(Result(12)).
- 14. If Result(13) is true go to step 16.
- 15. Return false.
- 16. Increase k by 1.
- 17. If k is less than Result(3) go to step 9.
- 18. Return true.
- NOTE

The **every** function is intentionally generic; it does not require that its **this** value be an Array object. Therefore it can be transferred to other kinds of objects for use as a method. Whether the every function can be applied successfully to a host object is implementation-dependent.

#### Array.prototype.some ( callbackfn [ , thisArg ] ) 15.4.4.17

callbackfn should be a function that accepts three arguments and returns the boolean value true or false. some calls the callback, as a function, once for each element present in the array, in ascending order, until it finds one where callbackin returns true. If such an element is found, some immediately returns true. Otherwise, some returns false. callbackfn is called only for indexes of the array which have assigned values; it is not called for indexes which have been deleted or which have never been assigned values.

If a this Arg parameter is provided, it will be used as the **this** value for each invocation of the callback. If it is not provided, **undefined** is used instead.

callbackfn is called with three arguments: the value of the element, the index of the element, and the Array object being traversed

some does not mutate the array on which it is called.

The range of elements processed by some is set before the first call to callbackfn. Elements that are appended to the array after the call to some begins will not be visited by callbackfn. If an existing, unvisited element of the array is changed by callbackfn, their value as passed to callbackfn will be the value at the time that some visits them; elements that are deleted are not visited.

When the **some** method is called with one or two arguments, the following steps are taken:

- Let E be this object.
- Call the [[Get]] method of *E* with the argument "length".
- Call ToUint32(Result(2)).
- If Result(3) is 0 go to step 18.
- If Type(callbackfn) is not Object, throw a TypeError exception.
- If IsCallable(callbackfn) is false, throw a TypeError exception.

7. Let *O* be *thisArg*.

8. Let k be 0.

9. Call ToString(k).

10. If E does not have a property named by Result(9), go to step 16.

11. Call the [[Get]] method of E with argument Result(9).

12. Call the [[Call]] method of callbackfn with O as the this value and arguments Result(11), k, and

13. Call ToBoolean(Result(12)). 14. If Result(13) is false go to step 16.

15. Return true.

16. Increase k by 1.

17. If k is less than Result(3) go to step 9.

18. Return false.

### NOTE

The some function is intentionally generic; it does not require that its this value be an Array object. Therefore it can be transferred to other kinds of objects for use as a method. Whether the some function can be applied successfully to a host object is implementation-dependent.

### 15.4.4.18 Array.prototype.forEach ( callbackfn [ , thisArg ] )

callbackfn should be a function that accepts three arguments. forEach calls the provided callback, as a function, once for each element present in the array, in ascending order. callbackfn is called only for indexes of the array which have assigned values; it is not called for indexes which have been deleted or which have never been assigned values.

If a this Arg parameter is provided, it will be used as the this value for each invocation of the callback. If it is not provided, undefined is used instead.

callbackfn is called with three arguments: the value of the element, the index of the element, and the Array object being traversed.

#### forEach does not mutate the array on which it is called

The range of elements processed by forEach is set before the first call to callbackfn. Elements which are appended to the array after the call to forEach begins will not be visited by callbackfn. If existing elements of the array are changed, or deleted, their value as passed to callback will be the value at the time forEach visits them; elements that are deleted are not visited.

When the forEach method is called with one or two arguments, the following steps are taken:

## Let E be this object.

Call the [[Get]] method of E with the argument "length".

3. Call ToUint32(Result(2)).

If Result(3) is 0 go to step 14.

If Type(callbackfn) is not Object, throw a TypeError exception.

If IsCallable(*callbackfn*) is **false**, throw a **TypeError** exception. Let O be *thisArg*.

Let k be 0.

Call ToString(k).

10. If E does not have a property named by Result(9), go to step 13.

11. Call the [[Get]] method of E with argument Result(9).

12. Call the [[Call]] method of callbackfn with O as this value and arguments Result(11), k, and E. 13. Increase k by 1

14. If k is less than Result(3) go to step 9.

15. Return.

NOTE

The forEach function is intentionally generic; it does not require that its this value be an Array object. Therefore it can be transferred to other kinds of objects for use as a method. Whether the **forEach** function can be applied successfully to a host object is implementation-dependent.

12 January 2009

- 119 -

## - 120 -

#### 15.4.4.19 Array.prototype.map ( callbackfn [ , thisArg ] )

callbackfn should be a function that accepts three arguments. map calls the provided callback, as a function, once for each element in the array, in ascending order, and constructs a new array from the results. callbackfn is called only for indexes of the array which have assigned values; it is not called for indexes which have been deleted or which have never been assigned values.

If a *thisArg* parameter is provided, it will be used as the **this** value for each invocation of the callback. If it is not provided, undefined is used instead.

callbackfn is called with three arguments: the value of the element, the index of the element, and the Array object being traversed.

map does not mutate the array on which it is called.

The range of elements processed by map is set before the first call to callbackfn. Elements which are appended to the array after the call to map begins will not be visited by callbackfn. If existing elements of the array are changed, or deleted, their value as passed to callbackfn will be the value at the time map visits them; elements that are deleted are not visited.

### When the map method is called with one or two arguments, the following steps are taken:

Let A be a new array created as if by the expression **new Array** () where **Array** is the

standard built-in constructor with that name.

- Let n be 0.
- Let E be this object
- Call the [[Get]] method of E with the argument "length".
- Call ToUint32(Result(4)).
- 6. If Result(5) is 0 go to step 20.
- If Type(callbackfn) is not Object, throw a TypeError exception.
- If IsCallable(callbackfn) is false, throw a TypeError exception.
- Let O be this Arg
- 10. Let k be 0.
- 11. Call ToString(k).
- 12. If E does not have a property named by Result(11), go to step 19,13. Call the [[Get]] method of E with argument Result(11).
- 14. Call the [[Call]] method of *callbackfn* with O as the **this** value and arguments Result(13), k, and

## 15. Call ToString(n).

- 16. Call the [[Put]] method of A with the argument Result(14) and Result(15).
- Increase *n* by 1
- 18. Increase k by 1.

19. If k is less than Result(5) go to step 11.

20. Return A.

### NOTE

The map function is intentionally generic; it does not require that its this value be an Array object. Therefore it can be transferred to other kinds of objects for use as a method. Whether the map function can be applied successfully to a host object is implementation-dependent.

### 15.4.4.20 Array.prototype.filter ( callbackfn [ , thisArg ] )

callbackfn should be a function that accepts three arguments and returns the boolean value true or false. filter calls the provided callback, as a function, once for each element in the array, in ascending order, and constructs a new array of all the values for which callbackfn returns true. callbackfn is called only for indexes of the array which have assigned values; it is not called for indexes which have been deleted or which have never been assigned values.

If a this Arg parameter is provided, it will be used as the this value for each invocation of the callback. If it is not provided, undefined is used instead.

callbackfn is called with three arguments: the value of the element, the index of the element, and the Array object being traversed.

filter does not mutate the array on which it is called.

The range of elements processed by **filter** is set before the first call to callbackfn. Elements which are appended to the array after the call to filter begins will not be visited by callbackfn. If existing elements of the array are changed, or deleted, their value as passed to callbackfn will be the value at the time filter visits them; elements that are deleted are not visited.

When the **filter** method is called with one or two arguments, the following steps are taken:

Let A be a new array created as if by the expression **new Array** () where **Array** is the standard built-in constructor with that name.

Let n be 0.

Let E be this object

Call the [[Get]] method of E with the argument "length".

Call ToUint32(Result(4)).

If Result(5) is 0 go to step 22.

If Type(callbackfn) is not Object, throw a TypeError exception.

If IsCallable(*callbackfn*) is **false**, throw a **TypeError** exception.

Let O this this Arg.

<u>10. Let *k* be 0.</u>

11. Call ToString(k).

12. If E does not have a property named by Result(11), go to step 20

13. Call the [[Get]] method of E with argument Result(11).
14. Call the [[Call]] method of *callbackfn* with O as the **this** value and arguments Result(13), k, and

15. Call ToBoolean(Result(14)).

16. If Result(15) is false go to step 20.
 17. Call ToString(n).

18. Call the [[Put]] method of A with the argument Result(13) and Result(17).

19. Increase n by 1.

20. Increase k by 1.

21. If k is less than Result(5) go to step 11.

22. Return A.

NOTE

The filter function is intentionally generic; it does not require that its this value be an Array object. Therefore it can be transferred to other kinds of objects for use as a method. Whether the **filter** function can be applied successfully to a host object is implementation-dependent.

## 15.4.4.21 Array.prototype.reduce ( callbackfn [ , initialValue ] )

callbackfn should be a function that takes four arguments. reduce calls the callback, as a function, once for each element present in the array, in ascending order.

callbackfn is called with four arguments: the previousValue (or value from the previous call to callbackfn), the currentValue (value of the current element), the currentIndex, and the Array object being traversed. The first time that callback is called, the previousValue and currentValue can be one of two values. If an initialValue was provided in the call to reduce, then previousValue will be equal to initialValue and currentValue will be equal to the first value in the array. If no initialValue was provided, then previous Value will be equal to the first value in the array and current Value will be equal to the second.

reduce does not mutate the array on which it is called.

The range of elements processed by **reduce** is set before the first call to callbackfn. Elements that are appended to the array after the call to reduce begins will not be visited by callbackfn. If an existing, unvisisted element is changed by callbackfn, their value as passed to callbackfn will be the value at the time **reduce** visits them; elements that are deleted are not visited.

When the **reduce** method is called with one or two arguments, the following steps are taken:

Let E be this object.

Call the [[Get]] method on E with argument "length".

Call ToUint32(Result(2)).

If Type(callbackfn) is not Object, throw a TypeError exception.

12 January 2009

- 121 -

- 5. If IsCallable(callbackfn) is false, throw a TypeError exception.
- 6. If Result(3) is 0 and *initialValue* is not supplied throw a **TypeError** exception.
- 7. Let *k* be 0.
- B. If *initialValue* is supplied let *P* be *initialValue* and go to step 17.
- 9. Call ToString(k).
- 10. If E does not have a property named by Result(9), go to step 14.
- 11. Call the [[Get]] method on E with the argument Result(9).
- 12. Increase k by 1.
- 13. Let P be Result(11) and go to step 17.
- 14. Increase k by 1.
- 15. If k < Result(3) go to step 9.
- 16. Throw a **TypeError** exception.
- <u>17. Call ToString(k).</u>
- 18. If E does not have a property named by Result(17), go to step 22.
- 19. Call the [[Get]] method of E with the argument Result(17).
- 20. Call the [[Call]] method on callbackfn with null as the this value and arguments P, Result(19), k,
- <u>E</u>

21. Let P be Result(20).

- 22. Increase k by 1.
- 23. If k < Result(3) go to step 17.
- 24. Return P.

<u>NOTE</u>

The **reduce** function is intentionally generic; it does not require that its **this** value be an Array object. Therefore it can be transferred to other kinds of objects for use as a method. Whether the **reduce** function can be applied successfully to a host object is implementation-dependent.

## 15.4.4.22 Array.prototype.reduceRight ( callbackfn [ , initialValue ] )

callbackfn should be a function that takes four arguments. **reduceRight** calls the callback, as a function, once for each element present in the array, in descending order.

<u>callbackfn</u> is called with four arguments: the previous Value (or value from the previous call to <u>callbackfn</u>), the currentValue (value of the current element), the currentIndex, and the Array object being traversed. The first time the function is called, the previous Value and currentValue can be one of two values. If an *initialValue* was provided in the call to **reduceRight**, then previousValue will be equal to the last value in the array. If no *initialValue* was provided, then previousValue will be equal to the last value in the array and currentValue will be equal to the second-to-last value.

reduceRight does not mutate the array on which it is called.

The range of elements processed by **reduceRight** is set before the first call to *callbackfn*. Elements that are appended to the array after the call to **reduceRight** begins will not be visited by *callbackfn*. If an existing, unvisited element is changed by *callbackfn*, their value as passed to *callbackfn* will be the value at the time **reduceRight** visits them; elements that are deleted are not visited.

When the **reduceRight** method is called with one or two arguments, the following steps are taken:

- Let *E* be this object.
- 2. Call the [[Get]] method on E with argument "length".
- 3. Call ToUint32(Result(2)).
- 4. If Type(callbackfn) is not Object throw a TypeError exception.
- 5. If IsCallable(callbackfn) is false, throw a TypeError exception.
- 6. If Result(3) is 0 and *initialValue* is not supplied throw a TypeError exception.
- 7. Let k be Result(3) 1.
- 8. If *initialValue* is supplied let *P* be *initialValue* and go to step 17.
- 9. Call ToString(k).
- 10. If E does not have a property named by Result(9), go to step 14.
- 11. Call the [[Get]] method on E with the argument Result(9).
- 12. Decrease k by 1.

12. Decrease k by 1.

	- 123 -				
	<ul> <li>13. Let P be Result(11) and go to step 17.</li> <li>14. Decrease k by 1.</li> <li>15. If k is greater than or equal to 0 go to step 9.</li> <li>16. Throw a TypeError exception.</li> <li>17. Call ToString(k).</li> <li>18. If E does not have a property named by Result(17), go to step 22.</li> <li>19. Call the [[Get1] method of E with the argument Result(17).</li> <li>20. Call the [[Call]] method on callbackfn with null as the this value and arguments P, Result(19), k. E.</li> <li>21. Let P be Result(20).</li> <li>22. Decrease k by 1.</li> <li>23. If k is greater than or equal to 0 go to step 17.</li> <li>24. Return P.</li> </ul> NOTE The reduceRight function is intentionally generic; it does not require that its this value be an Array object. Therefore it can be transferred to other kinds of objects for use as a method. Whether the reduceRight function can be applied successfully to a host object is implementation-dependent.				
15.4.5 P	roperties of Array Instances				
	rray instances inherit properties from the Array prototype object and also have the following roperties.				
15.4.5.1	[[ <u>Throwing</u> Put]] (_P, V, <u>Throw</u> )				
	Array objects use a variation of the [[ <u>ThrowingPut</u> ]] method used for other native ECMAScript objects (8.6.2, <u>10</u> ).		-(	Deleted: 2	
	Assume A is an Array object, P is a string, and Throw is a boolean flag.		Ē	Deleted: and	
	When the [[ThrowingPut]] method of $A$ is called with property $P_{\underline{v}}$ value $V$ , and Boolean flag Throw, the following steps are taken:		-	Deleted: and	
	<ol> <li>Call the [[CanPut]] method of A with name P.</li> </ol>				
	<ol> <li>If Result(1) is false, then         <ul> <li>a. If Throw is true, throw a TypeError exception,</li> <li>b. Else return.</li> </ul> </li> <li>If A doesn't have a property with name P, go to step 7.</li> <li>If P is "length", go to step 12.</li> <li>Set the value of property P of A to V.</li> <li>Go to step 8.</li> </ol>		-[	Deleted: return	
	<ol> <li>Create a property with name P, set its value to V and give it empty attributes.</li> <li>If P is not an array index, return.</li> <li>If ToUint32(P) is less than the value of the length property of A, then return.</li> <li>Change (or set) the value of the length property of A to ToUint32(P)+1.</li> <li>Return.</li> <li>Compute ToUint32(V).</li> <li>If Result(12) is not equal to ToNumber(V), throw a RangeError exception.</li> <li>For every integer k that is less than the value of the length property of A but not less than</li> </ol>				
	Result(12), if A itself has <u>an own</u> property ( <u>a non-inherited property</u> ) named ToString(k), then delete that property.	<	$\Box$	Deleted: a	
	15. Set the value of property P of A to Result(12).			Deleted: not an	
15.4.5.2	16. Return. length		Tł	Domment [pL14]: From AWB: is probably should be rewritten using the uctured notation	
	The <b>length</b> property of this Array object is always numerically greater than the name of every property whose name is an array index.		Ju		
	The length property has the attributes { [[Enumerable]]: false, [[Configurable]]: false }.		-	Deleted: DontEnum, DontDelete	

### 15.5 String Objects

## 15.5.1 The String Constructor Called as a Function

When **String** is called as a function rather than as a constructor, it performs a type conversion.

## 15.5.1.1 String ([value])

Returns a string value (not a String object) computed by ToString(*value*). If *value* is not supplied, the empty string "" is returned.

## 15.5.2 The String Constructor

When **String** is called as part of a **new** expression, it is a constructor: it initialises the newly created object.

## 15.5.2.1 new String ( [ value ] )

The [[Prototype]] property of the newly constructed object is set to the original String prototype object, the one that is the initial value of **String.prototype** (15.5.3.1).

The [[Class]] property of the newly constructed object is set to "String". <u>The [[Extensible]]</u> property of the newly constructed object is set to true.

The [[PrimitiveValue]] property of the newly constructed object is set to ToString(value), or to the empty string if value is not supplied.

## 15.5.3 Properties of the String Constructor

The value of the internal [[Prototype]] property of the String constructor is the Function prototype object (15.3.4).

Besides the internal properties and the **length** property (whose value is 1), the String constructor has the following properties:

## 15.5.3.1 String.prototype

The initial value of String.prototype is the String prototype object (15.5.4).

This property has the attributes { [[Writable]]: false, [[Enumerable]]: false, [[Configurable]]: false, }.

## 15.5.3.2 String.fromCharCode ( [ char0 [ , char1 [ , ... ] ] ] )

Returns a string value containing as many characters as the number of arguments. Each argument specifies one character of the resulting string, with the first argument specifying the first character, and so on, from left to right. An argument is converted to a character by applying the operation ToUint16 (9.7) and regarding the resulting 16-bit integer as the <u>code unit</u> value of a character. If no arguments are supplied, the result is the empty string.

The length property of the fromCharCode function is 1.

## 15.5.4 Properties of the String Prototype Object

The String prototype object is itself a String object (its [[Class]] is "String") whose value is an empty string.

The value of the internal [[Prototype]] property of the String prototype object is the Object prototype object (15.2.3.1).

## 15.5.4.1 String.prototype.constructor

The initial value of String.prototype.constructor is the built-in String constructor.

## 15.5.4.2 String.prototype.toString ( )

Returns this string value. (Note that, for a String object, the **toString** method happens to return the same thing as the **valueOf** method.)

The **toString** function is not generic; it throws a **TypeError** exception if its **this** value is not a String object. Therefore, it cannot be transferred to other kinds of objects for use as a method.

## 15.5.4.3 String.prototype.valueOf()

Returns this string value.

12 January 2009

Deleted: DontEnum, DontDelete, ReadOnly

Deleted: code point

- 124 -

The **valueOf** function is not generic; it throws a **TypeError** exception if its **this** value is not a String object. Therefore, it cannot be transferred to other kinds of objects for use as a method.

### 15.5.4.4 String.prototype.charAt (pos)

Returns a string containing the character at position *pos* in the string resulting from converting this object to a string. If there is no character at that position, the result is the empty string. The result is a string value, not a String object.

If *pos* is a value of Number type that is an integer, then the result of **x.charAt**(*pos*) is equal to the result of **x.substring**(*pos*, *pos*+1).

When the **charAt** method is called with one argument *pos*, the following steps are taken:

- 1. Call ToString, giving it the **this** value as its argument.
- 2. Call ToInteger(pos).
- 3. Compute the number of characters in Result(1).
- 4. If Result(2) is less than 0 or is not less than Result(3), return the empty string.
- 5. Return a string of length 1, containing one character from Result(1), namely the character at position Result(2), where the first (leftmost) character in Result(1) is considered to be at position 0, the next one at position 1, and so on.

#### NOTE

The **charAt** function is intentionally generic; it does not require that its **this** value be a String object. Therefore, it can be transferred to other kinds of objects for use as a method.

## 15.5.4.5 String.prototype.charCodeAt (pos)

Returns a number (a nonnegative integer less than  $2^{16}$ ) representing the <u>code unit value of the</u> character at position *pos* in the string resulting from converting this object to a string. If there is no character at that position, the result is **NaN**.

When the **charCodeAt** method is called with one argument *pos*, the following steps are taken:

- 1. Call ToString, giving it the **this** value as its argument.
- 2. Call ToInteger(pos).
- 3. Compute the number of characters in Result(1).
- 4. If Result(2) is less than 0 or is not less than Result(3), return NaN.
- Return a value of Number type, whose value is the <u>code unit</u> value of the character at position Result(2) in the string Result(1), where the first (leftmost) character in Result(1) is considered to be at position 0, the next one at position 1, and so on.

#### NOTE

The **charCodeAt** function is intentionally generic; it does not require that its **this** value be a String object. Therefore it can be transferred to other kinds of objects for use as a method.

### 15.5.4.6 String.prototype.concat ( [ string1 [ , string2 [ , ... ] ] ] )

When the **concat** method is called with zero or more arguments *string1*, *string2*, etc., it returns a string consisting of the characters of this object (converted to a string) followed by the characters of each of *string1*, *string2*, etc. (where each argument is converted to a string). The result is a string value, not a String object. The following steps are taken:

1. Call ToString, giving it the this value as its argument.

- 2. Let R be Result(1).
- 3. Get the next argument in the argument list; if there are no more arguments, go to step 7.
- 4. Call ToString(Result(3)).

5. Let R be the string value consisting of the characters in the previous value of R followed by the characters Result(4).

- 6. Go to step 3.
- 7. Return R.

The length property of the concat method is 1.

NOTE

12 January 2009

Deleted: code point

#### Deleted: code point

The **concat** function is intentionally generic; it does not require that its **this** value be a String object. Therefore it can be transferred to other kinds of objects for use as a method.

### 15.5.4.7 String.prototype.indexOf (searchString, position)

If *searchString* appears as a substring of the result of converting this object to a string, at one or more positions that are greater than or equal to *position*, then the index of the smallest such position is returned; otherwise, -1 is returned. If *position* is **undefined**, 0 is assumed, so as to search all of the string.

The **indexOf** method takes two arguments, *searchString* and *position*, and performs the following steps:

- 1. Call ToString, giving it the this value as its argument.
- 2. Call ToString(searchString).
- 3. Call ToInteger(position). (If position is undefined, this step produces the value 0).
- 4. Compute the number of characters in Result(1).
- 5. Compute min(max(Result(3), 0), Result(4)).
- 6. Compute the number of characters in the string that is Result(2).
- Compute the smallest possible integer k not smaller than Result(5) such that k+Result(6) is not greater than Result(4), and for all nonnegative integers j less than Result(6), the character at position k+j of Result(1) is the same as the character at position j of Result(2); but if there is no such integer k, then compute the value -1.
- 8. Return Result(7).

#### The length property of the indexOf method is 1.

NOTE

The **indexOf** function is intentionally generic; it does not require that its **this** value be a String object. Therefore, it can be transferred to other kinds of objects for use as a method.

### 15.5.4.8 String.prototype.lastIndexOf (searchString, position)

If *searchString* appears as a substring of the result of converting this object to a string at one or more positions that are smaller than or equal to *position*, then the index of the greatest such position is returned; otherwise, **-1** is returned. If *position* is **undefined**, the length of the string value is assumed, so as to search all of the string.

The **lastIndexOf** method takes two arguments, *searchString* and *position*, and performs the following steps:

- . Call ToString, giving it the this value as its argument.
- 2. Call ToString(searchString).
- 3. Call ToNumber(position). (If position is undefined, this step produces the value NaN).
- 4. If Result(3) is NaN, use +∞; otherwise, call ToInteger(Result(3)).
- 5. Compute the number of characters in Result(1).
- 6. Compute min(max(Result(4), 0), Result(5)).
- 7. Compute the number of characters in the string that is Result(2).
- 8. Compute the largest possible nonnegative integer k not larger than Result(6) such that k+Result(7) is not greater than Result(5), and for all nonnegative integers j less than Result(7), the character at position k+j of Result(1) is the same as the character at position j of Result(2); but if there is no such integer k, then compute the value -1.
- 9. Return Result(8).

#### The length property of the lastIndexOf method is 1.

#### NOTE

The **lastIndexOf** function is intentionally generic; it does not require that its **this** value be a String object. Therefore, it can be transferred to other kinds of objects for use as a method.

### 15.5.4.9 String.prototype.localeCompare (that)

When the **localeCompare** method is called with one argument *that*, it returns a number other than **NaN** that represents the result of a locale-sensitive string comparison of this object (converted to a

12 January 2009

- 126 -

string) with *that* (converted to a string). The two strings are compared in an implementation-defined fashion. The result is intended to order strings in the sort order specified by the system default locale, and will be negative, zero, or positive, depending on whether **this** comes before *that* in the sort order, the strings are equal, or **this** comes after *that* in the sort order, respectively.

The **localeCompare** method, if considered as a function of two arguments **this** and *that*, is a consistent comparison function (as defined in 15.4.4.11) on the set of all strings. Furthermore, **localeCompare** returns **0** or **-0** when comparing two strings that are considered canonically equivalent by the Unicode standard.

The actual return values are left implementation-defined to permit implementers to encode additional information in the result value, but the function is required to define a total ordering on all strings and to return **0** when comparing two strings that are considered canonically equivalent by the Unicode standard.

NOTE 1

The **localeCompare** method itself is not directly suitable as an argument to **Array.prototype.sort** because the latter requires a function of two arguments.

#### NOTE 2

This function is intended to rely on whatever language-sensitive comparison functionality is available to the ECMAScript environment from the host environment, and to compare according to the rules of the host environment's current locale. It is strongly recommended that this function treat strings that are canonically equivalent according to the Unicode standard as identical (in other words, compare the strings as if they had both been converted to Normalised Form C or D first). It is also recommended that this function not honour Unicode compatibility equivalences or decompositions.

If no language-sensitive comparison at all is available from the host environment, this function may perform a bitwise comparison.

#### NOTE 3

The **localeCompare** function is intentionally generic; it does not require that its **this** value be a String object. Therefore, it can be transferred to other kinds of objects for use as a method.

#### NOTE 4

The second parameter to this function is likely to be used in a future version of this standard; it is recommended that implementations do not use this parameter position for anything else.

#### 15.5.4.10 String.prototype.match (regexp)

If *regexp* is not an object whose [[Class]] property is "**RegExp**", it is replaced with the result of the expression **new RegExp**(*regexp*). Let *string* denote the result of converting the **this** value to a string. Then do one of the following:

If *regexp.global* is **false**: Return the result obtained by invoking **RegExp.prototype.exec** (see 15.10.6.2) on *regexp* with *string* as parameter.

If regexp.global is true: Set the regexp.lastIndex property to 0 and invoke RegExp.prototype.exec repeatedly until there is no match. If there is a match with an empty string (in other words, if the value of regexp.lastIndex is left unchanged), increment regexp.lastIndex by 1. Let n be the number of matches. If n=0, then the value returned is null; otherwise, the value returned is an array with the length property set to n and properties 0 through n-1 corresponding to the first elements of the results of all matching invocations of RegExp.prototype.exec,

### NOTE

The **match** function is intentionally generic; it does not require that its **this** value be a String object. Therefore, it can be transferred to other kinds of objects for use as a method.

### 15.5.4.11 String.prototype.replace (searchValue, replaceValue)

Let string denote the result of converting the this value to a string.

If searchValue is a regular expression (an object whose [[Class]] property is "RegExp"), do the following: If searchValue.global is false, then search string for the first match of the regular

12 January 2009

**Deleted:** The value returned is an array with the **length** property set to *n* and properties 0 through *n*-1 corresponding to the first elements of the results of all matching invocations of **RegExp.prototype.exec**.

- 127 -

expression *searchValue*. If *searchValue*.global is **true**, then search *string* for all matches of the regular expression *searchValue*. Do the search in the same manner as in **String.prototype.match**, including the update of *searchValue*.**lastIndex**. Let *m* be the number of left capturing parentheses in *searchValue* (*NcapturingParens* as specified in 15.10.2.1).

If searchValue is not a regular expression, let searchString be ToString(searchValue) and search string for the first occurrence of searchString. Let m be 0.

If replaceValue is a function, then for each matched substring, call the function with the following m + 3 arguments. Argument 1 is the substring that matched. If searchValue is a regular expression, the next m arguments are all of the captures in the MatchResult (see 15.10.2.1). Argument m + 2 is the offset within string where the match occurred, and argument m + 3 is string. The result is a string value derived from the original input by replacing each matched substring with the corresponding return value of the function call, converted to a string if need be.

Otherwise, let *newstring* denote the result of converting *replaceValue* to a string. The result is a string value derived from the original input string by replacing each matched substring with a string derived from *newstring* by replacing characters in *newstring* by replacement text as specified in the following table. These \$ replacements are done left-to-right, and, once such a replacement is performed, the new replacement text is not subject to further replacements. For example, " $$1,$2".replace(/({((d))/g}, "$$1-$1$2") returns "$1-$11,$1-$22". A $ in$ *newstring*that does not match any of the forms below is left as is.

Characters	Replacement text	
\$\$	\$	
\$ &	The matched substring.	
\$`	The portion of string that precedes the matched substring.	
\$' The portion of <i>string</i> that follows the matched substring.		
\$ <i>n</i>	The <i>n</i> th capture, where <i>n</i> is a single digit 1-9 and $\$n$ is not followed by a decimal digit. If $n \le m$ and the <i>n</i> th capture is <b>undefined</b> , use the empty string instead. If $n > m$ , the result is implementation-defined.	
\$nn	The $nn^{\text{th}}$ capture, where $nn$ is a two-digit decimal number 01-99. If $nn \le m$ and the $nn^{\text{th}}$ capture is <b>undefined</b> , use the empty string instead. If $nn > m$ , the result is implementation-defined.	

NOTE

The **replace** function is intentionally generic; it does not require that its **this** value be a String object. Therefore, it can be transferred to other kinds of objects for use as a method.

#### 15.5.4.12 String.prototype.search (regexp)

If *regexp* is not an object whose [[Class]] property is "**RegExp**", it is replaced with the result of the expression **new RegExp**(*regexp*). Let *string* denote the result of converting the **this** value to a string.

The value *string* is searched from its beginning for an occurrence of the regular expression pattern *regexp*. The result is a number indicating the offset within the string where the pattern matched, or -1 if there was no match.

NOTE 1

This method ignores the **lastIndex** and **global** properties of regexp. The **lastIndex** property of regexp is left unchanged.

NOTE 2

The **search** function is intentionally generic; it does not require that its **this** value be a String object. Therefore, it can be transferred to other kinds of objects for use as a method.

- 129 -

### 15.5.4.13 String.prototype.slice (start, end)

The slice method takes two arguments, start and end, and returns a substring of the result of converting this object to a string, starting from character position start and running to, but not including, character position end (or through the end of the string if end is undefined). If start is negative, it is treated as (sourceLength+start) where sourceLength is the length of the string. If end is negative, it is treated as (sourceLength+end) where sourceLength is the length of the string. The result is a string value, not a String object. The following steps are taken:

- Call ToString, giving it the this value as its argument. 1.
- 2. Compute the number of characters in Result(1).
- 3. Call ToInteger(start).
- 4. If end is undefined, use Result(2); else use ToInteger(end).
- If Result(3) is negative, use max(Result(2)+Result(3),0); else use min(Result(3),Result(2)). 5.
- 6. If Result(4) is negative, use max(Result(2)+Result(4),0); else use min(Result(4),Result(2)).
- Compute max(Result(6)-Result(5),0).
- Return a string containing Result(7) consecutive characters from Result(1) beginning with the 8. character at position Result(5).

The length property of the slice method is 2.

#### NOTE

The slice function is intentionally generic; it does not require that its this value be a String object. Therefore it can be transferred to other kinds of objects for use as a method.

#### 15.5.4.14 String.prototype.split (separator, limit)

Returns an Array object into which substrings of the result of converting this object to a string have been stored. The substrings are determined by searching from left to right for occurrences of separator; these occurrences are not part of any substring in the returned array, but serve to divide up the string value. The value of separator may be a string of any length or it may be a RegExp object (i.e., an object whose [[Class]] property is "RegExp"; see 15.10).

The value of separator may be an empty string, an empty regular expression, or a regular expression that can match an empty string. In this case, separator does not match the empty substring at the beginning or end of the input string, nor does it match the empty substring at the end of the previous separator match. (For example, if separator is the empty string, the string is split up into individual characters; the length of the result array equals the length of the string, and each substring contains one character.) If separator is a regular expression, only the first match at a given position of the this string is considered, even if backtracking could yield a non-empty-substring match at that position. (For example, "ab".split(/a\*?/) evaluates to the "ab".split(/a\*/) evaluates to the array["","b"].) array ["a","b"], while

If the this object is (or converts to) the empty string, the result depends on whether separator can match the empty string. If it can, the result array contains no elements. Otherwise, the result array contains one element, which is the empty string.

If separator is a regular expression that contains capturing parentheses, then each time separator is matched the results (including any undefined results) of the capturing parentheses are spliced into the output array. (For example,

"A<B>bold</B>and<CODE>coded</CODE>".split(/<(\/)?([^<>]+)>/) evaluates to the array ["A", undefined, "B", "bold", "/", "B", "and", undefined, "CODE", "coded", "/", "CODE", ""].)

If separator is undefined, then the result array contains just one string, which is the this value (converted to a string). If *limit* is not undefined, then the output array is truncated so that it contains no more than *limit* elements.

When the **split** method is called, the following steps are taken:

- Let S = ToString(this).
- 2. Let A be a new array created as if by the expression **new Array** () where **Array** is the standard built-in constructor with that name. 3. If *limit* is **undefined**, let  $lim = 2^{32}-1$ ; else let lim = ToUint32(limit).

- 130 -

- 4. Let *s* be the number of characters in *S*.
- 5. Let p = 0.
- 6. If *separator* is a RegExp object (its [[Class]] is "**RegExp**"), let *R* = *separator*; otherwise let *R* = ToString(*separator*).
- 7. If lim = 0, return A.
- 8. If separator is undefined, go to step 33.
- 9. If s = 0, go to step 31.
- 10. Let q = p.
- 11. If q = s, go to step 28.
- 12. Call SplitMatch(R, S, q) and let z be its MatchResult result.
- 13. If z is failure, go to step 26.
- 14. z must be a State. Let e be z's endIndex and let cap be z's captures array.
- 15. If e = p, go to step 26.
- 16. Let T be a string value equal to the substring of S consisting of the characters at positions p (inclusive) through q (exclusive).
- 17. Call the [[Put]] method of A with arguments A.length and T.
- 18. If A.length = lim, return A.
- 19. Let p = e.
- 20. Let i = 0.
- 21. If *i* is equal to the number of elements in *cap*, go to step 10.
- 22. Let i = i+1.
- 23. Call the [[Put]] method of A with arguments A.length and cap[i].
- 24. If A.length = lim, return A.
- 25. Go to step 21.
- 26. Let q = q+1.
- 27. Go to step 11.
- 28. Let T be a string value equal to the substring of S consisting of the characters at positions p (inclusive) through s (exclusive).
- 29. Call the [[Put]] method of A with arguments A.length and T.
- 30. Return A.
- 31. Call SplitMatch(R, S, 0) and let z be its MatchResult result.
- 32. If z is not failure, return A.
- 33. Call the [[Put]] method of A with arguments "0" and S.
- 34. Return A.

I

The <u>abstract operation</u> *SplitMatch* takes three parameters, a string *S*, an integer *q*, and a string or RegExp *R*, and performs the following in order to return a MatchResult (see 15.10.2.1):

- 1. If *R* is a RegExp object (its [[Class]] is "**RegExp**"), go to step 8.
- 2. R must be a string. Let r be the number of characters in R.
- 3. Let *s* be the number of characters in *S*.
- 4. If q+r > s then return the MatchResult failure.
- 5. If there exists an integer *i* between 0 (inclusive) and *r* (exclusive) such that the character at position q+i of S is different from the character at position *i* of *R*, then return **failure**.
- 6. Let *cap* be an empty array of captures (see 15.10.2.1).
- 7. Return the State (q+r, cap). (see 15.10.2.1)
- 8. Call the [[Match]] method of R giving it the arguments S and q, and return the MatchResult result.

### The length property of the split method is 2.

## NOTE I

The **split** function is intentionally generic; it does not require that its **this** value be a String object. Therefore, it can be transferred to other kinds of objects for use as a method.

### NOTE 2

The **split** method ignores the value of separator **. global** for separators that are RegExp objects.

### 15.5.4.15 String.prototype.substring (start, end)

The **substring** method takes two arguments, *start* and *end*, and returns a substring of the result of converting this object to a string, starting from character position *start* and running to, but not

12 January 2009

#### Deleted: internal helper function

including, character position *end* of the string (or through the end of the string is *end* is **undefined**). The result is a string value, not a String object.

If either argument is **NaN** or negative, it is replaced with zero; if either argument is larger than the length of the string, it is replaced with the length of the string.

If start is larger than end, they are swapped.

The following steps are taken:

- 1. Call ToString, giving it the this value as its argument.
- Compute the number of characters in Result(1).
- 3. Call ToInteger(start).
- 4. If end is **undefined**, use Result(2); else use ToInteger(end).
- 5. Compute min(max(Result(3), 0), Result(2)).
- 6. Compute min(max(Result(4), 0), Result(2)).
- 7. Compute min(Result(5), Result(6)).
- 8. Compute max(Result(5), Result(6)).
- 9. Return a string whose length is the difference between Result(8) and Result(7), containing characters from Result(1), namely the characters with indices Result(7) through Result(8)-1, in ascending order.

The length property of the substring method is 2.

NOTE

The **substring** function is intentionally generic; it does not require that its **this** value be a String object. Therefore, it can be transferred to other kinds of objects for use as a method.

#### 15.5.4.16 String.prototype.toLowerCase ()

If this object is not already a string, it is converted to a string. The characters in that string are converted one by one to lower case. The result is a string value, not a String object.

The characters are converted one by one. The result of each conversion is the original character, unless that character has a Unicode lowercase equivalent, in which case the lowercase equivalent is used instead.

NOTE 1

The result should be derived according to the case mappings in the Unicode character database (this explicitly includes not only the UnicodeData.txt file, but also the SpecialCasings.txt file that accompanies it in Unicode 2.1.8 and later).

## NOTE 2

The toLowerCase function is intentionally generic; it does not require that its this value be a String object. Therefore, it can be transferred to other kinds of objects for use as a method.

#### 15.5.4.17 String.prototype.toLocaleLowerCase ()

This function works exactly the same as **toLowerCase** except that its result is intended to yield the correct result for the host environment's current locale, rather than a locale-independent result. There will only be a difference in the few cases (such as Turkish) where the rules for that language conflict with the regular Unicode case mappings.

#### NOTE 1

The **toLocaleLowerCase** function is intentionally generic; it does not require that its **this** value be a String object. Therefore, it can be transferred to other kinds of objects for use as a method.

#### NOTE 2

The first parameter to this function is likely to be used in a future version of this standard; it is recommended that implementations do not use this parameter position for anything else.

### 15.5.4.18 String.prototype.toUpperCase ()

This function behaves in exactly the same way as **String.prototype.toLowerCase**, except that characters are mapped to their *uppercase* equivalents as specified in the Unicode Character Database.

- 132 -

### NOTE 1

Because both toUpperCase and toLowerCase have context-sensitive behaviour, the functions are not symmetrical. In other words, s.toUpperCase().toLowerCase() is not necessarily equal to s.toLowerCase().

#### NOTE 2

The toUpperCase function is intentionally generic; it does not require that its this value be a String object. Therefore, it can be transferred to other kinds of objects for use as a method.

#### 15.5.4.19 String.prototype.toLocaleUpperCase ()

This function works exactly the same as toUpperCase except that its result is intended to yield the correct result for the host environment's current locale, rather than a locale-independent result. There will only be a difference in the few cases (such as Turkish) where the rules for that language conflict with the regular Unicode case mappings.

NOTE 1

The toLocaleUpperCase function is intentionally generic; it does not require that its this value be a String object. Therefore, it can be transferred to other kinds of objects for use as a method.

## NOTE 2

The first parameter to this function is likely to be used in a future version of this standard; it is recommended that implementations do not use this parameter position for anything else.

## 15.5.4.20 String.prototype.trim ()

If this object is not already a string, it is converted to a string. The result is a copy of the string with both leading and trailing white space removed. The definition of white space is the union of *WhiteSpace* and *LineTerminator*. The result is a string value, not a String object.

<u>NOTE</u>

The trim function is intentionally generic; it does not require that its this value be a String object. Therefore, it can be transferred to other kinds of objects for use as a method.

### 15.5.4.21 String.prototype.toJSON (key)

When the toJSON method is called with argument key, the following steps are taken:

Let O be this object.

Call the [[Get]] method of O with argument "valueOf".

If IsCallable(Result(2)) is false, go to step 6 Call the [[Call]] method of Result(2) with O as the this value and an empty argument list.

If Result(4) is a primitive value, return Result(4). Throw a TypeError exception.

NOTE

The tojson function is intentionally generic; it does not require that its this value be a String object. Therefore, it can be transferred to other kinds of objects for use as a method. An object is free to use the argument 'key' that is passed in to filter its stringification.

#### 15.5.5 **Properties of String Instances**

String instances inherit properties from the String prototype object and also have a [[PrimitiveValue]] property and a length property.

The [[PrimitiveValue]] property is the string value represented by this String object.

#### 15.5.5.1 length

The number of characters in the String value represented by this String object.

Once a String object is created, this property is unchanging. It has the attributes { [[Writable]]: false, [[Enumerable]]: false, [[Configurable]]: false, }.

#### [[GetOwnProperty]] ( P ) 15.5.5.2

String objects use a variation of the [[GetOwnProperty]] method used for other native ECMAScript objects (8.6.2.8).

12 January 2009

#### Deleted: DontEnum, DontDelete, ReadOnly

## Assume S is a String object and P is a string.

When the [[GetOwnProperty]] method of S is called with property name P, the following steps are taken:

- Call the default [[GetOwnProperty]] method (8.6.2.8) with S as the this value and argument P.
- If Result(1) is not undefined return Result(1).
- If P is not an array index (15.4), return undefined. Call ToString, giving S as its argument.
- Call ToInteger(P).
- Compute the number of characters in Result(4). If Result(5) is less than 0 or is not less than Result(6), return undefined.
- Create a string of length 1, containing one character from Result(4), namely the character at
- position Result(5), where the first (leftmost) character in Result(4) is considered to be at position 0, the next one at position 1, and so on.
- 9 Return a Property Descriptor { [[Value]]: Result(8), [[Enumerable]]: false, [[Writable]]: false, [[Configurable]]: false }

#### 15.6 **Boolean Objects**

#### 15.6.1 The Boolean Constructor Called as a Function

When Boolean is called as a function rather than as a constructor, it performs a type conversion.

# 15.6.1.1 Boolean (value)

Returns a boolean value (not a Boolean object) computed by ToBoolean(value).

#### 15.6.2 The Boolean Constructor

When Boolean is called as part of a new expression it is a constructor: it initialises the newly created object.

#### 15.6.2.1 new Boolean (value)

The [[Prototype]] property of the newly constructed object is set to the original Boolean prototype object, the one that is the initial value of Boolean.prototype (15.6.3.1).

The [[Class]] property of the newly constructed Boolean object is set to "Boolean".

The [[PrimitiveValue]] property of the newly constructed Boolean object is set to ToBoolean(value).

The [[Extensible]] property of the newly constructed object is set to true.

#### 15.6.3 **Properties of the Boolean Constructor**

The value of the internal [[Prototype]] property of the Boolean constructor is the Function prototype object (15.3.4).

Besides the internal properties and the length property (whose value is 1), the Boolean constructor has the following property:

#### 15.6.3.1 Boolean.prototype

The initial value of Boolean.prototype is the Boolean prototype object (15.6.4).

This property has the attributes { [[Writable]]: false, [[Enumerable]]: false, [[Configurable]]: false, }.

#### **Properties of the Boolean Prototype Object** 15.6.4

The Boolean prototype object is itself a Boolean object (its [[Class]] is "Boolean") whose value is false.

The value of the internal [[Prototype]] property of the Boolean prototype object is the Object prototype object (15.2.3.1).

In following descriptions of functions that are properties of the Boolean prototype object, the phrase "this Boolean object" refers to the object that is the this value for the invocation of the function; a TypeError exception is thrown if the this value is not an object for which the value of the internal [[Class]] property is "Boolean". Also, the phrase "this boolean value" refers to the boolean value represented by this Boolean object, that is, the value of the internal [[PrimitiveValue]] property of this Boolean object.

12 January 2009

Deleted: DontEnum, DontDelete, ReadOnly

- 134 -

#### 15.6.4.1 Boolean.prototype.constructor

The initial value of Boolean.prototype.constructor is the built-in Boolean constructor.

#### 15.6.4.2 Boolean.prototype.toString ()

If this boolean value is true, then the string "true" is returned. Otherwise, this boolean value must be false, and the string "false" is returned.

The toString function is not generic; it throws a TypeError exception if its this value is not a Boolean object. Therefore, it cannot be transferred to other kinds of objects for use as a method.

#### 15.6.4.3 Boolean.prototype.valueOf()

Returns this boolean value.

The valueOf function is not generic; it throws a TypeError exception if its this value is not a Boolean object. Therefore, it cannot be transferred to other kinds of objects for use as a method.

#### 15.6.4.4 Boolean.prototype.toJSON ( key )

When the toJSON method is called with argument key, the following steps are taken:

Let O be this object.

Call the [[Get]] method of O with argument "valueOf".

- If IsCallable(Result(2)) is **false**, go to step 6 Call the [[Call]] method of Result(2) with *O* as the **this** value and an empty argument list.
- If Result(4) is a primitive value, return Result(4).
- Throw a TypeError exception.

NOTE

The toJSON function is intentionally generic; it does not require that its this value be a Boolean object. Therefore, it can be transferred to other kinds of objects for use as a method. An object is free to use the argument 'key' that is passed in to filter its stringification.

#### 15.6.5 **Properties of Boolean Instances**

Boolean instances have no special properties beyond those inherited from the Boolean prototype object.

#### 15.7 Number Objects

#### The Number Constructor Called as a Function 15.7.1

When Number is called as a function rather than as a constructor, it performs a type conversion.

#### 15.7.1.1 Number ([value])

Returns a number value (not a Number object) computed by ToNumber(value) if value was supplied, else returns +0.

#### 15.7.2 The Number Constructor

When Number is called as part of a new expression it is a constructor: it initialises the newly created object.

#### 15.7.2.1 new Number ( [ value ] )

The [[Prototype]] property of the newly constructed object is set to the original Number prototype object, the one that is the initial value of Number.prototype (15.7.3.1).

The [[Class]] property of the newly constructed object is set to "Number".

The [[PrimitiveValue]] property of the newly constructed object is set to ToNumber(value) if value was supplied, else to +0.

The [[Extensible]] property of the newly constructed object is set to true.

#### 15.7.3 **Properties of the Number Constructor**

The value of the internal [[Prototype]] property of the Number constructor is the Function prototype object (15.3.4).

Besides the internal properties and the length property (whose value is 1), the Number constructor has the following property:

- 135 -15.7.3.1 Number.prototype The initial value of Number.prototype is the Number prototype object (15.7.4). This property has the attributes { [[Writable]]: false, [[Enumerable]]: false, [[Configurable]]: false, }. Deleted: DontEnum, DontDelete, ReadOnly 15.7.3.2 Number.MAX\_VALUE The value of Number.MAX\_VALUE is the largest positive finite value of the number type, which is approximately 1.7976931348623157 × 10<sup>308</sup> This property has the attributes { [[Writable]]: false, [[Enumerable]]: false, [[Configurable]]: false, }. Deleted: DontEnum, DontDelete, ReadOnly Number.MIN\_VALUE 15.7.3.3 The value of Number.MIN\_VALUE is the smallest positive value of the number type, which is approximately  $5 \times 10^{-324}$ . This property has the attributes { [[Writable]]: false, [[Enumerable]]: false, [[Configurable]]: false, }. Deleted: DontEnum, DontDelete, ReadOnly 15.7.3.4 Number NaN The value of Number. NaN is NaN. This property has the attributes { [[Writable]]: false, [[Enumerable]]: false, [[Configurable]]: false, }. Deleted: DontEnum, DontDelete, ReadOnly Number.NEGATIVE INFINITY 15.7.3.5 The value of Number.NEGATIVE\_INFINITY is  $-\infty$ . This property has the attributes { [[Writable]]: false, [[Enumerable]]: false, [[Configurable]]: false, }. Deleted: DontEnum, DontDelete, ReadOnly 15.7.3.6 Number.POSITIVE INFINITY The value of Number. POSITIVE\_INFINITY is +∞. This property has the attributes { [[Writable]]: false, [[Enumerable]]: false, [[Configurable]]: false, }. Deleted: DontEnum, DontDelete, ReadOnly Properties of the Number Prototype Object 15.7.4 The Number prototype object is itself a Number object (its [[Class]] is "Number") whose value is +0. The value of the internal [[Prototype]] property of the Number prototype object is the Object prototype object (15.2.3.1). In following descriptions of functions that are properties of the Number prototype object, the phrase "this Number object" refers to the object that is the this value for the invocation of the function; a TypeError exception is thrown if the this value is not an object for which the value of the internal [[Class]] property is "Number". Also, the phrase "this number value" refers to the number value represented by this Number object, that is, the value of the internal [[PrimitiveValue]] property of this Number object. 15.7.4.1 Number.prototype.constructor The initial value of Number.prototype.constructor is the built-in Number constructor. 15.7.4.2 Number.prototype.toString (radix) If radix is the number 10 or undefined, then this number value is given as an argument to the ToString operator; the resulting string value is returned. If radix is an integer from 2 to 36, but not 10, the result is a string, the choice of which is implementation-dependent. The toString function is not generic; it throws a TypeError exception if its this value is not a Number object. Therefore, it cannot be transferred to other kinds of objects for use as a method. 15.7.4.3 Number.prototype.toLocaleString() Produces a string value that represents the value of the Number formatted according to the conventions of the host environment's current locale. This function is implementation-dependent, and it is permissible, but not encouraged, for it to return the same thing as toString. NOTE 12 January 2009

The first parameter to this function is likely to be used in a future version of this standard; it is recommended that implementations do not use this parameter position for anything else.

### 15.7.4.4 Number.prototype.valueOf ()

Returns this number value.

The **valueOf** function is not generic; it throws a **TypeError** exception if its **this** value is not a Number object. Therefore, it cannot be transferred to other kinds of objects for use as a method.

#### 15.7.4.5 Number.prototype.toFixed (fractionDigits)

Return a string containing the number represented in fixed-point notation with *fractionDigits* digits after the decimal point. If *fractionDigits* is **undefined**, 0 is assumed. Specifically, perform the following steps:

- 1. Let f be ToInteger(fractionDigits). (If fractionDigits is undefined, this step produces the value 0).
- 2. If f < 0 or f > 20, throw a **RangeError** exception.
- 3. Let x be this number value.
- 4. If x is NaN, return the string "NaN".
- 5. Let s be the empty string.
- 6. If  $x \ge 0$ , go to step 9.
- 7. Let *s* be "-"
- 8. Let x = -x.
- 9. If  $x \ge 10^{21}$ , let m = ToString(x) and go to step 20.
- 10. Let n be an integer for which the exact mathematical value of n ÷ 10<sup>f</sup> x is as close to zero as possible. If there are two such n, pick the larger n.
  11. If n = 0, let m be the string "0". Otherwise, let m be the string consisting of the digits of the
- 11. If *n* = 0, let *m* be the string "0". Otherwise, let *m* be the string consisting of the digits of the decimal representation of *n* (in order, with no leading zeroes).
- 12. If f = 0, go to step 20.
- 13. Let k be the number of characters in m.
- 14. If k > f, go to step 18.
- 15. Let z be the string consisting of f+1-k occurrences of the character '0'.
- 16. Let m be the concatenation of strings z and m.
- 17. Let k = f + 1.
- 18. Let a be the first k-f characters of m, and let b be the remaining f characters of m.
- 19. Let *m* be the concatenation of the three strings a, ".", and b.
- 20. Return the concatenation of the strings s and m.

# The length property of the toFixed method is 1.

If the **toFixed** method is called with more than one argument, then the behaviour is undefined (see clause 15).

An implementation is permitted to extend the behaviour of toFixed for values of *fractionDigits* less than 0 or greater than 20. In this case toFixed would not necessarily throw **RangeError** for such values.

NOTE

The output of toFixed may be more precise than toString for some values because toString only prints enough significant digits to distinguish the number from adjacent number values. For example, (10000000000000128).toString() returns "1000000000000000000000, while (10000000000000000128).toFixed(0) returns "10000000000000128".

#### 15.7.4.6 Number.prototype.toExponential (fractionDigits)

Return a string containing the number represented in exponential notation with one digit before the significand's decimal point and *fractionDigits* digits after the significand's decimal point. If *fractionDigits* is **undefined**, include as many significand digits as necessary to uniquely specify the number (just like in ToString except that in this case the number is always output in exponential notation). Specifically, perform the following steps:

- 1. Let *x* be this number value.
- 2. Let *f* be ToInteger(*fractionDigits*).

12 January 2009

- 136 -

- 137 -
- 3. If x is NaN, return the string "NaN".
- 4. Let *s* be the empty string.
- 5. If  $x \ge 0$ , go to step 8.
- 6. Let *s* be "-"
- 7. Let x = -x.
- 8. If  $x = +\infty$ , let m = "Infinity" and go to step 30.
- 9. If *fractionDigits* is **undefined**, go to step 14.
- 10. If f < 0 or f > 20, throw a **RangeError** exception.
- 11. If x = 0, go to step 16.
- 12. Let *e* and *n* be integers such that  $10^{f} \le n < 10^{f+1}$  and for which the exact mathematical value of  $n \times 10^{e-f} x$  is as close to zero as possible. If there are two such sets of *e* and *n*, pick the *e* and *n* for which  $n \times 10^{e-f}$  is larger.
- 13. Go to step 20.
- 14. If  $x \neq 0$ , go to step 19.
- 15. Let f = 0.
- 16. Let *m* be the string consisting of f+1 occurrences of the character '0'.
- 17. Let e = 0.
- 18. Go to step 21.
- 19. Let e, n, and f be integers such that  $f \ge 0$ ,  $10^{f} \le n \le 10^{f+1}$ , the number value for  $n \times 10^{e-f}$  is x, and f is as small as possible. Note that the decimal representation of n has f+1 digits, n is not divisible by 10, and the least significant digit of n is not necessarily uniquely determined by these criteria.
- 20. Let *m* be the string consisting of the digits of the decimal representation of *n* (in order, with no leading zeroes).
- 21. If f = 0, go to step 24.
- 22. Let a be the first character of m, and let b be the remaining f characters of m.
- 23. Let *m* be the concatenation of the three strings a, ".", and b.
- 24. If e = 0, let c = "+" and d = "0" and go to step 29.
- 25. If e > 0, let c = "+" and go to step 28.
- 26. Let c = "-".
- 27. Let e = -e.
- 28. Let d be the string consisting of the digits of the decimal representation of e (in order, with no leading zeroes).
- 29. Let *m* be the concatenation of the four strings m, "e", c, and d.
- 30. Return the concatenation of the strings s and m.
- The length property of the toExponential method is 1.

If the **toExponential** method is called with more than one argument, then the behaviour is undefined (see clause 15).

An implementation is permitted to extend the behaviour of **toExponential** for values of *fractionDigits* less than 0 or greater than 20. In this case **toExponential** would not necessarily throw **RangeError** for such values.

NOTE

For implementations that provide more accurate conversions than required by the rules above, it is recommended that the following alternative version of step 19 be used as a guideline:

Let e, n, and f be integers such that  $f \ge 0$ ,  $10^{f} \le n \le 10^{f+1}$ , the number value for  $n \times 10^{e-f}$  is x, and f is as small as possible. If there are multiple possibilities for n, choose the value of n for which  $n \times 10^{e-f}$  is closest in value to x. If there are two such possible values of n, choose the one that is even.

#### 15.7.4.7 Number.prototype.toPrecision (precision)

Return a string containing the number represented either in exponential notation with one digit before the significand's decimal point and *precision*-1 digits after the significand's decimal point or in fixed notation with *precision* significant digits. If *precision* is **undefined**, call ToString (9.8.1) instead. Specifically, perform the following steps:

- 1. Let *x* be this number value.
- 2. If precision is undefined, return ToString(x).
- 3. Let *p* be ToInteger(*precision*).

- 138 -

- 4. If x is NaN, return the string "NaN".
- 5. Let *s* be the empty string.
- 6. If  $x \ge 0$ , go to step 9.
- 7. Let *s* be "-".
- 8. Let x = -x.
- 9. If  $x = +\infty$ , let m = "Infinity" and go to step 30.
- 10. If p < 1 or p > 21, throw a **RangeError** exception.
- 11. If  $x \neq 0$ , go to step 15.
- 12. Let *m* be the string consisting of *p* occurrences of the character '0'.
- 13. Let e = 0.
- 14. Go to step 18.
- 15. Let e and n be integers such that  $10^{p-1} \le n < 10^p$  and for which the exact mathematical value of  $n \times 10^{e-p+1} x$  is as close to zero as possible. If there are two such sets of e and n, pick the e and n for which  $n \times 10^{e-p+1}$  is larger.
- 16. Let *m* be the string consisting of the digits of the decimal representation of *n* (in order, with no leading zeroes).
- 17. If e < -6 or  $e \ge p$ , go to step 22.
- 18. If e = p-1, go to step 30.
- 19. If  $e \ge 0$ , let *m* be the concatenation of the first e+1 characters of *m*, the character '.', and the remaining p-(e+1) characters of *m* and go to step 30.
- 20. Let *m* be the concatenation of the string "0.", -(e+1) occurrences of the character '0', and the string *m*.
- 21. Go to step 30.
- 22. Let a be the first character of m, and let b be the remaining p-1 characters of m.
- 23. Let *m* be the concatenation of the three strings a, ".", and b.
- 24. If e = 0, let c = "+" and d = "0" and go to step 29.
- 25. If e > 0, let c = "+" and go to step 28.
- 26. Let c = "-".
- 27. Let  $e = -e_{e}$
- 28. Let *d* be the string consisting of the digits of the decimal representation of *e* (in order, with no leading zeroes).
- 29. Let *m* be the concatenation of the four strings *m*, "e", *c*, and *d*.
- 30. Return the concatenation of the strings s and m.
- The length property of the toPrecision method is 1.

If the **toPrecision** method is called with more than one argument, then the behaviour is undefined (see clause 15).

An implementation is permitted to extend the behaviour of toPrecision for values of *precision* less than 1 or greater than 21. In this case toPrecision would not necessarily throw **RangeError** for such values.

# 15.7.4.8 Number.prototype.toJSON ( key )

When the toJSON method is called with argument key, the following steps are taken:

1. Let O be this object.

- 2. Call the [[Get]] method of O with argument "valueOf".
- 3. If IsCallable(Result(2)) is false, go to step 6
- 4. Call the [[Call]] method of Result(2) with O as the this value and an empty argument list.
- 5. If Result(4) is a primitive value, return Result(4).
- 6. Throw a **TypeError** exception.

#### NOTE

The toJSON function is intentionally generic; it does not require that its this value be a Number object. Therefore, it can be transferred to other kinds of objects for use as a method. An object is free to use the argument 'key' that is passed in to filter its stringification.

# 15.7.5 Properties of Number Instances

Number instances have no special properties beyond those inherited from the Number prototype object.

15.8	The Math Object The Math object is a single object that has some named properties, some of which are functions.		
	The value of the internal [[Prototype]] property of the Math object is the Object prototype object (15.2.3.1). The value of the internal [[Class]] property of the Math object is "Math".		
	The Math object does not have a [[Construct]] property; it is not possible to use the Math object as a constructor with the <b>new</b> operator.		
	The Math object does not have a [[Call]] property; it is not possible to invoke the Math object as a function.		
	NOTE In this specification, the phrase "the number value for x" has a technical meaning defined in 8.5.		
15.8.1	Value Properties of the Math Object		
15.8.1			
	The number value for <i>e</i> , the base of the natural logarithms, which is approximately 2.7182818284590452354.		
	This property has the attributes { [[Writable]]: false, [[Enumerable]]: false, [[Configurable]]: false, }.		<b>Deleted:</b> DontEnum, DontDelete, ReadOnly
15.8.1		·	ReadOnly
	The number value for the natural logarithm of 10, which is approximately 2.302585092994046.		
	This property has the attributes { [[Writable]]: false, [[Enumerable]]: false, [[Configurable]]: false, }.		<b>Deleted:</b> DontEnum, DontDelete, ReadOnly
15.8.1			KeauOnity
	The number value for the natural logarithm of 2, which is approximately 0.6931471805599453.		
	This property has the attributes { [[Writable]]: false, [[Enumerable]]: false, [[Configurable]]: false, }.		<b>Deleted:</b> DontEnum, DontDelete, ReadOnly
15.8.1		L	Kauony
	The number value for the base-2 logarithm of $e$ , the base of the natural logarithms; this value is approximately 1.4426950408889634.		
	This property has the attributes { [[Writable]]: false, [[Enumerable]]: false, [[Configurable]]: false, }.		Deleted: DontEnum, DontDelete,
	NOTE	·	ReadOnly
	The value of <b>Math.LOG2E</b> is approximately the reciprocal of the value of <b>Math.LN2</b> .		
15.8.1			
	The number value for the base-10 logarithm of <i>e</i> , the base of the natural logarithms; this value is approximately 0.4342944819032518.		
	This property has the attributes { [[Writable]]: false, [[Enumerable]]: false, [[Configurable]]: false, }.		Deleted: DontEnum, DontDelete,
	NOTE		ReadOnly
	The value of <b>Math.LOG10E</b> is approximately the reciprocal of the value of <b>Math.LN10</b> .		
15.8.1	.6 PI		
	The number value for $\pi$ , the ratio of the circumference of a circle to its diameter, which is approximately 3.1415926535897932.		
	This property has the attributes { [[Writable]]: false, [[Enumerable]]: false, [[Configurable]]: false, }.		Deleted: DontEnum, DontDelete,
15.8.1	.7 SQRT1_2		ReadOnly
	The number value for the square root of 1/2, which is approximately 0.7071067811865476.		
	This property has the attributes { [[Writable]]: false, [[Enumerable]]: false, [[Configurable]]: false, }.		Deleted: DontEnum, DontDelete,
	NOTE The value of <b>Math.SQRT1_2</b> is approximately the reciprocal of the value of <b>Math.SQRT2</b> .		ReadOnly
15.8.1	.8 SQRT2		
	The number value for the square root of 2, which is approximately 1.4142135623730951.	ſ	Polotodi DoniEnum Bratthelata
	This property has the attributes { [[Writable]]: false, [[Enumerable]]: false, [[Configurable]]: false, }.	$\square$	<b>Deleted:</b> DontEnum, DontDelete, ReadOnly
	12 January 2009		

- 139 -

# 15.8.2 Function Properties of the Math Object

Every function listed in this section applies the ToNumber operator to each of its arguments (in left-toright order if there is more than one) and then performs a computation on the resulting number value(s).

In the function descriptions below, the symbols NaN, -0, +0,  $-\infty$  and  $+\infty$  refer to the number values described in 8.5.

NOTE

The behaviour of the functions acos, asin, atan, atan2, cos, exp, log, pow, sin, and sqrt is not precisely specified here except to require specific results for certain argument values that represent boundary cases of interest. For other argument values, these functions are intended to compute approximations to the results of familiar mathematical functions, but some latitude is allowed in the choice of approximation algorithms. The general intent is that an implementer should be able to use the same mathematical library for ECMAScript on a given hardware platform that is available to C programmers on that platform.

Although the choice of algorithms is left to the implementation, it is recommended (but not specified by this standard) that implementations use the approximation algorithms for IEEE 754 arithmetic contained in **fdlibm**, the freely distributable mathematical library from Sun Microsystems (<u>fdlibm-comment@sunpro.eng.sun.com</u>). This specification also requires specific results for certain argument values that represent boundary cases of interest

### 15.8.2.1 abs (x)

Returns the absolute value of x; the result has the same magnitude as x but has positive sign.

If x is NaN, the result is NaN, If x is -0, the result is +0.

If x is  $-\infty$ , the result is  $+\infty$ .

# 15.8.2.2 acos (x)

Returns an implementation-dependent approximation to the arc cosine of x. The result is expressed in radians and ranges from +0 to  $+\pi$ .

If x is NaN, the result is NaN. If x is greater than 1, the result is NaN. If x is less than -1, the result is NaN. If x is exactly 1, the result is +0.

# 15.8.2.3 asin (x)

Returns an implementation-dependent approximation to the arc sine of x. The result is expressed in radians and ranges from  $-\pi/2$  to  $+\pi/2$ .

If x is NaN, the result is NaN. If x is greater than 1, the result is NaN. If x is less than -1, the result is NaN. If x is +0, the result is +0.

If x is -0, the result is -0.

# 15.8.2.4 atan (x)

Returns an implementation-dependent approximation to the arc tangent of x. The result is expressed in radians and ranges from  $-\pi/2$  to  $+\pi/2$ .

If x is NaN, the result is NaN.

If x is +0, the result is +0.

If x is -0, the result is -0.

If x is  $+\infty$ , the result is an implementation-dependent approximation to  $+\pi/2$ .

If x is  $-\infty$ , the result is an implementation-dependent approximation to  $-\pi/2$ .

12 January 2009

- 140 -

# 15.8.2.5 atan2 (y, x)

Returns an implementation-dependent approximation to the arc tangent of the quotient y/x of the arguments y and x, where the signs of y and x are used to determine the quadrant of the result. Note that it is intentional and traditional for the two-argument arc tangent function that the argument named y be first and the argument named x be second. The result is expressed in radians and ranges from  $-\pi$  to  $+\pi$ .

If either x or y is NaN, the result is NaN.

If y > 0 and x is +0, the result is an implementation-dependent approximation to  $+\pi/2$ .

If y>0 and x is -0, the result is an implementation-dependent approximation to  $+\pi/2$ .

If y is +0 and x>0, the result is +0.

If y is +0 and x is +0, the result is +0.

If y is +0 and x is -0, the result is an implementation-dependent approximation to  $+\pi$ .

If y is +0 and x<0, the result is an implementation-dependent approximation to  $+\pi$ .

If y is -0 and  $x \ge 0$ , the result is -0.

If y is -0 and x is +0, the result is -0.

If y is -0 and x is -0, the result is an implementation-dependent approximation to  $-\pi$ .

If y is -0 and x<0, the result is an implementation-dependent approximation to  $-\pi$ .

If y < 0 and x is +0, the result is an implementation-dependent approximation to  $-\pi/2$ .

If y<0 and x is -0, the result is an implementation-dependent approximation to  $-\pi/2$ .

If y > 0 and y is finite and x is  $+\infty$ , the result is +0.

If y>0 and y is finite and x is  $-\infty$ , the result if an implementation-dependent approximation to  $+\pi$ . If y<0 and y is finite and x is  $+\infty$ , the result is -0.

If y<0 and y is finite and x is  $-\infty$ , the result is an implementation-dependent approximation to  $-\pi$ .

If y is  $+\infty$  and x is finite, the result is an implementation-dependent approximation to  $+\pi/2$ .

If y is  $-\infty$  and x is finite, the result is an implementation-dependent approximation to  $-\pi/2$ .

If y is  $+\infty$  and x is  $+\infty$ , the result is an implementation-dependent approximation to  $+\pi/4$ .

If y is  $+\infty$  and x is  $-\infty$ , the result is an implementation-dependent approximation to  $+3\pi/4$ .

If y is  $-\infty$  and x is  $+\infty$ , the result is an implementation-dependent approximation to  $-\pi/4$ .

If y is  $-\infty$  and x is  $-\infty$ , the result is an implementation-dependent approximation to  $-3\pi/4$ .

# 15.8.2.6 ceil (x)

Returns the smallest (closest to  $-\infty$ ) number value that is not less than x and is equal to a mathematical integer. If x is already an integer, the result is x.

If x is NaN, the result is NaN. If x is +0, the result is +0.

If x is -0, the result is -0.

If x is  $+\infty$ , the result is  $+\infty$ .

If x is  $-\infty$ , the result is  $-\infty$ .

If x is less than 0 but greater than -1, the result is -0.

The value of Math.ceil(x) is the same as the value of -Math.floor(-x).

# 15.8.2.7 cos (x)

Returns an implementation-dependent approximation to the cosine of x. The argument is expressed in radians.

If x is NaN, the result is NaN. If x is +0, the result is 1. If x is -0, the result is 1. If x is  $-\infty$ , the result is NaN.

12 January 2009

# - 141 -

If x is  $-\infty$ , the result is NaN.

# 15.8.2.8 exp (x)

Returns an implementation-dependent approximation to the exponential function of x (e raised to the power of x, where e is the base of the natural logarithms).

If x is NaN, the result is NaN. If x is +0, the result is 1. If x is -0, the result is 1. If x is  $+\infty$ , the result is  $+\infty$ . If x is  $-\infty$ , the result is +0.

# 15.8.2.9 floor (x)

Returns the greatest (closest to  $+\infty$ ) number value that is not greater than x and is equal to a mathematical integer. If x is already an integer, the result is x.

If x is NaN, the result is NaN. If x is +0, the result is +0. If x is -0, the result is -0. If x is  $+\infty$ , the result is  $+\infty$ . If x is  $-\infty$ , the result is  $-\infty$ . If x is greater than 0 but less than 1, the result is +0.

NOTE

The value of Math.floor(x) is the same as the value of -Math.ceil(-x).

#### 15.8.2.10 log (x)

Returns an implementation-dependent approximation to the natural logarithm of x.

If x is NaN, the result is NaN. If x is less than 0, the result is NaN. If x is +0 or -0, the result is  $-\infty$ . If x is 1, the result is +0. If x is  $+\infty$ , the result is  $+\infty$ .

# 15.8.2.11 max ( [ value1 [ , value2 [ , ... ] ] ] )

Given zero or more arguments, calls ToNumber on each of the arguments and returns the largest of the resulting values.

If no arguments are given, the result is  $-\infty$ .

If any value is NaN, the result is NaN.

The comparison of values to determine the largest value is done as in 11.8.5 except that +0 is considered to be larger than -0.

The length property of the max method is 2.

# 15.8.2.12 min ( [ value1 [ , value2 [ , ... ] ] ] )

Given zero or more arguments, calls ToNumber on each of the arguments and returns the smallest of the resulting values.

If no arguments are given, the result is  $+\infty$ .

If any value is NaN, the result is NaN.

The comparison of values to determine the smallest value is done as in 11.8.5 except that +0 is considered to be larger than -0.

The length property of the min method is 2.

12 January 2009

# - 142 -

# 15.8.2.13 pow (x, y)

Returns an implementation-dependent approximation to the result of raising x to the power y.

If y is NaN, the result is NaN.

If y is +0, the result is 1, even if x is NaN.

If y is -0, the result is 1, even if x is NaN.

If x is NaN and y is nonzero, the result is NaN.

If abs(x) > 1 and y is  $+\infty$ , the result is  $+\infty$ .

If abs(x) > 1 and y is  $-\infty$ , the result is +0.

If abs(x) == 1 and y is  $+\infty$ , the result is NaN.

If abs(x) = 1 and y is  $-\infty$ , the result is NaN.

If abs(x) < 1 and y is  $+\infty$ , the result is +0.

If  $abs(x) \le 1$  and y is  $-\infty$ , the result is  $+\infty$ .

If x is  $+\infty$  and y>0, the result is  $+\infty$ .

If x is  $+\infty$  and y<0, the result is +0.

If x is  $-\infty$  and y>0 and y is an odd integer, the result is  $-\infty$ .

If x is  $-\infty$  and y>0 and y is not an odd integer, the result is  $+\infty$ .

If x is  $-\infty$  and y<0 and y is an odd integer, the result is -0.

If x is  $-\infty$  and y<0 and y is not an odd integer, the result is +0.

If x is +0 and y>0, the result is +0.

If x is +0 and y<0, the result is  $+\infty$ .

If x is -0 and y>0 and y is an odd integer, the result is -0.

If x is -0 and y > 0 and y is not an odd integer, the result is +0.

If x is -0 and y<0 and y is an odd integer, the result is  $-\infty$ .

If x is -0 and y<0 and y is not an odd integer, the result is  $+\infty$ .

If x < 0 and x is finite and y is finite and y is not an integer, the result is NaN.

# 15.8.2.14 random ()

Returns a number value with positive sign, greater than or equal to 0 but less than 1, chosen randomly or pseudo randomly with approximately uniform distribution over that range, using an implementation-dependent algorithm or strategy. This function takes no arguments.

# 15.8.2.15 round (x)

Returns the number value that is closest to x and is equal to a mathematical integer. If two integer number values are equally close to x, then the result is the number value that is closer to  $+\infty$ . If x is already an integer, the result is x.

If x is NaN, the result is NaN.

If x is +0, the result is +0.

If x is -0, the result is -0.

If x is  $+\infty$ , the result is  $+\infty$ .

If x is  $-\infty$ , the result is  $-\infty$ .

If x is greater than 0 but less than 0.5, the result is +0.

If x is less than 0 but greater than or equal to -0.5, the result is -0.

### NOTE 1

Math.round(3.5) returns 4, but Math.round(-3.5) returns -3.

### NOTE 2

The value of Math.round(x) is the same as the value of Math.floor(x+0.5), except when x is -0 or is less than 0 but greater than or equal to -0.5; for these cases Math.round(x) returns -0, but Math.floor(x+0.5) returns +0.

12 January 2009

# - 143 -

- 144 -

# 15.8.2.16 sin (x)

Returns an implementation-dependent approximation to the sine of x. The argument is expressed in radians.

If x is NaN, the result is NaN. If x is +0, the result is +0. If x is -0, the result is -0. If x is  $+\infty$  or  $-\infty$ , the result is NaN.

# 15.8.2.17 sqrt (x)

Returns an implementation-dependent approximation to the square root of x.

If x is NaN, the result is NaN. If x less than 0, the result is NaN. If x is +0, the result is +0. If x is -0, the result is -0. If x is  $+\infty$ , the result is  $+\infty$ .

# 15.8.2.18 tan (x)

Returns an implementation-dependent approximation to the tangent of x. The argument is expressed in radians.

If x is NaN, the result is NaN. If x is +0, the result is +0. If x is -0, the result is -0. If x is  $\pm \infty$  or  $-\infty$ , the result is NaN.

# 15.9 Date Objects

# 15.9.1 Overview of Date Objects and Definitions of Internal Operators

A Date object contains a number indicating a particular instant in time to within a millisecond. The number may also be **NaN**, indicating that the Date object does not represent a specific instant of time.

The following sections define a number of functions for operating on time values. Note that, in every case, if any argument to such a function is **NaN**, the result will be **NaN**.

# 15.9.1.1 Time Range

Time is measured in ECMAScript in milliseconds since 01 January, 1970 UTC. Leap seconds are ignored. It is assumed that there are exactly 86,400,000 milliseconds per day. ECMAScript number values can represent all integers from -9,007,199,254,740,991 to 9,007,199,254,740,991; this range suffices to measure times to millisecond precision for any instant that is within approximately 285,616 years, either forward or backward, from 01 January, 1970 UTC.

The actual range of times supported by ECMAScript Date objects is slightly smaller: exactly – 100,000,000 days to 100,000,000 days measured relative to midnight at the beginning of 01 January, 1970 UTC. This gives a range of 8,640,000,000,000,000 milliseconds to either side of 01 January, 1970 UTC.

The exact moment of midnight at the beginning of 01 January, 1970 UTC is represented by the value +0.

# 15.9.1.2 Day Number and Time within Day

A given time value t belongs to day number

Day(t) = floor(t / msPerDay)

where the number of milliseconds per day is

msPerDay = 86400000

The remainder is called the time within the day:

TimeWithinDay(t) = t modulo msPerDay

#### 15.9.1.3 Year Number

ECMAScript uses an extrapolated Gregorian system to map a day number to a year number and to determine the month and date within that year. In this system, leap years are precisely those which are (divisible by 4) and ((not divisible by 100) or (divisible by 400)). The number of days in year number y is therefore defined by

DaysInYear(y) = 365 if (y modulo 4)  $\neq$ = 366 if (y modulo 4) = 0 and (y modulo 100)  $\neq$ = 365 if (y modulo 100) = 0 and (y modulo 400)  $\neq$ = 366 if (y modulo 400) = 0

All non-leap years have 365 days with the usual number of days per month and leap years have an extra day in February. The day number of the first day of year y is given by:

 $DayFromYear(y) = 365 \times (y-1970) + floor((y-1969)/4) - floor((y-1901)/100) + floor((y-1601)/400)$ 

The time value of the start of a year is:

TimeFromYear(y) = msPerDay × DayFromYear(y)

A time value determines a year by:

YearFromTime(t) = the largest integer y (closest to positive infinity) such that TimeFromYear(y)  $\leq t$ 

The leap-year function is 1 for a time within a leap year and otherwise is zero:

InLeapYear(t)	= 0 if DaysInYear(YearFromTime( $t$ )) = 365
	= 1 if DaysInYear(YearFromTime $(t)$ ) = 366

# 15.9.1.4 Month Number

Months are identified by an integer in the range 0 to 11, inclusive. The mapping MonthFromTime(t) from a time value t to a month number is defined by:

MonthFromTime( <i>t</i> )	= 0	if	0	$\leq$ DayWithinYear(t) $< 31$
	= 1	if	31	$\leq$ DayWithinYear (t) $\leq$ 59+InLeapYear(t)
	= 2	if	59+InLeapYear(t)	$\leq$ DayWithinYear (t) $\leq$ 90+InLeapYear(t)
	= 3	if	90+InLeapYear(t)	$\leq$ DayWithinYear (t) $<$ 120+InLeapYear(t)
	= 4	if	120+InLeapYear(t)	$\leq$ DayWithinYear (t) $<$ 151+InLeapYear(t)
	= 5	if	151+InLeapYear(t)	$\leq$ DayWithinYear (t) $<$ 181+InLeapYear(t)
	= 6	if	$181 + \ln \text{LeapYear}(t)$	$\leq$ DayWithinYear (t) $\leq$ 212+InLeapYear(t)
	= 7	if	$212 + \ln \text{LeapYear}(t)$	$\leq$ DayWithinYear (t) $\leq$ 243+InLeapYear(t)
	= 8	if	243+InLeapYear(t)	$\leq$ DayWithinYear (t) $\leq$ 273+InLeapYear(t)
	= 9	if	273+InLeapYear(t)	$\leq$ DayWithinYear (t) $\leq$ 304+InLeapYear(t)
	= 10	if	304+InLeapYear(t)	$\leq$ DayWithinYear (t) $\leq$ 334+InLeapYear(t)
	= 11	if	334+InLeapYear(t)	$\leq$ DayWithinYear (t) $\leq$ 365+InLeapYear(t)

where

DayWithinYear(t) = Day(t) - DayFromYear(YearFromTime(t))

A month value of 0 specifies January; 1 specifies February; 2 specifies March; 3 specifies April; 4 specifies May; 5 specifies June; 6 specifies July; 7 specifies August; 8 specifies September; 9 specifies October; 10 specifies November; and 11 specifies December. Note that MonthFromTime(0) = 0, corresponding to Thursday, 01 January, 1970.

#### 15.9.1.5 Date Number

DateFrom

A date number is identified by an integer in the range 1 through 31, inclusive. The mapping DateFromTime(t) from a time value t to a month number is defined by:

Time(t)	= DayWithinYear(t)+1	if MonthFromTime( <i>t</i> )=0
	= DayWithinYear( $t$ )-30	if MonthFromTime(t)=1
	= DayWithinYear( $t$ )-58-InLeapYear( $t$ )	if MonthFromTime(t)=2

12 January 2009

- 145 -

- 146 -

= DayWithinYear(t)-89-InLeapYear(t)	if MonthFromTime(t)=3
= DayWithinYear( $t$ )-119-InLeapYear( $t$ )	if MonthFromTime(t)=4
= DayWithinYear( $t$ )-150-InLeapYear( $t$ )	if MonthFromTime(t)=5
= DayWithinYear(t)-180-InLeapYear(t)	if MonthFromTime(t)=6
= DayWithinYear( $t$ ) $-211$ $-$ InLeapYear( $t$ )	if MonthFromTime(t)=7
= DayWithinYear( $t$ ) $-242$ $-InLeapYear(t)$	if MonthFromTime(t)=8
= DayWithinYear( $t$ )-272-InLeapYear( $t$ )	if MonthFromTime(t)=9
= DayWithinYear( $t$ )-303-InLeapYear( $t$ )	if MonthFromTime(t)=10
= DayWithinYear( $t$ )-333-InLeapYear( $t$ )	if MonthFromTime(t)=11

# 15.9.1.6 Week Day

The weekday for a particular time value t is defined as

WeekDay(t) = (Day(t) + 4) modulo 7

A weekday value of 0 specifies Sunday; 1 specifies Monday; 2 specifies Tuesday; 3 specifies Wednesday; 4 specifies Thursday; 5 specifies Friday; and 6 specifies Saturday. Note that WeekDay(0) = 4, corresponding to Thursday, 01 January, 1970.

# 15.9.1.7 Local Time Zone Adjustment

An implementation of ECMAScript is expected to determine the local time zone adjustment. The local time zone adjustment is a value LocalTZA measured in milliseconds which when added to UTC represents the local *standard* time. Daylight saving time is *not* reflected by LocalTZA. The value LocalTZA does not vary with time but depends only on the geographic location.

### 15.9.1.8 Daylight Saving Time Adjustment

An implementation of ECMAScript is expected to determine the daylight saving time algorithm. The algorithm to determine the daylight saving time adjustment DaylightSavingTA(t), measured in milliseconds, must depend only on four things:

(1) the time since the beginning of the year

t – TimeFromYear(YearFromTime(t))

(2) whether t is in a leap year

InLeapYear(t)

(3) the week day of the beginning of the year

WeekDay(TimeFromYear(YearFromTime(t))

and (4) the geographic location.

The implementation of ECMAScript should not try to determine whether the exact time was subject to daylight saving time, but just whether daylight saving time would have been in effect if the current daylight saving time algorithm had been used at the time. This avoids complications such as taking into account the years that the locale observed daylight saving time year round.

If the host environment provides functionality for determining daylight saving time, the implementation of ECMAScript is free to map the year in question to an equivalent year (same leap-year-ness and same starting week day for the year) for which the host environment provides daylight saving time information. The only restriction is that all equivalent years should produce the same result.

### 15.9.1.9 Local Time

Conversion from UTC to local time is defined by

LocalTime(t) = t + LocalTZA + DaylightSavingTA(t)

Conversion from local time to UTC is defined by

UTC(t) = t - LocalTZA - DaylightSavingTA(t - LocalTZA)

Note that UTC(LocalTime(t)) is not necessarily always equal to t.

12 January 2009

Deleted: 8

**Comment [pL15]:** This assertion is incorrect. It assumes time zone boundaries are fixed for eternity. It is not, and is subject to politics (as seen by the recent DST change that has happened in US.

The wording in this section needs to change.

# Deleted: 9

**Comment [pL16]:** Same as the earlier comment. This assertion about DST is incorrect. The wording needs to be changed.

# - 147 -

# 15.9.1.10 Hours, Minutes, Second, and Milliseconds

The following functions are useful in decomposing time values:

HourFromTime(t) = floor(t / msPerHour) modulo HoursPerDay

MinFromTime(t) = floor(t / msPerMinute) modulo MinutesPerHour

SecFromTime(t) = floor(t / msPerSecond) modulo SecondsPerMinute

msFromTime(t) = t modulo msPerSecond

where

HoursPerDay = 24

MinutesPerHour = 60

SecondsPerMinute = 60

msPerSecond = 1000

msPerMinute = msPerSecond × SecondsPerMinute = 60000

msPerHour = msPerMinute × MinutesPerHour = 3600000

# 15.9.1.11 MakeTime (hour, min, sec, ms)

The operator MakeTime calculates a number of milliseconds from its four arguments, which must be ECMAScript number values. This operator functions as follows:

- 1. If hour is not finite or min is not finite or sec is not finite or ms is not finite, return NaN.
- 2. Call ToInteger(hour).
- 3. Call ToInteger(min).
- 4. Call ToInteger(sec). 5
- Call ToInteger(ms).
- Compute Result(2) \* msPerHour + Result(3) \* msPerMinute + Result(4) \* msPerSecond + 6. Result(5), performing the arithmetic according to IEEE 754 rules (that is, as if using the ECMAScript operators \* and +). 7

# Return Result(6).

# 15.9.1.12 MakeDay (year, month, date)

The operator MakeDay calculates a number of days from its three arguments, which must be ECMAScript number values. This operator functions as follows:

- If year is not finite or month is not finite or date is not finite, return NaN.
- Call ToInteger(year)
- Call ToInteger(month). 3.
- 4. Call ToInteger(date).
- 5. Compute Result(2) + floor(Result(3)/12).
- Compute Result(3) modulo 12. 6.
- 7. Find a value t such that YearFromTime(t) == Result(5) and MonthFromTime(t) == Result(6) and DateFromTime(t) == 1; but if this is not possible (because some argument is out of range), return NaN
- Compute Day(Result(7)) + Result(4) 1. 8. 9. Return Result(8).

# 15.9.1.13 MakeDate (day, time)

The operator MakeDate calculates a number of milliseconds from its two arguments, which must be ECMAScript number values. This operator functions as follows:

- 1. If day is not finite or time is not finite, return NaN.
- Compute  $day \times msPerDay + time$ . 2.
- 3. Return Result(2).

12 January 2009

# Comment [pL17]: From AWB:

Need to defiine TimeValue and make it clear that a TimeValue is what this function returns. Needed for Date.now().

# 15.9.1.14 TimeClip (time)

The operator TimeClip calculates a number of milliseconds from its argument, which must be an ECMAScript number value. This operator functions as follows:

- If *time* is not finite, return NaN.
   If abs(Result(1)) > 8.64 x 10<sup>15</sup>, return NaN.
- 3. Return an implementation-dependent choice of either ToInteger(Result(2)) or ToInteger(Result(2)) + (+0)
  - (Adding a positive zero converts -0 to +0.)

#### NOTE

The point of step 3 is that an implementation is permitted a choice of internal representations of time values, for example as a 64-bit signed integer or as a 64-bit floating-point value. Depending on the implementation, this internal representation may or may not distinguish -0 and +0.

# 15.9.1.15 Date Time string format

The Simplified ISO 8601 format is as follows: YYYY-MM-DDTHH:mm:ss.sssTZ

Where the fields are as follows:

**YYYY** is the year in the Gregorian calendar.

MM is the month of the year between 01 (January) and 12 (December)

DD is the day of the month between 01 and 31.

The "T" appears literally in the string, to indicate the beginning of the time element, as specified in ISO 8601.

**HH** is the number of complete hours that have passed since midnight

mm is the number of complete minutes since the start of the hour

ss is the number of complete seconds since the start of the minute

The '.' (dot)

**sss** is the number of complete milliseconds since the start of the second.

Both the '. ' And the milliseconds field are optional

**TZ** is the timezone specified as **Z** (for UTC) or either + or - followed by a time expression HH:MM

# **Extended** years

ECMAScript requires the ability to specify 6 digit years (extended years); approximately 285,616 years, either forward or backward, from 01 January, 1970 UTC. To represent years before 0 or after 9999, ISO 8601 permits the expansion of the year representation, but only by prior agreement between the sender and the receiver. In thesimplified ECMAScript format such an expanded year representation shall have 2 extra year digits and is always prefixed with a + or - sign with the convention that year 0 is positive.

#### <u>NOTE</u>

This format includes date-only forms:

#### YYYY YYYY-MM YYYY-MM-DD

Time-only forms with an optional time zone appended:

THH:mm THH:mm:ss THH:mm:ss.sss

It also includes "date-times" which could be any combination of the above.

All numbers must be base 10.

12 January 2009

# - 148 -

Illegal values (out-of-bounds as well as syntax errors) in a format string means that the format string is not a valid instance of this format.

As every day both starts and ends with midnight, the two notations 00:00 and 24:00 are available to distinguish the two midnights that can be associated with one date. This means that the following two notations refer to exactly the same point in time: 1995-02-04T24:00 and 1995-02-05T00:00

There exists no international standard that specifies abbreviations for civil time zones like CET, EST, etc. and sometimes the same abbreviation is even used for two very different time zones. For this reason, ISO 8601 and this format specifies *numeric* representations of date and time.

# 15.9.2 The Date Constructor Called as a Function

When **Date** is called as a function rather than as a constructor, it returns a string representing the current time (UTC).

NOTE

The function call **Date(...)** is not equivalent to the object creation expression **new Date(...)** with the same arguments.

# 15.9.2.1 Date ( [ year [, month [, date [, hours [, minutes [, seconds [, ms ] ] ] ] ] ] )

All of the arguments are optional; any arguments supplied are accepted but are completely ignored. A string is created and returned as if by the expression (new Date()).toString() where Date is the standard built-in constructor with that name and toString is the standard built-in method Date.prototype.toString.

# 15.9.3 The Date Constructor

When **Date** is called as part of a **new** expression, it is a constructor: it initialises the newly created object.

# 15.9.3.1 new Date (year, month [, date [, hours [, minutes [, seconds [, ms ] ] ] ] )

When **Date** is called with two to seven arguments, it computes the date from *year*, *month*, and (optionally) *date*, *hours*, *minutes*, *seconds* and *ms*.

The [[Prototype]] property of the newly constructed object is set to the original Date prototype object, the one that is the initial value of **Date.prototype** (15.9.4.1).

The [[Class]] property of the newly constructed object is set to "Date".

### The [[Extensible]] property of the newly constructed object is set to true.

### The [[PrimitiveValue]] property of the newly constructed object is set as follows:

- 1. Call ToNumber(year).
- 2. Call ToNumber(month).
- 3. If *date* is supplied use ToNumber(*date*); else use 1.
- 4. If *hours* is supplied use ToNumber(*hours*); else use 0.
- 5. If minutes is supplied use ToNumber(minutes); else use 0.
- 6. If seconds is supplied use ToNumber(seconds); else use 0.
- 7. If ms is supplied use ToNumber(ms); else use **0**.
- If Result(1) is not NaN and 0 ≤ ToInteger(Result(1)) ≤ 99, Result(8) is 1900+ToInteger(Result(1)); otherwise, Result(8) is Result(1).
- 9. Compute MakeDay(Result(8), Result(2), Result(3)).
- 10. Compute MakeTime(Result(4), Result(5), Result(6), Result(7)).
- 11. Compute MakeDate(Result(9), Result(10)).
- Set the [[PrimitiveValue]] property of the newly constructed object to TimeClip(UTC(Result(11))).

# 15.9.3.2 new Date (value)

The [[Prototype]] property of the newly constructed object is set to the original Date prototype object, the one that is the initial value of **Date.prototype** (15.9.4.1).

The [[Class]] property of the newly constructed object is set to "Date".

12 January 2009

# - 149 -

# The [[Extensible]] property of the newly constructed object is set to **true**.

The [[PrimitiveValue]] property of the newly constructed object is set as follows:

- 150 -

- 1. Call ToPrimitive(value).
- 2. If Type(Result(1)) is String, then go to step 5.
- 3. Let *V* be ToNumber(Result(1)).
- 4. Set the [[<u>Primitive</u>Value]] property of the newly constructed object to TimeClip(V) and return.
- 5. Parse Result(1) as a date, in exactly the same manner as for the **parse** method (15.9.4.2); let V be the time value for this date.
- 6. Go to step 4.

# 15.9.3.3 new Date ()

The [[Prototype]] property of the newly constructed object is set to the original Date prototype object, the one that is the initial value of **Date.prototype** (15.9.4,1).

The [[Class]] property of the newly constructed object is set to "Date".

The [[Extensible]] property of the newly constructed object is set to true.

The [[PrimitiveValue]] property of the newly constructed object is set to the current time (UTC).

### 15.9.4 Properties of the Date Constructor

The value of the internal [[Prototype]] property of the Date constructor is the Function prototype object (15.3.4).

Besides the internal properties and the **length** property (whose value is **7**), the Date constructor has the following properties:

# 15.9.4.1 Date.prototype

The initial value of **Date.prototype** is the built-in Date prototype object (15.9.5).

This property has the attributes { [[Writable]]: false, [[Enumerable]]: false, [[Configurable]]: false, }.

# 15.9.4.2 Date.parse (string)

The **parse** function applies the ToString operator to its argument and interprets the resulting string as a date; it returns a number, the UTC time value corresponding to the date. The string may be interpreted as a local time, a UTC time, or a time in some other time zone, depending on the contents of the string. The function first attempts to parse the format of the string according to the rules called out in Date Time String Format (15.9.115). If the string does not conform to that format the function may fall back to any implementation-specific heuristics or implementation-specific date formats. Unrecognizable strings or dates containing illegal element values in the format string shall cause **Date.parse** to return NaN.

If x is any Date object whose milliseconds amount is zero within a particular implementation of ECMAScript, then all of the following expressions should produce the same numeric value in that implementation, if all the properties referenced have their initial values:

x.valueOf()

Date.parse(x.toString())

Date.parse(x.toUTCString())

However, the expression

Date.parse(x.toLocaleString())

is not required to produce the same number value as the preceding three expressions and, in general, the value produced by **Date.parse** is implementation-dependent when given any string value that could not be produced in that implementation by the **toString** or **toUTCString** method.

Deleted: DontEnum, DontDelete, ReadOnly

# - 151 -

# 15.9.4.3 Date.UTC (year, month [, date [, hours [, minutes [, seconds [, ms ] ] ] ] )

When the **UTC** function is called with fewer than two arguments, the behaviour is implementationdependent. When the **UTC** function is called with two to seven arguments, it computes the date from *year*, *month* and (optionally) *date*, *hours*, *minutes*, *seconds* and *ms*. The following steps are taken:

- 1. Call ToNumber(year).
- 2. Call ToNumber(month).
- 3. If *date* is supplied use ToNumber(*date*); else use 1.
- 4. If *hours* is supplied use ToNumber(*hours*); else use **0**.
- 5. If *minutes* is supplied use ToNumber(*minutes*); else use **0**.
- 6. If seconds is supplied use ToNumber(seconds); else use 0.
- 7. If ms is supplied use ToNumber(ms); else use **0**.
- If Result(1) is not NaN and 0 ≤ ToInteger(Result(1)) ≤ 99, Result(8) is 1900+ToInteger(Result(1)); otherwise, Result(8) is Result(1).
- 9. Compute MakeDay(Result(8), Result(2), Result(3)).
- 10. Compute MakeTime(Result(4), Result(5), Result(6), Result(7)).
- 11. Return TimeClip(MakeDate(Result(9), Result(10))).

The length property of the UTC function is 7.

#### NOTE

The UTC function differs from the Date constructor in two ways: it returns a time value as a number, rather than creating a Date object, and it interprets the arguments in UTC rather than as local time.

# 15.9.4.4 Date.now ( )

The now method produces the time value at the time of the call.

# 15.9.5 Properties of the Date Prototype Object

The Date prototype object is itself a Date object (its [[Class]] is "Date") whose value is NaN.

The value of the internal [[Prototype]] property of the Date prototype object is the Object prototype object (15.2.3.1).

In following descriptions of functions that are properties of the Date prototype object, the phrase "this Date object" refers to the object that is the **this** value for the invocation of the function. None of these functions are generic; a **TypeError** exception is thrown if the **this** value is not an object for which the value of the internal [[Class]] property is "**Date**". Also, the phrase "this time value" refers to the number value for the time represented by this Date object, that is, the value of the internal [[**Primitive**Value]] property of this Date object.

#### 15.9.5.1 Date.prototype.constructor

The initial value of Date.prototype.constructor is the built-in Date constructor.

#### 15.9.5.2 Date.prototype.toString ()

This function returns a string value. The contents of the string are implementation-dependent, but are intended to represent the Date in the current time zone in a convenient, human-readable form.

# <u>NOTE</u>

For any Date value d whose milliseconds amount is zero, the result Date.parse(d.toString()) is equal to d.valueOf(). See section 15.9.4.2.

### 15.9.5.3 Date.prototype.toDateString ()

This function returns a string value. The contents of the string are implementation-dependent, but are intended to represent the "date" portion of the Date in the current time zone in a convenient, human-readable form.

### 15.9.5.4 Date.prototype.toTimeString ()

This function returns a string value. The contents of the string are implementation-dependent, but are intended to represent the "time" portion of the Date in the current time zone in a convenient, human-readable form.

12 January 2009

Comment [pL18]: From AWB:

Needs to be defined. Need to specify that sequential calls to this function return monotonically nondecreasing values.

**Deleted:** NOTE¶ It is intended that for any Date value d, the result of Date.prototype.parse(d.toString( )) (15.9.4.2) is equal to d.

of

# 15.9.5.5 Date.prototype.toLocaleString ()

This function returns a string value. The contents of the string are implementation-dependent, but are intended to represent the Date in the current time zone in a convenient, human-readable form that corresponds to the conventions of the host environment's current locale.

# NOTE

The first parameter to this function is likely to be used in a future version of this standard; it is recommended that implementations do not use this parameter position for anything else.

# 15.9.5.6 Date.prototype.toLocaleDateString ( )

This function returns a string value. The contents of the string are implementation-dependent, but are intended to represent the "date" portion of the Date in the current time zone in a convenient, human-readable form that corresponds to the conventions of the host environment's current locale.

#### NOTE

The first parameter to this function is likely to be used in a future version of this standard; it is recommended that implementations do not use this parameter position for anything else.

# 15.9.5.7 Date.prototype.toLocaleTimeString ()

This function returns a string value. The contents of the string are implementation-dependent, but are intended to represent the "time" portion of the Date in the current time zone in a convenient, human-readable form that corresponds to the conventions of the host environment's current local e.

# NOTE

The first parameter to this function is likely to be used in a future version of this standard; it is recommended that implementations do not use this parameter position for anything else.

# 15.9.5.8 Date.prototype.valueOf ( )

The **valueOf** function returns a number, which is this time value.

# 15.9.5.9 Date.prototype.getTime ( )

1. If the this value is not an object whose [[Class]] property is "Date", throw a TypeError

- exception.
- 2. Return this time value.

# 15.9.5.10 Date.prototype.getFullYear ()

Let *t* be this time value.

- If t is NaN, return NaN. Return YearFromTime(LocalTime(t)).
- Return rearrion rine (Locarrine (i)).

# 15.9.5.11 Date.prototype.getUTCFullYear ( )

- 1. Let *t* be this time value.
- 2. If t is NaN, return NaN.
- 3. Return YearFromTime(t).

# 15.9.5.12 Date.prototype.getMonth ( )

- 1. Let t be this time value.
- 2. If t is NaN, return NaN.
- 3. Return MonthFromTime(LocalTime(t)).

### 15.9.5.13 Date.prototype.getUTCMonth ()

- 1. Let *t* be this time value.
- 2. If t is NaN, return NaN.
- 3. Return MonthFromTime(*t*).

# 15.9.5.14 Date.prototype.getDate ( )

- 1. Let *t* be this time value.
- 2. If t is NaN, return NaN.
- 3. Return DateFromTime(LocalTime(t)).

12 January 2009

- 152 -

# - 153 -

# 15.9.5.15 Date.prototype.getUTCDate ()

- Let *t* be this time value.
   If *t* is NaN, return NaN.
- 3. Return DateFromTime(t).

# 15.9.5.16 Date.prototype.getDay ()

- 1. Let *t* be this time value.
- 2. If t is NaN, return NaN.
- 3. Return WeekDay(LocalTime(t)).

# 15.9.5.17 Date.prototype.getUTCDay ( )

- 1. Let *t* be this time value.
- 2. If t is NaN, return NaN.
- 3. Return WeekDay(t).

# 15.9.5.18 Date.prototype.getHours ()

- 1. Let *t* be this time value.
- 2. If t is NaN, return NaN.
- 3. Return HourFromTime(LocalTime(t)).
- 15.9.5.19 Date.prototype.getUTCHours ()
  - 1. Let *t* be this time value.
  - 2. If t is NaN, return NaN.
  - 3. Return HourFromTime(t).

# 15.9.5.20 Date.prototype.getMinutes ()

- 1. Let *t* be this time value.
- 2. If t is NaN, return NaN.
- Return MinFromTime(LocalTime(t)).

# 15.9.5.21 Date.prototype.getUTCMinutes ()

- Let t be this time value.
   If t is NaN, return NaN.
- 3. Return MinFromTime(t).

# 15.9.5.22 Date.prototype.getSeconds ()

- Let t be this time value.
   If t is NaN, return NaN.
- 3. Return SecFromTime(LocalTime(t)).

# 15.9.5.23 Date.prototype.getUTCSeconds ()

- 1. Let t be this time value.
- 2. If t is NaN, return NaN.
- 3. Return SecFromTime(t).

# 15.9.5.24 Date.prototype.getMilliseconds ()

- 1. Let *t* be this time value.
- If t is NaN, return NaN.
- If t is NaN, return NaN.
   Return msFromTime(LocalTime(t)).

# 15.9.5.25 Date.prototype.getUTCMilliseconds ()

- 1. Let *t* be this time value.
- If t is NaN, return NaN.
   Return msFromTime(t).

#### 15.9.5.26 Date.prototype.getTimezoneOffset ()

Returns the difference between local time and UTC time in minutes.

- 1. Let *t* be this time value.
- 2. If t is NaN, return NaN.
- 3. Return (t LocalTime(t)) / msPerMinute.

# 15.9.5.27 Date.prototype.setTime (time)

- 1. If the this value is not a Date object, throw a TypeError exception.
- 2. Call ToNumber(*time*).
- 3. Call TimeClip(Result(1)).
- 4. Set the [[<u>Primitive</u>Value]] property of the **this** value to Result(2).
- 5. Return the value of the [[PrimitiveValue]] property of the this value.

#### 15.9.5.28 Date.prototype.setMilliseconds (ms)

- 1. Let *t* be the result of LocalTime(this time value).
- 2. Call ToNumber(*ms*).
- 3. Compute MakeTime(HourFromTime(t), MinFromTime(t), SecFromTime(t), Result(2)).
- 4. Compute UTC(MakeDate(Day(t), Result(3))).
- 5. Set the [[<u>Primitive</u>Value]] property of the this value to TimeClip(Result(4)).
- 6. Return the value of the [[PrimitiveValue]] property of the this value.

# 15.9.5.29 Date.prototype.setUTCMilliseconds (ms)

- 1. Let *t* be this time value.
- 2. Call ToNumber(ms).
- 3. Compute MakeTime(HourFromTime(t), MinFromTime(t), SecFromTime(t), Result(2)).
- 4. Compute MakeDate(Day(t), Result(3)).
- 5. Set the [[PrimitiveValue]] property of the this value to TimeClip(Result(4)).
- 6. Return the value of the [[Primitive Value]] property of the this value.

# 15.9.5.30 Date.prototype.setSeconds (sec [, ms ] )

If ms is not specified, this behaves as if ms were specified with the value getMilliseconds().

1. Let *t* be the result of LocalTime(this time value).

- 2. Call ToNumber(sec).
- 3. If ms is not specified, compute msFromTime(t); otherwise, call ToNumber(ms).
- 4. Compute MakeTime(HourFromTime(t), MinFromTime(t), Result(2), Result(3)).
- 5. Compute UTC(MakeDate(Day(t), Result(4))).
- 5. Set the [[<u>Primitive</u>Value]] property of the **this** value to TimeClip(Result(5)).
- 7. Return the value of the [[Primitive Value]] property of the this value.

# The length property of the setSeconds method is 2.

#### 15.9.5.31 Date.prototype.setUTCSeconds (sec [, ms ] )

If ms is not specified, this behaves as if ms were specified with the value getUTCMilliseconds().

- 1. Let t be this time value.
- 2. Call ToNumber(sec).
- 3. If ms is not specified, compute msFromTime(t); otherwise, call ToNumber(ms).
- 4. Compute MakeTime(HourFromTime(t), MinFromTime(t), Result(2), Result(3)).
- 5. Compute MakeDate(Day(*t*), Result(4)).
- 6. Set the [[<u>Primitive</u>Value]] property of the **this** value to TimeClip(Result(5)).
- 7. Return the value of the [[PrimitiveValue]] property of the this value.

# The length property of the setUTCSeconds method is 2.

### 15.9.5.33 Date.prototype.setMinutes (min [, sec [, ms ] ] )

If sec is not specified, this behaves as if sec were specified with the value getSeconds().

If ms is not specified, this behaves as if ms were specified with the value getMilliseconds().

12 January 2009

- 154 -

- 1. Let *t* be the result of LocalTime(this time value).
- Call ToNumber(min). 2.
- 3. If sec is not specified, compute SecFromTime(t); otherwise, call ToNumber(sec).
- 4. If ms is not specified, compute msFromTime(t); otherwise, call ToNumber(ms).
- 5. Compute MakeTime(HourFromTime(t), Result(2), Result(3), Result(4)).
- 6. Compute UTC(MakeDate(Day(t), Result(5))).
- 7. Set the [[PrimitiveValue]] property of the this value to TimeClip(Result(6)).
- 8. Return the value of the [[PrimitiveValue]] property of the this value.

### The length property of the setMinutes method is 3.

#### 15.9.5.34 Date.prototype.setUTCMinutes (min [, sec [, ms ] ] )

If sec is not specified, this behaves as if sec were specified with the value getUTCSeconds().

If ms is not specified, this behaves as if ms were specified with the value getUTCMilliseconds().

- 1. Let *t* be this time value.
- 2 Call ToNumber(min).
- 3. If sec is not specified, compute SecFromTime(t); otherwise, call ToNumber(sec).
- 4. If ms is not specified, compute msFromTime(t); otherwise, call ToNumber(ms).
- 5. Compute MakeTime(HourFromTime(t), Result(2), Result(3), Result(4)).
- Compute MakeDate(Day(t), Result(5)). 6.
- Set the [[PrimitiveValue]] property of the this value to TimeClip(Result(6)). 7.
- Return the value of the [[PrimitiveValue]] property of the this value. 8.

# The length property of the setUTCMinutes method is 3.

# 15.9.5.35 Date.prototype.setHours (hour [, min [, sec [, ms ] ] ] )

If min is not specified, this behaves as if min were specified with the value getMinutes().

If sec is not specified, this behaves as if sec were specified with the value getSeconds().

If ms is not specified, this behaves as if ms were specified with the value getMilliseconds().

- 1. Let *t* be the result of LocalTime(this time value).
- Call ToNumber(hour). 2
- 3. If min is not specified, compute MinFromTime(t); otherwise, call ToNumber(min).
- If sec is not specified, compute SecFromTime(t); otherwise, call ToNumber(sec).
- If ms is not specified, compute secrion rime(t); otherwise, call ToNumber(sec
   If ms is not specified, compute msFromTime(t); otherwise, call ToNumber(ms).
   Compute MakeTime(Result(2), Page14(2), Page14(1), Page14(1)
- Compute MakeTime(Result(2), Result(3), Result(4), Result(5)).
- Compute UTC(MakeDate(Day(t), Result(6))).
- Set the [[PrimitiveValue]] property of the **this** value to TimeClip(Result(7)). Return the value of the [[PrimitiveValue]] property of the **this** value.
- 9

The length property of the setHours method is 4.

### 15.9.5.36 Date.prototype.setUTCHours (hour [, min [, sec [, ms ] ] ] )

If min is not specified, this behaves as if min were specified with the value getUTCMinutes().

If sec is not specified, this behaves as if sec were specified with the value getUTCSeconds().

If ms is not specified, this behaves as if ms were specified with the value getUTCMilliseconds().

- 1. Let *t* be this time value.
- Call ToNumber(hour). 2
- 3. If min is not specified, compute MinFromTime(t); otherwise, call ToNumber(min).
- If sec is not specified, compute SecFromTime(t); otherwise, call ToNumber(sec). 4
- 5. If ms is not specified, compute msFromTime(t); otherwise, call ToNumber(ms).
- Compute MakeTime(Result(2), Result(3), Result(4), Result(5)). 6.
- Compute MakeDate(Day(t), Result(6)). 7.
- Set the [[PrimitiveValue]] property of the this value to TimeClip(Result(7)). 8.
- Return the value of the [[PrimitiveValue]] property of the this value. 9

12 January 2009

- 155 -

# - 156 -

#### The length property of the setUTCHours method is 4.

### 15.9.5.36 Date.prototype.setDate (date)

- 1. Let *t* be the result of LocalTime(this time value).
- 2. Call ToNumber(date).
- Compute MakeDay(YearFromTime(t), MonthFromTime(t), Result(2)). 3
- 4. Compute UTC(MakeDate(Result(3), TimeWithinDay(t))).
- Set the [[<u>Primitive</u>Value]] property of the **this** value to TimeClip(Result(4)). 5
- 6. Return the value of the [[PrimitiveValue]] property of the this value.

# 15.9.5.37 Date.prototype.setUTCDate (date)

- 1. Let *t* be this time value.
- Call ToNumber(date). 2.
- Compute MakeDay(YearFromTime(t), MonthFromTime(t), Result(2)). 3
- 4. Compute MakeDate(Result(3), TimeWithinDay(t)).
- 5. Set the [[PrimitiveValue]] property of the this value to TimeClip(Result(4)).
- 6. Return the value of the [[Primitive Value]] property of the this value.

# 15.9.5.38 Date.prototype.setMonth (month [, date ] )

If *date* is not specified, this behaves as if *date* were specified with the value getDate().

- Let t be the result of LocalTime(this time value).
- Call ToNumber(month). 2.
- 3. If date is not specified, compute DateFromTime(t); otherwise, call ToNumber(date).
- 4. Compute MakeDay(YearFromTime(t), Result(2), Result(3)).
- Compute UTC(MakeDate(Result(4), TimeWithinDay(t))). 5.
- Set the [[Primitive Value]] property of the this value to TimeClip(Result(5)).
   Return the value of the [[Primitive Value]] property of the this value.

#### The length property of the setMonth method is 2.

# 15.9.5.39 Date.prototype.setUTCMonth (month [, date ] )

If date is not specified, this behaves as if date were specified with the value getUTCDate().

- 1. Let t be this time value.
- Call ToNumber(month).
- If date is not specified, compute DateFromTime(t); otherwise, call ToNumber(date).
- Compute MakeDay(YearFromTime(t), Result(2), Result(3)).
- Compute MakeDate(Result(4), TimeWithinDay(t)).
- Set the [[PrimitiveValue]] property of the this value to TimeClip(Result(5)).
- 7. Return the value of the [[Primitive Value]] property of the this value.

# The length property of the setUTCMonth method is 2.

### 15.9.5.40 Date.prototype.setFullYear (year [, month [, date ] ] )

If month is not specified, this behaves as if month were specified with the value getMonth().

If date is not specified, this behaves as if date were specified with the value getDate().

1. Let t be the result of LocalTime(this time value); but if this time value is NaN, let t be +0.

- Call ToNumber(vear). 2.
- If month is not specified, compute MonthFromTime(t); otherwise, call ToNumber(month).
- 4. If date is not specified, compute DateFromTime(t); otherwise, call ToNumber(date).
- Compute MakeDay(Result(2), Result(3), Result(4)). 5.
- Compute UTC(MakeDate(Result(5), TimeWithinDay(t))). 6.
- Set the [[PrimitiveValue]] property of the this value to TimeClip(Result(6)). 7.
- Return the value of the [[PrimitiveValue]] property of the this value. 8.

The length property of the setFullYear method is 3.

# - 157 -

# 15.9.5.41 Date.prototype.setUTCFullYear (year [, month [, date ] ] )

If month is not specified, this behaves as if month were specified with the value getUTCMonth().

If date is not specified, this behaves as if date were specified with the value getUTCDate().

Let t be this time value; but if this time value is NaN, let t be +0. 1

- Call ToNumber(year). 2.
- 3. If month is not specified, compute MonthFromTime(t); otherwise, call ToNumber(month).
- 4. If date is not specified, compute DateFromTime(t); otherwise, call ToNumber(date).
- 5. Compute MakeDay(Result(2), Result(3), Result(4)).
- Compute MakeDate(Result(5), TimeWithinDay(t)). 6.
- Set the [[PrimitiveValue]] property of the this value to TimeClip(Result(6)). 8. Return the value of the [[Primitive Value]] property of the this value.

The length property of the setUTCFullYear method is 3.

# 15.9.5.42 Date.prototype.toUTCString ()

This function returns a string value. The contents of the string are implementation-dependent, but are intended to represent the Date in a convenient, human-readable form in UTC.

#### NOTE

The intent is to produce a string representation of a date that is more readeable than the format specified in Section 15.9.1.15. It is not essential that the chosen format be unambiguous or easily machine parsable. If an implementation does not have a preferred human-readable format it is recommended to use the format called out in Section 15.9.1.15 but with a space rather than a "T" used to separate the date and time elements.

#### 15.9.5.43 Date.prototype.toISOString()

This function returns a string value. The format of the string is as called out in Date Time string format (15.9.1.15). All fields are present in the string. The time zone is always UTC, denoted by the suffix Z.

# 15.9.5.44 Date.prototype.toJSON ( key )

This function returns the same string as Date.prototype.toISOString().

When the toJSON method is called with argument key, the following steps are taken:

Let O be this object.

Call the [[Get]] method of O with argument "toISOString".

- If IsCallable(Result(2)) is false, go to step 6 Call the [[Call]] method of Result(2) with O as the this value and an empty argument list.
- If Result(4) is a primitive value, return Result(4). Throw a TypeError exception.

NOTE

The toJSON function is intentionally generic; it does not require that its this value be a Date object. Therefore, it can be transferred to other kinds of objects for use as a method. An object is free to use the argument 'key' that is passed in to filter its stringification.

#### 15.9.6 **Properties of Date Instances**

Date instances have no special properties beyond those inherited from the Date prototype object.

#### 15.10 RegExp (Regular Expression) Objects

A RegExp object contains a regular expression and the associated flags.

The form and functionality of regular expressions is modelled after the regular expression facility in the Perl 5 programming language.

#### 15.10.1 Patterns

The RegExp constructor applies the following grammar to the input pattern string. An error occurs if the grammar cannot interpret the string as an expansion of Pattern.

12 January 2009

# Comment [pL19]: From AWB:

Need to make it clear that the string is derived from this date object's internal date value

NOTE

- 158 -

# Syntax

Pattern :: Disjunction

# Disjunction ::

Alternative Alternative | Disjunction

# Alternative ::

[empty] Alternative Term

# Term ::

Assertion Atom Atom Quantifier

# Assertion ::

^ \$ \b \B

Quantifier :: QuantifierPrefix QuantifierPrefix ?

# QuantifierPrefix :: \* +

?

{ DecimalDigits }

- { DecimalDigits , } { DecimalDigits , DecimalDigits }

### Atom ::

PatternCharacter

\ AtomEscape CharacterClass (Disjunction) (?: Disjunction) (? = Disjunction)(?! Disjunction)

PatternCharacter :: SourceCharacter but not any of: ^\$ \ . \* + ? ( ) [ ] { } |

AtomEscape :: DecimalEscape CharacterEscape CharacterClassEscape

- 159 -

CharacterEscape :: ControlEscape **c** ControlLetter HexEscapeSequence UnicodeEscapeSequence IdentityEscape ControlEscape :: one of fnrtv ControlLetter :: one of f h a b c d i k 1 е g j m n ο p q r s t u У Y z BCDEF G А н Ι J к м s т υ v х z L N 0 F 0 R IdentityEscape :: SourceCharacter but not IdentifierPart DecimalEscape :: DecimalIntegerLiteral [lookahead & DecimalDigit] CharacterClassEscape :: one of d D s S w W CharacterClass :: [ [lookahead  $\notin \{^\}$ ] ClassRanges ] [ ^ ClassRanges ] ClassRanges :: [empty] NonemptyClassRanges NonemptyClassRanges :: ClassAtom ClassAtom NonemptyClassRangesNoDash ClassAtom - ClassAtom ClassRanges NonemptyClassRangesNoDash :: . ClassAtom ClassAtomNoDash NonemptyClassRangesNoDash ClassAtomNoDash - ClassAtom ClassRanges ClassAtom:ClassAtomNoDash ClassAtomNoDash :: SourceCharacter but not one of  $\lambda$  ] -**\** ClassEscape ClassEscape :: DecimalEscape ь

CharacterEscape CharacterClassEscape

15.10.2 Pattern Semantics

A regular expression pattern is converted into an internal <u>procedure</u> using the process described below. An implementation is encouraged to use more efficient algorithms than the ones listed below, as long as

Deleted: function

- 160 -

# the results are the same. The internal procedure is used as the value of a RegExp object's [[Match]] internal property.

### 15.10.2.1 Notation

The descriptions below use the following variables:

- Input is the string being matched by the regular expression pattern. The notation input[n] means the nth character of input, where n can range between 0 (inclusive) and InputLength (exclusive). InputLength is the number of characters in the Input string.
- *NcapturingParens* is the total number of left capturing parentheses (i.e. the total number of times the
- *Atom* :: ( *Disjunction* ) production is expanded) in the pattern. A left capturing parenthesis is any ( pattern character that is matched by the ( terminal of the *Atom* :: ( *Disjunction* ) production.
- IgnoreCase is the setting of the RegExp object's **ignoreCase** property.
- Multiline is the setting of the RegExp object's multiline property.

Furthermore, the descriptions below use the following internal data structures:

- A CharSet is a mathematical set of characters.
- A *State* is an ordered pair (*endIndex*, *captures*) where *endIndex* is an integer and *captures* is an internal array of *NcapturingParens* values. States are used to represent partial match states in the regular expression matching algorithms. The *endIndex* is one plus the index of the last input character matched so far by the pattern, while *captures* holds the results of capturing parentheses. The *n*th element of *captures* is either a string that represents the value obtained by the *n*th set of capturing parentheses or **undefined** if the *n*th set of capturing parentheses hasn't been reached yet. Due to backtracking, many states may be in use at any time during the matching process.
- A MatchResult is either a State or the special token failure that indicates that the match failed
- A *Continuation* procedure is an internal closure (i.e. an internal procedure with some arguments already bound to values) that takes one State argument and returns a MatchResult result. If an internal closure references variables bound in the function that creates the closure, the closure uses the values that these variables had at the time the closure was created. The continuation attempts to match the remaining portion (specified by the closure's already-bound arguments) of the pattern against the input string, starting at the intermediate state given by its State argument. If the match succeeds, the continuation returns the final State that it reached; if the match fails, the continuation returns **failure**.
- A Matcher procedure is an internal closure that takes two arguments -- a State and a Continuation -and returns a MatchResult result. The matcher attempts to match a middle subpattern (specified by the closure's already-bound arguments) of the pattern against the input string, starting at the intermediate state given by its State argument. The Continuation argument should be a closure that matches the rest of the pattern. After matching the subpattern of a pattern to obtain a new State, the matcher then calls Continuation on that state to test if the rest of the pattern can match as well. If it can, the matcher returns the state returned by the continuation; if not, the matcher may try different choices at its choice points, repeatedly calling Continuation until it either succeeds or all possibilities have been exhausted.
- An AssertionTester procedure is an internal closure that takes a State argument and returns a boolean result. The assertion tester tests a specific condition (specified by the closure's already-bound arguments) against the current place in the input string and returns **true** if the condition matched or **false** if not.
- An *EscapeValue* is either a character or an integer. An EscapeValue is used to denote the interpretation of a *DecimalEscape* escape sequence: a character ch means that the escape sequence is interpreted as the character ch, while an integer n means that the escape sequence is interpreted as a backreference to the nth set of capturing parentheses.

### 15.10.2.2 Pattern

I

- The production Pattern :: Disjunction evaluates as follows:
- . Evaluate Disjunction to obtain a Matcher m.
- 2. Return an internal closure that takes two arguments, a string *str* and an integer *index*, and performs the following:

12 January 2009

Deleted: function
Deleted: function

Deleted: function

Deleted: function

1.	Let Input be the given string str. This variable will be used throughout the	<u>algorithms</u> in
	15.10.2.	

- 161 -

- 2. Let InputLength be the length of Input. This variable will be used throughout the algorithms in 15.10.2
- 3. Let c be a Continuation that always returns its State argument as a successful MatchResult. 4. Let cap be an internal array of NcapturingParens undefined values, indexed 1 through
- NcapturingParens. 5
- Let x be the State (index, cap). Call m(x, c) and return its result. 6.

Informative comments: A Pattern evaluates ("compiles") to an internal procedure value. RegExp.prototype.exec can then apply this procedure to a string and an offset within the string to determine whether the pattern would match starting at exactly that offset within the string, and, if it does match, what the values of the capturing parentheses would be. The algorithms in 15.10.2 are designed so that compiling a pattern may throw a SyntaxError exception; on the other hand, once the pattern is successfully compiled, applying its result internal procedure to find a match in a string cannot throw an exception (except for any host-defined exceptions that can occur anywhere such as out-of-memory).

# 15.10.2.3 Disjunction

The production Disjunction :: Alternative evaluates by evaluating Alternative to obtain a Matcher and returning that Matcher.

The production Disjunction :: Alternative | Disjunction evaluates as follows:

- 1. Evaluate Alternative to obtain a Matcher m1.
- 2. Evaluate Disjunction to obtain a Matcher m2.
- 3. Return an internal Matcher closure that takes two arguments, a State x and a Continuation c, and performs the following:
  - Call mI(x, c) and let r be its result. 1.
  - 2. If r isn't failure, return r.
  - Call m2(x, c) and return its result. 3

Informative comments: The | regular expression operator separates two alternatives. The pattern first tries to match the left Alternative (followed by the sequel of the regular expression); if it fails, it tries to match the right Disjunction (followed by the sequel of the regular expression). If the left Alternative, the right Disjunction, and the sequel all have choice points, all choices in the sequel are tried before moving on to the next choice in the left Alternative. If choices in the left Alternative are exhausted, the right Disjunction is tried instead of the left Alternative. Any capturing parentheses inside a portion of the pattern skipped by | produce undefined values instead of strings. Thus, for example,

/a|ab/.exec("abc")

returns the result "a" and not "ab". Moreover,

# /((a)|(ab))((c)|(bc))/.exec("abc")

returns the array

["abc", "a", "a", undefined, "bc", undefined, "bc"]

and not

["abc", "ab", undefined, "ab", "c", "c", undefined]

# 15.10.2.4 Alternative

The production Alternative :: [empty] evaluates by returning a Matcher that takes two arguments, a State x and a Continuation c, and returns the result of calling c(x).

The production *Alternative* :: *Alternative Term* evaluates as follows:

- 1. Evaluate Alternative to obtain a Matcher m1.
- 2. Evaluate Term to obtain a Matcher m2.

12 January 2009

Deleted: functions

Deleted: functions

Deleted: function Deleted: function

Deleted: function

- 162 -
- 3. Return an internal Matcher closure that takes two arguments, a State x and a Continuation c, and performs the following:
  - 1. Create a Continuation d that takes a State argument y and returns the result of calling m2(y, c). 2
  - Call ml(x, d) and return its result.

Informative comments: Consecutive Terms try to simultaneously match consecutive portions of the input string. If the left Alternative, the right Term, and the sequel of the regular expression all have choice points, all choices in the sequel are tried before moving on to the next choice in the right Term, and all choices in the right Term are tried before moving on to the next choice in the left Alternative.

### 15.10.2.5 Term

The production Term :: Assertion evaluates by returning an internal Matcher closure that takes two arguments, a State x and a Continuation c, and performs the following:

- Evaluate Assertion to obtain an AssertionTester t. 1.
- Call t(x) and let r be the resulting boolean value. 2.
- 3. If r is false, return failure.
- 4. Call c(x) and return its result.

The production Term :: Atom evaluates by evaluating Atom to obtain a Matcher and returning that Matcher.

The production Term :: Atom Quantifier evaluates as follows:

- 1. Evaluate Atom to obtain a Matcher m.
- 2. Evaluate Quantifier to obtain the three results: an integer min, an integer (or  $\infty$ ) max, and boolean greedy
- If max is finite and less than min, then throw a SyntaxError exception. 3
- 4. Let parenIndex be the number of left capturing parentheses in the entire regular expression that occur to the left of this production expansion's Term. This is the total number of times the Atom :: (Disjunction) production is expanded prior to this production's Term plus the total number of Atom :: ( Disjunction ) productions enclosing this Term.
- 5. Let parenCount be the number of left capturing parentheses in the expansion of this production's Atom. This is the total number of Atom :: ( Disjunction ) productions enclosed by this production's Atom.
- Return an internal Matcher closure that takes two arguments, a State x and a Continuation c, and performs the following:
  - 1. Call RepeatMatcher(m, min, max, greedy, x, c, parenIndex, parenCount) and return its result.

The abstract operation RepeatMatcher takes eight parameters, a Matcher m, an integer min, an integer (or  $\infty$ ) max, a boolean greedy, a State x, a Continuation c, an integer parenIndex, and an integer parenCount, and performs the following:

- If max is zero, then call c(x) and return its result. 1
- 2. Create an internal Continuation closure d that takes one State argument y and performs the following
  - If min is zero and y's endIndex is equal to x's endIndex, then return failure. If min is zero then let min2 be zero; otherwise let min2 be min-1. If max is  $\infty$ , then let max2 be  $\infty$ ; otherwise let max2 be max-1.

Call RepeatMatcher(m, min2, max2, greedy, y, c, parenIndex, parenCount) and return its result. 3. Let *cap* be a fresh copy of *x*'s *captures* internal array.

- 4. For every integer k that satisfies parenIndex < k and  $k \le parenIndex+parenCount$ , set cap[k] to undefined.
- 5. Let *e* be *x*'s *endIndex*.
- 6. Let xr be the State (e, cap).
- If min is not zero, then call m(xr, d) and return its result.
- 8. If greedy is true, then go to step 12.
- Call c(x) and let z be its result.
- 10. If z is not failure, return z.

12 January 2009

Deleted: internal helper function

11. Call m(xr, d) and return its result.

12. Call m(xr, d) and let z be its result.

13. If z is not **failure**, return z.

14. Call c(x) and return its result.

**Informative comments:** An *Atom* followed by a *Quantifier* is repeated the number of times specified by the *Quantifier*. A quantifier can be non-greedy, in which case the *Atom* pattern is repeated as few times as possible while still matching the sequel, or it can be greedy, in which case the *Atom* pattern is repeated as many times as possible while still matching the sequel. The *Atom* pattern is repeated rather than the input string that it matches, so different repetitions of the Atom can match different input substrings.

If the *Atom* and the sequel of the regular expression all have choice points, the *Atom* is first matched as many (or as few, if non-greedy) times as possible. All choices in the sequel are tried before moving on to the next choice in the last repetition of *Atom*. All choices in the last  $(n^{\text{th}})$  repetition of *Atom* are tried before moving on to the next choice in the  $(n-1)^{\text{st}}$  repetition of *Atom* and so on.

Compare

/a[a-z]{2,4}/.exec("abcdefghi")

which returns "abcde" with

/a[a-z]{2,4}?/.exec("abcdefghi")

which returns "abc".

Consider also

/(aa|aabaac|ba|b|c)\*/.exec("aabaac")

which, by the choice point ordering above, returns the array

["aaba", "ba"]

and not any of:

["aabaac", "aabaac"]

["aabaac", "c"]

The above ordering of choice points can be used to write a regular expression that calculates the greatest common divisor of two numbers (represented in unary notation). The following example calculates the gcd of 10 and 15:

"aaaaaaaaaa, aaaaaaaaaaaaaaaa".replace(/^(a+)\1\*,\1+\$/,"\$1")

which returns the gcd in unary notation "aaaaa".

Step 4 of the *RepeatMatcher* clears *Atom*'s captures each time *Atom* is repeated. We can see its behaviour in the regular expression

/(z)((a+)?(b+)?(c))\*/.exec("zaacbbbcac")

which returns the array

["zaacbbbcac", "z", "ac", "a", undefined, "c"]

and not

["zaacbbbcac", "z", "ac", "a", "bbb", "c"]

because each iteration of the outermost \* clears all captured strings contained in the quantified *Atom*, which in this case includes capture strings numbered 2, 3, and 4.

Step 1 of the *RepeatMatcher*'s closure *d* states that, once the minimum number of repetitions has been satisfied, any more expansions of *Atom* that match the empty string are not considered for further

12 January 2009

- 163 -

- 164 -

repetitions. This prevents the regular expression engine from falling into an infinite loop on patterns such as:

### /(a\*)\*/.exec("b")

or the slightly more complicated:

 $/(a*)b\1+/.exec("baaaac")$ 

#### which returns the array

["b", ""]

# 15.10.2.6 Assertion

1

I

The production Assertion ::  $^{\circ}$  evaluates by returning an internal AssertionTester closure that takes a State argument x and performs the following:

- 1. Let *e* be *x*'s *endIndex*.
- 2. If *e* is zero, return **true**.
- 3. If *Multiline* is **false**, return **false**.
- 4. If the character Input[e-1] is one of LineTerminator, return true.
- 5. Return false.

The production Assertion :: \$ evaluates by returning an internal AssertionTester closure that takes a State argument x and performs the following:

- 1. Let *e* be *x*'s *endIndex*.
- 2. If e is equal to InputLength, return true.
- 3. If *multiline* is **false**, return **false**.
- 4. If the character *Input*[e] is one of *LineTerminator*, return true.
- 5. Return false.

The production Assertion ::  $\backslash$  **b** evaluates by returning an internal AssertionTester closure that takes a State argument x and performs the following:

- 1. Let e be x's endIndex.
- 2. Call IsWordChar(e-1) and let a be the boolean result.
- 3. Call *IsWordChar(e)* and let *b* be the boolean result.
- 4. If *a* is **true** and *b* is **false**, return **true**.
- 5. If a is false and b is true, return true.
- 6. Return false.

The production Assertion ::  $\backslash$  B evaluates by returning an internal AssertionTester closure that takes a State argument x and performs the following:

- 1. Let *e* be *x*'s *endIndex*.
- 2. Call IsWordChar(e-1) and let *a* be the boolean result.
- 3. Call IsWordChar(e) and let b be the boolean result.
- 4. If a is true and b is false, return false.
- 5. If a is false and b is true, return false.
- 6. Return true.

The <u>abstract operation</u> *IsWordChar* takes an integer parameter *e* and performs the following:

- 1. If e == -1 or e == InputLength, return false.
- 2. Let c be the character Input[e].
- 3. If c is one of the sixty-three characters in the table below, return true.

 A b c d e f g h i j k l m n o p q r s t u v w x y z

 A B C D E F G H I J K L M N O P Q R S T U V W X Y Z

0 1 2 3 4 5 6 7 8 9 \_

4. Return false.

12 January 2009

**Deleted:** the line terminator characters <LF>, <CR>, <LS>, or <PS>

**Deleted:** the line terminator characters <LF>, <CR>, <LS>, or <PS>

Deleted: internal helper function

# - 165 -

# 15.10.2.7 Quantifier

The production Quantifier :: QuantifierPrefix evaluates as follows:

- 1. Evaluate *QuantifierPrefix* to obtain the two results: an integer *min* and an integer (or  $\infty$ ) max.
- 2. Return the three results min, max, and true.

The production *Quantifier* :: *QuantifierPrefix* ? evaluates as follows:

- Evaluate QuantifierPrefix to obtain the two results: an integer min and an integer (or  $\infty$ ) max. 1.
- Return the three results min , max, and false. 2

The production *QuantifierPrefix* ::  $\star$  evaluates by returning the two results 0 and  $\infty$ .

The production *QuantifierPrefix* :: + evaluates by returning the two results 1 and  $\infty$ .

The production *QuantifierPrefix* :: ? evaluates by returning the two results 0 and 1.

The production *QuantifierPrefix* :: { *DecimalDigits* } evaluates as follows:

- Let i be the MV of DecimalDigits (see 7.8.3). 1.
- Return the two results i and i. 2

The production *QuantifierPrefix* :: { *DecimalDigits* , } evaluates as follows:

- 1. Let *i* be the MV of *DecimalDigits*.
- 2. Return the two results i and  $\infty$ .

The production QuantifierPrefix :: { DecimalDigits , DecimalDigits } evaluates as follows:

- 1. Let *i* be the MV of the first *DecimalDigits*.
- Let *j* be the MV of the second *DecimalDigits*.
- 3. Return the two results *i* and *j*.

### 15.10.2.8 Atom

The production Atom :: PatternCharacter evaluates as follows:

- 1. Let ch be the character represented by PatternCharacter.
- Let A be a one-element CharSet containing the character ch.
- Call CharacterSetMatcher(A, false) and return its Matcher result. 3.

The production Atom :: . evaluates as follows:

- Let A be the set of all characters except <u>LineTerminator</u>.
   Call CharacterSetMatcher(A, false) and return its Matcher result.

The production Atom :: \ AtomEscape evaluates by evaluating AtomEscape to obtain a Matcher and returning that Matcher.

The production Atom :: CharacterClass evaluates as follows:

- 1. Evaluate CharacterClass to obtain a CharSet A and a boolean invert.
- 2. Call CharacterSetMatcher(A, invert) and return its Matcher result.

The production Atom :: ( Disjunction ) evaluates as follows:

- 1. Evaluate Disjunction to obtain a Matcher m.
- Let *parenIndex* be the number of left capturing parentheses in the entire regular expression that 2 occur to the left of this production expansion's initial left parenthesis. This is the total number of times the Atom :: ( Disjunction ) production is expanded prior to this production's Atom plus the total number of Atom :: ( Disjunction ) productions enclosing this Atom.
- 3. Return an internal Matcher closure that takes two arguments, a State x and a Continuation c, and performs the following:
  - 1 Create an internal Continuation closure d that takes one State argument y and performs the following:

12 January 2009

Deleted: the four line terminator characters <LF>, <CR>, <LS>, or <PS>

- Let *cap* be a fresh copy of *y*'s *captures* internal array. Let xe be x's endIndex. Let ve be v's endIndex. Let s be a fresh string whose characters are the characters of Input at positions xe (inclusive) through ye (exclusive). Set *cap*[*parenIndex*+1] to *s*. Let z be the State (ye, cap). Call c(z) and return its result. 2. Call m(x, d) and return its result. The production Atom :: ( ? : Disjunction ) evaluates by evaluating Disjunction to obtain a Matcher and returning that Matcher. The production Atom :: ( ? = Disjunction ) evaluates as follows: 1. Evaluate Disjunction to obtain a Matcher m. 2. Return an internal Matcher closure that takes two arguments, a State x and a Continuation c, and performs the following: 1. Let d be a Continuation that always returns its State argument as a successful MatchResult. Call m(x, d) and let r be its result. 2. 3. If r is failure, return failure. 4. Let y be r's State. 5. Let cap be y's captures internal array. 6. Let *xe* be *x*'s *endIndex*. Let z be the State (xe, cap). 7. 8. Call c(z) and return its result. The production Atom :: ( ? ! Disjunction ) evaluates as follows: Evaluate Disjunction to obtain a Matcher m. 1 2. Return an internal Matcher closure that takes two arguments, a State x and a Continuation c, and performs the following: 1. Let d be a Continuation that always returns its State argument as a successful MatchResult. Call m(x, d) and let r be its result. 2. 3. If r isn't failure, return failure. Call c(x) and return its result. 4. The abstract operation *CharacterSetMatcher* takes two arguments, a CharSet A and a boolean flag Deleted: internal helper function invert, and performs the following: Return an internal Matcher closure that takes two arguments, a State x and a Continuation c, and 1. performs the following: 1. Let e be x's endIndex. 2. If e == InputLength, return failure. 3. Let c be the character Input[e]. 4. Let cc be the result of Canonicalize(c). 5. If *invert* is true, go to step 8. If there does not exist a member a of set A such that Canonicalize(a) == cc, then return 6. failure. 7 Go to step 9.

I

- 8. If there exists a member a of set A such that Canonicalize(a) = cc, then return failure.
- 9. Let *cap* be *x*'s *captures* internal array.
- 10. Let y be the State (e+1, cap).
- 11. Call c(y) and return its result.

The <u>abstract operation</u> *Canonicalize* takes a character parameter *ch* and performs the following:

Deleted: internal helper function

1. If IgnoreCase is false, return ch.

2. Let *u* be *ch* converted to upper case as if by calling the standard built-in method String.prototype.toUpperCase on the one-character string ch.

- 166 -

- 167 -

3. If *u* does not consist of a single character, return *ch*.

4. Let *cu* be *u*'s character.

5. If *ch*'s <u>code unit</u> value is greater than or equal to decimal 128 and *cu*'s <u>code unit</u> value is less than decimal 128, then return *ch*.

6. Return cu.

**Informative comments:** Parentheses of the form ( *Disjunction* ) serve both to group the components of the *Disjunction* pattern together and to save the result of the match. The result can be used either in a backreference ( $\setminus$  followed by a nonzero decimal number), referenced in a replace string, or returned as part of an array from the regular expression matching <u>internal procedure</u>. To inhibit the capturing behaviour of parentheses, use the form (**?:** *Disjunction*) instead.

The form (?= *Disjunction*) specifies a zero-width positive lookahead. In order for it to succeed, the pattern inside *Disjunction* must match at the current position, but the current position is not advanced before matching the sequel. If *Disjunction* can match at the current position in several ways, only the first one is tried. Unlike other regular expression operators, there is no backtracking into a (?= form (this unusual behaviour is inherited from Perl). This only matters when the *Disjunction* contains capturing parentheses and the sequel of the pattern contains backreferences to those captures.

For example,

/(?=(a+))/.exec("baaabac")

matches the empty string immediately after the first **b** and therefore returns the array:

["", "aaa"]

To illustrate the lack of backtracking into the lookahead, consider:

 $/(?=(a+))a*b\1/.exec("baaabac")$ 

This expression returns

["aba", "a"]

and not:

["aaaba", "a"]

The form (?! Disjunction ) specifies a zero-width negative lookahead. In order for it to succeed, the pattern inside Disjunction must fail to match at the current position. The current position is not advanced before matching the sequel. Disjunction can contain capturing parentheses, but backreferences to them only make sense from within Disjunction itself. Backreferences to these capturing parentheses from elsewhere in the pattern always return **undefined** because the negative lookahead must fail for the pattern to succeed. For example,

/(.\*?)a(?!(a+)b(2c)(2(.\*))/.exec("baaabaac"))

looks for an **a** not immediately followed by some positive number n of **a**'s, **a b**, another n **a**'s (specified by the first  $\backslash 2$ ) and **a c**. The second  $\backslash 2$  is outside the negative lookahead, so it matches against **undefined** and therefore always succeeds. The whole expression returns the array:

["baaabaac", "ba", undefined, "abaac"]

In case-insignificant matches all characters are implicitly converted to upper case immediately before they are compared. However, if converting a character to upper case would expand that character into more than one character (such as converting " $\mathbf{B}$ " (\u0000 L) into " $\mathbf{SS}$ "), then the character is left asis instead. The character is also left as-is if it is not an ASCII character but converting it to upper case would make it into an ASCII character. This prevents Unicode characters such as \u0131 and \u017F from matching regular expressions such as /[ $\mathbf{a-z}$ ]/ $\mathbf{i}$ , which are only intended to match ASCII letters. Furthermore, if these conversions were allowed, then /[ $^{\mathbf{n}}$ ]/ $\mathbf{i}$  would match each of  $\mathbf{a}, \mathbf{b}, ..., \mathbf{h}$ , but not  $\mathbf{i}$  or  $\mathbf{s}$ .

# 15.10.2.9 AtomEscape

The production *AtomEscape* :: *DecimalEscape* evaluates as follows:

1. Evaluate *DecimalEscape* to obtain an EscapeValue *E*.

12 January 2009

Deleted: code point
Deleted: code point

Deleted: function

- 168 -
- 2. If *E* is not a character then go to step 6.
- 3. Let *ch* be *E*'s character.
- 4. Let *A* be a one-element CharSet containing the character *ch*.
- 5. Call *CharacterSetMatcher*(*A*, **false**) and return its Matcher result.
- 6. *E* must be an integer. Let *n* be that integer.
- 7. If *n*=0 or *n*>*NCapturingParens* then throw a **SyntaxError** exception.
- 8. Return an internal Matcher closure that takes two arguments, a State x and a Continuation c, and performs the following:
  - 1. Let *cap* be *x*'s *captures* internal array.
  - 2. Let s be cap[n].
  - 3. If s is **undefined**, then call c(x) and return its result.
  - 4. Let *e* be *x*'s *endIndex*.
  - 5. Let *len* be s's length.
  - 6. Let f be e+len.
  - 7. If *f*>*InputLength*, return **failure**.
  - 8. If there exists an integer *i* between 0 (inclusive) and *len* (exclusive) such that Canonicalize(s[i]) is not the same character as Canonicalize(Input [e+i]), then return failure.
     9. Let y be the State (f, cap).
  - 10. Call c(y) and return its result.

The production *AtomEscape* :: *CharacterEscape* evaluates as follows:

- 1. Evaluate CharacterEscape to obtain a character ch.
- 2. Let A be a one-element CharSet containing the character ch.
- 3. Call CharacterSetMatcher(A, false) and return its Matcher result.
- The production *AtomEscape* :: *CharacterClassEscape* evaluates as follows:
- 1. Evaluate CharacterClassEscape to obtain a CharSet A.
- 2. Call CharacterSetMatcher(A, false) and return its Matcher result.

**Informative comments:** An escape sequence of the form  $\backslash$  followed by a nonzero decimal number *n* matches the result of the *n*th set of capturing parentheses (see 15.10.2.11). It is an error if the regular expression has fewer than *n* capturing parentheses. If the regular expression has *n* or more capturing parentheses but the *n*th one is **undefined** because it hasn't captured anything, then the backreference always succeeds.

#### 15.10.2.10 CharacterEscape

1

The production *CharacterEscape* :: *ControlEscape* evaluates by returning the character according to the table below:

ControlEscape	Unicode Value	Name	Symbol
t	\u0009	horizontal tab	<ht></ht>
n	\u000A	line feed (new line)	<lf></lf>
v	\u000B	vertical tab	<vt></vt>
f	\u000C	form feed	<ff></ff>
r	\u000D	carriage return	<cr></cr>

The production *CharacterEscape* :: c *ControlLetter* evaluates as follows:

- 1. Let *ch* be the character represented by *ControlLetter*.
- 2. Let *i* be *ch*'s <u>code unit</u> value.

3. Let *j* be the remainder of dividing *i* by 32.

4. Return the Unicode character numbered *j*.

The production *CharacterEscape* :: *HexEscapeSequence* evaluates by evaluating the CV of the *HexEscapeSequence* (see 7.8.4) and returning its character result.

12 January 2009

Deleted: code point

The production *CharacterEscape* :: *UnicodeEscapeSequence* evaluates by evaluating the CV of the *UnicodeEscapeSequence* (see 7.8.4) and returning its character result.

The production *CharacterEscape* :: *IdentityEscape* evaluates by returning the character represented by *IdentityEscape*.

#### 15.10.2.11 DecimalEscape

The production *DecimalEscape* :: *DecimalIntegerLiteral* [lookahead ∉ *DecimalDigit*] evaluates as follows.

- 1. Let *i* be the MV of *DecimalIntegerLiteral*.
- 2. If *i* is zero, return the EscapeValue consisting of a <NUL> character (Unicode value 0000).
- 3. Return the EscapeValue consisting of the integer *i*.

The definition of "the MV of *DecimalIntegerLiteral*" is in 7.8.3.

**Informative comments:** If  $\$  is followed by a decimal number *n* whose first digit is not **0**, then the escape sequence is considered to be a backreference. It is an error if *n* is greater than the total number of left capturing parentheses in the entire regular expression.  $\$  represents the NUL character and cannot be followed by a decimal digit.

#### 15.10.2.12 CharacterClassEscape

The production *CharacterClassEscape* :: d evaluates by returning the ten-element set of characters containing the characters 0 through 9 inclusive.

The production *CharacterClassEscape* :: **D** evaluates by returning the set of all characters not included in the set returned by *CharacterClassEscape* :: **d**.

The production *CharacterClassEscape* ::  $\mathbf{s}$  evaluates by returning the set of characters containing the characters that are on the right-hand side of the *WhiteSpace* (7.2) or *LineTerminator* (7.3) productions.

The production *CharacterClassEscape* :: **s** evaluates by returning the set of all characters not included in the set returned by *CharacterClassEscape* :: **s**.

The production *CharacterClassEscape* :: w evaluates by returning the set of characters containing the sixty-three characters:

a b c d e f g h i j k l m n o p g r s t u v w x y z A B C D E F G H I J K L M N O P Q R S T U V W X Y Z 0 1 2 3 4 5 6 7 8 9

The production  $CharacterClassEscape :: \mathbf{w}$  evaluates by returning the set of all characters not included in the set returned by  $CharacterClassEscape :: \mathbf{w}$ .

#### 15.10.2.13 CharacterClass

The production *CharacterClass* :: [ [lookahead  $\notin \{^\}$ ] *ClassRanges* ] evaluates by evaluating *ClassRanges* to obtain a CharSet and returning that CharSet and the boolean **false**.

The production *CharacterClass* :: [ ^ *ClassRanges* ] evaluates by evaluating *ClassRanges* to obtain a CharSet and returning that CharSet and the boolean **true**.

# 15.10.2.14 ClassRanges

The production *ClassRanges* :: [empty] evaluates by returning the empty CharSet.

The production *ClassRanges* :: *NonemptyClassRanges* evaluates by evaluating *NonemptyClassRanges* to obtain a CharSet and returning that CharSet.

# 15.10.2.15 NonemptyClassRanges

The production *NonemptyClassRanges* :: *ClassAtom* evaluates by evaluating *ClassAtom* to obtain a CharSet and returning that CharSet.

The production *NonemptyClassRanges* :: *ClassAtom NonemptyClassRangesNoDash* evaluates as follows:

1. Evaluate ClassAtom to obtain a CharSet A.

12 January 2009

Comment [pL20]: From DEC: This class is pretty close to useless in its current form. We could make it more useful by having it match ECMAScript identifier characters. It could at least them be used to process ECMAScript programs. Deleted: Q

- 169 -

- 170 -
- 2. Evaluate NonemptyClassRangesNoDash to obtain a CharSet B.
- 3. Return the union of CharSets A and B.

#### The production *NonemptyClassRanges* :: *ClassAtom* - *ClassAtom* ClassRanges evaluates as follows:

- 1. Evaluate the first *ClassAtom* to obtain a CharSet *A*.
- 2. Evaluate the second *ClassAtom* to obtain a CharSet *B*.
- 3. Evaluate ClassRanges to obtain a CharSet C.
- 4. Call *CharacterRange*(*A*, *B*) and let *D* be the resulting CharSet.
- 5. Return the union of CharSets D and C.

The <u>abstract operation</u> <u>CharacterRange</u> takes two CharSet parameters A and B and performs the following:

- 1. If A does not contain exactly one character or B does not contain exactly one character then throw a SyntaxError exception.
- 2. Let *a* be the one character in CharSet *A*.
- 3. Let *b* be the one character in CharSet *B*.
- 4. Let *i* be the <u>code unit</u> value of character *a*.
- 5. Let j be the <u>code unit</u> value of character b.
- 6. If I > j then throw a **SyntaxError** exception.
- 7. Return the set containing all characters numbered i through j, inclusive.

#### 15.10.2.16 NonemptyClassRangesNoDash

The production *NonemptyClassRangesNoDash* :: *ClassAtom* evaluates by evaluating *ClassAtom* to obtain a CharSet and returning that CharSet.

The production *NonemptyClassRangesNoDash* :: *ClassAtomNoDash NonemptyClassRangesNoDash* evaluates as follows:

- 1. Evaluate *ClassAtomNoDash* to obtain a CharSet *A*.
- 2. Evaluate NonemptyClassRangesNoDash to obtain a CharSet B.
- 3. Return the union of CharSets A and B.

The production *NonemptyClassRangesNoDash* :: *ClassAtomNoDash* - *ClassAtom ClassRanges* evaluates as follows:

- . Evaluate ClassAtomNoDash to obtain a CharSet A.
- . Evaluate ClassAtom to obtain a CharSet B.
- . Evaluate ClassRanges to obtain a CharSet C.
- 4. Call CharacterRange(A, B) and let D be the resulting CharSet.
- 5. Return the union of CharSets D and C.

**Informative comments:** ClassRanges can expand into single ClassAtoms and/or ranges of two ClassAtoms separated by dashes. In the latter case the ClassRanges includes all characters between the first ClassAtom and the second ClassAtom, inclusive; an error occurs if either ClassAtom does not represent a single character (for example, if one is  $\w$ ) or if the first ClassAtom's <u>code unit</u> value is greater than the second ClassAtom's <u>code unit</u> value.

Even if the pattern ignores case, the case of the two ends of a range is significant in determining which characters belong to the range. Thus, for example, the pattern /[E-F]/i matches only the letters **E**, **F**, **e**, and **f**, while the pattern /[E-f]/i matches all upper and lower-case ASCII letters as well as the symbols [, \, ], ^, \_, and `.

A - character can be treated literally or it can denote a range. It is treated literally if it is the first or last character of *ClassRanges*, the beginning or end limit of a range specification, or immediately follows a range specification.

# 15.10.2.17 ClassAtom

The production ClassAtom :: - evaluates by returning the CharSet containing the one character -.

12 January 2009

Deleted: code point
Deleted: code point

Deleted: internal helper function

Deleted: code point

Deleted: code point

The production *ClassAtom* :: *ClassAtomNoDash* evaluates by evaluating *ClassAtomNoDash* to obtain a CharSet and returning that CharSet.

#### 15.10.2.18 ClassAtomNoDash

The production *ClassAtomNoDash* :: *SourceCharacter* **but not one of** \ ] - evaluates by returning a one-element CharSet containing the character represented by *SourceCharacter*.

The production  $ClassAtomNoDash :: \ ClassEscape$  evaluates by evaluating ClassEscape to obtain a CharSet and returning that CharSet.

# 15.10.2.19 ClassEscape

The production *ClassEscape* :: *DecimalEscape* evaluates as follows:

- 1. Evaluate *DecimalEscape* to obtain an EscapeValue E.
- 2. If E is not a character then throw a SyntaxError exception.
- 3. Let *ch* be *E*'s character.
- 4. Return the one-element CharSet containing the character ch.

The production *ClassEscape* :: **b** evaluates by returning the CharSet containing the one character <BS> (Unicode value 0008).

The production *ClassEscape* :: *CharacterEscape* evaluates by evaluating *CharacterEscape* to obtain a character and returning a one-element CharSet containing that character.

The production *ClassEscape* :: *CharacterClassEscape* evaluates by evaluating *CharacterClassEscape* to obtain a CharSet and returning that CharSet.

**Informative comments:** A *ClassAtom* can use any of the escape sequences that are allowed in the rest of the regular expression except for  $\mathbf{b}$ ,  $\mathbf{B}$ , and backreferences. Inside a *CharacterClass*,  $\mathbf{b}$  means the backspace character, while  $\mathbf{B}$  and backreferences raise errors. Using a backreference inside a ClassAtom causes an error.

# 15.10.3 The RegExp Constructor Called as a Function

## 15.10.3.1 RegExp(pattern, flags)

If *pattern* is an object R whose [[Class]] property is "**RegExp**" and *flags* is **undefined**, then return R unchanged. Otherwise call the <u>standard built-in</u> RegExp constructor (15.10.4.1), passing it the *pattern* and *flags* arguments and return the object constructed by that constructor.

#### 15.10.4 The RegExp Constructor

When **RegExp** is called as part of a **new** expression, it is a constructor: it initialises the newly created object.

# 15.10.4.1 new RegExp(pattern, flags)

If pattern is an object R whose [[Class]] property is "RegExp" and flags is undefined, then let P be the pattern used to construct R and let F be the flags used to construct R. If pattern is an object R whose [[Class]] property is "RegExp" and flags is not undefined, then throw a TypeError exception. Otherwise, let P be the empty string if pattern is undefined and ToString(pattern) otherwise, and let F be the empty string if flags is undefined and ToString(flags) otherwise.

The global property of the newly constructed object is set to a Boolean value that is true if F contains the character "g" and false otherwise.

The **ignoreCase** property of the newly constructed object is set to a Boolean value that is **true** if F contains the character "i" and **false** otherwise.

The **multiline** property of the newly constructed object is set to a Boolean value that is **true** if F contains the character "m" and **false** otherwise.

If F contains any character other than "g'', "i", or "m'', or if it contains the same one more than once, then throw a **SyntaxError** exception.

If *P*'s characters do not have the form *Pattern*, then throw a **SyntaxError** exception. Otherwise let the newly constructed object have a [[Match]] property obtained by evaluating ("compiling") *Pattern*.

Note that evaluating *Pattern* may throw a **SyntaxError** exception. (Note: if *pattern* is a *StringLiteral*, the usual escape sequence substitutions are performed before the string is processed by **RegExp**. If *pattern* must contain an escape sequence to be recognised by **RegExp**, the "\" character must be escaped within the *StringLiteral* to prevent its being removed when the contents of the *StringLiteral* are formed.)

The **source** property of the newly constructed object is set to an implementation-defined string value in the form of a *Pattern* based on *P*.

The lastIndex property of the newly constructed object is set to 0.

The [[Prototype]] property of the newly constructed object is set to the original RegExp prototype object, the one that is the initial value of **RegExp.prototype**.

The [[Class]] property of the newly constructed object is set to "RegExp".

#### 15.10.5 Properties of the RegExp Constructor

The value of the internal [[Prototype]] property of the RegExp constructor is the Function prototype object (15.3.4).

Besides the internal properties and the **length** property (whose value is **2**), the RegExp constructor has the following properties:

## 15.10.5.1 RegExp.prototype

The initial value of **RegExp.prototype** is the RegExp prototype object (15.10.6).

This property shall have the attributes { [[Writable]]: false, [[Enumerable]]: false, [[Configurable]]: false, }.

#### 15.10.6 Properties of the RegExp Prototype Object

The value of the internal [[Prototype]] property of the RegExp prototype object is the Object prototype. The RegExp prototype object is itself a regular expression object; its [[Class]] is "RegExp"...

The RegExp prototype object does not have a **valueOf** property of its own; however, it inherits the **valueOf** property from the Object prototype object.

In the following descriptions of functions that are properties of the RegExp prototype object, the phrase "this RegExp object" refers to the object that is the **this** value for the invocation of the function; a **TypeError** exception is thrown if the **this** value is not an object for which the value of the internal [[Class]] property is "**RegExp**".

#### 15.10.6.1 RegExp.prototype.constructor

The initial value of **RegExp.prototype.constructor** is the built-in **RegExp** constructor.

### 15.10.6.2 RegExp.prototype.exec(string)

Performs a regular expression match of *string* against the regular expression and returns an Array object containing the results of the match, or **null** if the string did not match

The string ToString(*string*) is searched for an occurrence of the regular expression pattern as follows:

- 1. Let *S* be the value of ToString(*string*).
- 2. Let *length* be the length of *S*.
- 3. Let *lastIndex* be the value of the **lastIndex** property.
- 4. Let *i* be the value of ToInteger(*lastIndex*).
- 5. If the global property is false, let i = 0.
- 6. If I < 0 or I > length then set **lastIndex** to 0 and return **null**.
- 7. Call [[Match]], giving it the arguments *S* and *i*. If [[Match]] returned **failure**, go to step 8; otherwise let *r* be its State result and go to step 10.
- 8. Let i = i+1.
- 9. Go to step 6.
- 10. Let e be r's endIndex value.
- 11. If the global property is true, set lastIndex to e.

12 January 2009

Deleted: DontEnum, DontDelete, ReadOnly

Comment [pL21]: From AWB: Do any other properties, eg source, need to be specified? Deleted: The value of the internal [[Class]] property of the RegExp prototype object is "Object"

- 173 -
- 12. Let *n* be the length of *r*'s *captures* array. (This is the same value as 15.10.2.1's *NCapturingParens*.)
- 13. Return a new array with the following properties:
  - The **index** property is set to the position of the matched substring within the complete string S. The **input** property is set to S.
  - The **length** property is set to n + 1.
  - The **0** property is set to the matched substring (i.e. the portion of S between offset i inclusive and offset e exclusive).
  - For each integer *i* such that I > 0 and  $I \le n$ , set the property named ToString(*i*) to the *i*<sup>th</sup> element of *r*'s *captures* array.

# 15.10.6.3 RegExp.prototype.test(string)

# Equivalent to the expression RegExp.prototype.exec(string) != null.

# 15.10.6.4 RegExp.prototype.toString()

Let *src* be a string in the form of a *Pattern* representing the current regular expression. *src* may or may not be identical to the **source** property or to the source code supplied to the RegExp constructor; however, if *src* were supplied to the RegExp constructor along with the current regular expression's flags, the resulting regular expression must behave identically to the current regular expression.

toString returns a string value formed by concatenating the strings "/", *src*, and "/"; plus "g" if the global property is true, "i" if the ignoreCase property is true, and "m" if the multiline property is true.

NOTE

An implementation may choose to take advantage of src being allowed to be different from the source passed to the RegExp constructor to escape special characters in src. For example, in the regular expression obtained from **new RegExp("/")**, src could be, among other possibilities, "/" or "\/". The latter would permit the entire result ("/\//") of the **toString** call to have the form RegularExpressionLiteral.

#### 15.10.7 Properties of RegExp Instances

RegExp instances inherit properties from their [[Prototype]] object as specified above and also have the following properties.

#### 15.10.7.1 source

The value of the **source** property is string in the form of a *Pattern* representing the current regular expression. This property shall have the attributes { [[Writable]]: false, [[Enumerable]]: false, } [[Configurable]]: false, }.

#### 15.10.7.2 global

The value of the **global** property is a Boolean value indicating whether the flags contained the character "g". This property shall have the attributes { [[Writable]]: false, [[Enumerable]]: false, [[Configurable]]: false, }.

#### 15.10.7.3 ignoreCase

The value of the **ignoreCase** property is a Boolean value indicating whether the flags contained the character **``i''**. This property shall have the attributes { [[Writable]]: false, [[Enumerable]]: false, [[Configurable]]: false, }.

# 15.10.7.4 multiline

The value of the **multiline** property is a Boolean value indicating whether the flags contained the character **"m"**. This property shall have the attributes { [[Writable]]: false, [[Enumerable]]: false, }.

#### 15.10.7.5 lastIndex

The value of the **lastIndex** property is an integer that specifies the string position at which to start the next match. This property shall have the attributes { [[Writable]]: true, [[Enumerable]]: false, [[Configurable]]: false }.

12 January 2009

**Deleted:** DontDelete, ReadOnly, DontEnum

Deleted: DontDelete, ReadOnly, DontEnum

Deleted: DontDelete, ReadOnly, DontEnum

**Deleted:** DontDelete, ReadOnly, DontEnum

Deleted: DontDelete, DontEnum

00,000.	
15.11.2.1 new Error (message)	
The [[Prototype]] property of the newly constructed object is set to the original Error prototype object, the one that is the initial value of <b>Error.prototype</b> (15.11.3.1).	
The [[Class]] property of the newly constructed Error object is set to "Error".	
The [[Extensible]] property of the newly constructed object is set to true.	
If the argument <i>message</i> is not <b>undefined</b> , the <b>message</b> property of the newly constructed object is set to ToString( <i>message</i> ).	
15.11.3 Properties of the Error Constructor	
The value of the internal [[Prototype]] property of the Error constructor is the Function prototype object (15.3.4).	
Besides the internal properties and the <b>length</b> property (whose value is 1), the Error constructor has the following property:	
15.11.3.1 Error.prototype	
The initial value of <b>Error</b> . <b>prototype</b> is the Error prototype object (15.11.4).	
The second s	
This property has the attributes { [[Writable]]: false, [[Enumerable]]: false, [[Configurable]]: false, }.	Deleted: DontEnum, DontDelete, ReadOnly
	Comment [pL23]: Herman Venter says these do not
This property has the attributes { [[Writable]]: false, [[Enumerable]]: false, [[Configurable]]: false, }.	
This property has the attributes { [[Writable]]: false, [[Enumerable]]: false, [[Configurable]]: false, }.         15.11.4       Properties of the Error Prototype Object	Comment [pL23]: Herman Venter says these do not
<ul> <li>This property has the attributes { [[Writable]]: false, [[Enumerable]]: false, [[Configurable]]: false, }.</li> <li>15.11.4 Properties of the Error Prototype Object The Error prototype object is itself an Error object (its [[Class]] is "Error"). The value of the internal [[Prototype]] property of the Error prototype object is the Object prototype</li> </ul>	Comment [pL23]: Herman Venter says these do not
<ul> <li>This property has the attributes { [[Writable]]: false, [[Enumerable]]: false, [[Configurable]]: false, ].</li> <li>15.11.4 Properties of the Error Prototype Object The Error prototype object is itself an Error object (its [[Class]] is "Error"). The value of the internal [[Prototype]] property of the Error prototype object is the Object prototype object (15.2.3.1).</li> </ul>	Comment [pL23]: Herman Venter says these do not
<ul> <li>This property has the attributes { [[Writable]]: false, [[Enumerable]]: false, [[Configurable]]: false, }.</li> <li>15.11.4 Properties of the Error Prototype Object The Error prototype object is itself an Error object (its [[Class]] is "Error"). The value of the internal [[Prototype]] property of the Error prototype object is the Object prototype object (15.2.3.1).</li> <li>15.11.4.1 Error.prototype.constructor</li> </ul>	Comment [pL23]: Herman Venter says these do not
<ul> <li>This property has the attributes { [[Writable]]: false, [[Enumerable]]: false, [[Configurable]]: false, }.</li> <li>15.11.4 Properties of the Error Prototype Object</li> <li>The Error prototype object is itself an Error object (its [[Class]] is "Error").</li> <li>The value of the internal [[Prototype]] property of the Error prototype object is the Object prototype object (15.2.3.1).</li> <li>15.11.4.1 Error.prototype.constructor</li> <li>The initial value of Error.prototype.constructor is the built-in Error constructor.</li> </ul>	Comment [pL23]: Herman Venter says these do not
<ul> <li>This property has the attributes { [[Writable]]: false, [[Enumerable]]: false, [[Configurable]]: false, }.</li> <li>15.11.4 Properties of the Error Prototype Object The Error prototype object is itself an Error object (its [[Class]] is "Error"). The value of the internal [[Prototype]] property of the Error prototype object is the Object prototype object (15.2.3.1).</li> <li>15.11.4.1 Error.prototype.constructor The initial value of Error.prototype.constructor is the built-in Error constructor.</li> <li>15.11.4.2 Error.prototype.name</li> </ul>	Comment [pL23]: Herman Venter says these do not
<ul> <li>This property has the attributes { [[Writable]]: false, [[Enumerable]]: false, [[Configurable]]: false, }.</li> <li>15.11.4 Properties of the Error Prototype Object The Error prototype object is itself an Error object (its [[Class]] is "Error"). The value of the internal [[Prototype]] property of the Error prototype object is the Object prototype object (15.2.3.1).</li> <li>15.11.4.1 Error.prototype.constructor The initial value of Error.prototype.constructor is the built-in Error constructor.</li> <li>15.11.4.2 Error.prototype.name The initial value of Error.prototype.name is "Error".</li> </ul>	Comment [pL23]: Herman Venter says these do not
<ul> <li>This property has the attributes { [[Writable]]: false, [[Enumerable]]: false, [[Configurable]]: false, }.</li> <li>15.11.4 Properties of the Error Prototype Object The Error prototype object is itself an Error object (its [[Class]] is "Error"). The value of the internal [[Prototype]] property of the Error prototype object is the Object prototype object (15.2.3.1).</li> <li>15.11.4.1 Error.prototype.constructor The initial value of Error.prototype.constructor is the built-in Error constructor.</li> <li>15.11.4.2 Error.prototype.name The initial value of Error.prototype.name is "Error".</li> <li>15.11.4.3 Error.prototype.message</li> </ul>	Comment [pl.23]: Herman Venter says these do not have specified attributes.
<ul> <li>This property has the attributes { [[Writable]]: false, [[Enumerable]]: false, [[Configurable]]: false, }.</li> <li>15.11.4 Properties of the Error Prototype Object The Error prototype object is itself an Error object (its [[Class]] is "Error"). The value of the internal [[Prototype]] property of the Error prototype object is the Object prototype object (15.2.3.1).</li> <li>15.11.4.1 Error.prototype.constructor The initial value of Error.prototype.constructor is the built-in Error constructor.</li> <li>15.11.4.2 Error.prototype.name The initial value of Error.prototype.name is "Error".</li> <li>15.11.4.3 Error.prototype.message The initial value of Error.prototype.message is an implementation-defined string.</li> </ul>	Comment [pL23]: Herman Venter says these do not

- 174 -

# 15.11 Error Objects

Instances of Error objects are thrown as exceptions when runtime errors occur. The Error objects may also serve as base objects for user-defined exception classes.

### 15.11.1 The Error Constructor Called as a Function

When **Error** is called as a function rather than as a constructor, it creates and initialises a new Error object. Thus the function call **Error** (...) is equivalent to the object creation expression **new Error** (...) with the same arguments.

#### 15.11.1.1 Error (message)

The [[Prototype]] property of the newly constructed object is set to the original Error prototype object, the one that is the initial value of **Error.prototype** (15.11.3.1).

The [[Class]] property of the newly constructed object is set to "Error".

The [[Extensible]] property of the newly constructed object is set to true.

If the argument *message* is not **undefined**, the **message** property of the newly constructed object is set to ToString(*message*). <u>Otherwise, the message property is set to the empty string</u>.

#### 15.11.2 The Error Constructor

When **Error** is called as part of a **new** expression, it is a constructor: it initialises the newly created object.

**Comment [pL22]:** ALP: Should this just defer to 15.11.2.1?

# 15.11.5 Properties of Error Instances

Error instances have no special properties beyond those inherited from the Error prototype object.

# 15.11.6 Native Error Types Used in This Standard

One of the *NativeError* objects below is thrown when a runtime error is detected. All of these objects share the same structure, as described in 15.11.7.

# 15.11.6.1 EvalError

Indicates that the global function **eval** was used in a way that is incompatible with its definition. See 15.1.2.1.

# 15.11.6.2 RangeError

Indicates a numeric value has exceeded the allowable range. See 15.4.2.2, 15.4.5.1, 15.7.4.5, 15.7.4.6, and 15.7.4.7.

# 15.11.6.3 ReferenceError

Indicate that an invalid reference value has been detected. See 8.7.1, and 8.7.2.

#### 15.11.6.4 SyntaxError

Indicates that a parsing error has occurred. See 15.1.2.1, 15.3.2.1, 15.10.2.5, 15.10.2.9, 15.10.2.15, 15.10.2.19, and 15.10.4.1.

# 15.11.6.5 TypeError

Indicates the actual type of an operand is different than the expected type. See 8.6.2, 8.6.2.6, 9.9, 11.2.2, 11.2.3, 11.8.6, 11.8.7, 15.3.4.2, 15.3.4.3, 15.3.4.4, 15.3.5.3, 15.4.4.2, 15.4.4.3, 15.5.4.2, 15.5.4.3, 15.6.4, 15.6.4.2, 15.6.4.3, 15.7.4, 15.7.4.2, 15.7.4.4, 15.9.5, 15.9.5.9, 15.9.5.27, 15.10.4.1, and 15.10.6.

# 15.1<u>1</u>.6.6 URIError

Indicates that one of the global URI handling functions was used in a way that is incompatible with its definition. See 15.1.3.

# 15.11.7 NativeError Object Structure

When an ECMAScript implementation detects a runtime error, it throws an instance of one of the *NativeError* objects defined in 15.11.6. Each of these objects has the structure described below, differing only in the name used as the constructor name instead of *NativeError*, in the **name** property of the prototype object, and in the implementation-defined **message** property of the prototype object.

For each error object, references to *NativeError* in the definition should be replaced with the appropriate error object name from 15.11.6.

# 15.11.7.1 NativeError Constructors Called as Functions

When a *NativeError* constructor is called as a function rather than as a constructor, it creates and initialises a new object. A call of the object as a function is equivalent to calling it as a constructor with the same arguments.

# 15.11.7.2 NativeError (message)

The [[Prototype]] property of the newly constructed object is set to the prototype object for this error constructor. The [[Class]] property of the newly constructed object is set to "Error". <u>The</u> [[Extensible]] property of the newly constructed object is set to true.

If the argument *message* is not **undefined**, the **message** property of the newly constructed object is set to ToString(*message*).

#### 15.11.7.3 The NativeError Constructors

When a *NativeError* constructor is called as part of a **new** expression, it is a constructor: it initialises the newly created object.

### 15.11.7.4 New NativeError (message)

The [[Prototype]] property of the newly constructed object is set to the prototype object for this *NativeError* constructor. The [[Class]] property of the newly constructed object is set to "**Error**". The [[Extensible]] property of the newly constructed object is set to **true**.

12 January 2009

#### - 175 -

- 176 -

If the argument *message* is not **undefined**, the **message** property of the newly constructed object is set to ToString(*message*).

#### 15.11.7.5 Properties of the NativeError Constructors

The value of the internal [[Prototype]] property of a *NativeError* constructor is the Function prototype object (15.3.4).

Besides the internal properties and the **length** property (whose value is 1), each *NativeError* constructor has the following property:

## 15.11.7.6 NativeError.prototype

The initial value of *NativeError*.prototype is a *NativeError* prototype object (15.11.7.7). Each *NativeError* constructor has a separate prototype object.

This property has the attributes { [[Writable]]: false, [[Enumerable]]: false, [[Configurable]]: false, }.

# 15.11.7.7 Properties of the NativeError Prototype Objects

Each NativeError prototype object is an Error object (its [[Class]] is "Error").

The value of the internal [[Prototype]] property of each *NativeError* prototype object is the Error prototype object (15.11.4).

# 15.11.7.8 NativeError.prototype.constructor

The initial value of the **constructor** property of the prototype for a given *NativeError* constructor is the *NativeError* constructor function itself (15.11.7).

# 15.11.7.9 NativeError.prototype.name

The initial value of the **name** property of the prototype for a given *NativeError* constructor is the name of the constructor (the name used instead of *NativeError*).

# 15.11.7.10 NativeError.prototype.message

The initial value of the **message** property of the prototype for a given *NativeError* constructor is an implementation-defined string.

NOTE

The prototypes for the NativeError constructors do not themselves provide a **toString** function, but instances of errors will inherit it from the Error prototype object.

# 15.11.7.11 Properties of NativeError Instances

*NativeError* instances have no special properties beyond those inherited from the Error prototype object.

# 15.12 The JSON Object

The JSON object is a single object that contains two functions, **parse** and **stringify**, that are used to parse and construct JSON texts. The JSON Data Interchange Format is described in RFC 4627 <a href="http://www.ietf.org/rfc/rfc4627.txt?number=4627">http://www.ietf.org/rfc/rfc4627.txt?number=4627</a>.

The value of the internal [[Prototype]] property of the JSON object is the Object prototype object (15.2.3.1). The value of the internal [[Class]] property of the JSON object is "**JSON**". The value of the [[Extensible]] property of the JSON object is set to **true**.

The JSON object does not have a [[Construct]] property; it is not possible to use the JSON object as a constructor with the **new** operator.

The JSON object does not have a [[Call]] property; it is not possible to invoke the JSON object as a function.

JSON.stringify produces a string that conforms to the following grammar. JSON.parse accepts a string that conform to the following grammar. JSON recognizes <SP>, <TAB>, <CR>, and <LF> as white space. Only those characters are recognized as white space.

12 January 2009

Deleted: DontEnum, DontDelete, ReadOnly

**Comment [pL25]:** From DEC: Using Math as the model for the JSON object. I am not aware that [[Class]] is seen anywhere except in the useles: text returned by object.toString. I see no harm in JSON being mutable. Caja can lock it down if it wants to. - 177 -

# **NullLiteral** <u>BooleanLiteral</u> JSONObject JSONArray JSONString JSONNumber JSONObject : Ω {JSONMemberList} JSONMember : JSONString : JSONValue JSONMemberList: JSONMember JSONMemberList , JSONMember JSONArray : [] [JSONElementList] JSONElementList : JSONValue JSONElementList , JSONValue JSONString :: "JSONCharacters<sub>opt</sub> " JSONCharacters :: JSONCharacter JSONCharactersopt JSONCharacter :: Any Unicode character except U+0000 thru U+001F or double-quote " or backslash \ \ JSONEscapeSequence JSONEscapeSequence :: JSONEscapeCharacter u HexDigit HexDigit HexDigit JSONEscapeCharacter :: one of <u>"/\bfnrt</u> JSONNumber :: -<sub>opt</sub>\_JSONInteger JSONFraction<sub>of</sub> JSONExponent, JSONInteger :: **DecimalDigit** JSONDigit DecimalDigits JSONDigit :: one of <u>123456789</u> JSONFraction :: . DecimalDigits JSONExponent :: ExponentIndicator SignedInteger 15.12.1 parse ( text [ , reviver ] ) The parse function parses a JSON text (a JSON formatted string) and produces a ECMAScript value. The JSON format is a restricted form of ECMAScript literal. JSON objects are realized as ECMAScript

JSONValue :

realized as ECMAScript strings, numbers, booleans, and null. JSON uses a more limited set of white

objects. JSON Arrays are realized as ECMAScript arrays. JSON strings, numbers, booleans, and null are

space characters than WhiteSpace. The process of parsing is similar to 11.1.4 and 11.1.5 as constrained by the JSON grammar.

The optional reviver parameter is a function that takes two parameters, (key, value). It can filter and transform the results. It is called with each of the key/value pairs produced by the parse, and its return value is used instead of the orginal value. If it returns what it received, the structure is not modified. If it returns **undefined** then the member is deleted from the result.

#### ToString of text.

Parse Result(1) as a JSON value. Throw a SyntaxError exception if the text did not conform to the JSON grammar for JSON values. JSON objects will produce objects as if made by the original Object constructor. JSON arrays will produce arrays as if made by the original Array constructor. JSON numbers will produce number values. JSON strings will produce string values. JSON true, false, and null will produce the true, false, and null values. No other values are possible.

### If IsCallable(reviver) is true

- a. Produce a new object as if by the original Object constructor.
- Call the [[Put]] method of Result(3.a) with an empty string and Result(2).
- Call the abstract operation walk, passing Result(3.b) and the empty string. The abstract С. operation Walk is described below.
- Return Result(3.c).

#### Else 4.

Return Result(2).

The abstract operation Walk is a recursive abstract operation that takes two parameters: a holder object and the name of a property in that object.

## Call the [[Get]] method of the holder with name.

- If Result(1) is an object, and IsCallable(Result(1)) is false, then
  - a. If the [[Class]] property of Result(1) is "Array"
    - <u>i. Set I to 0.</u>
    - While *I* is less than then **length** of Result(1) ii
      - - Call the internal *walk* function, passing Result(1) and *I*. Call the [[Put]] method of Result(1) with Result(2.a.ii.1).
      - Add 1 to I.

b. Else

i. Produce an array using the original Object.keys method with Result(1).

For each element in Result(2.b.i) ii.

- Call the internal walk function, passing Result(1) and Result(2.b.ii).
- If Result(2.b.ii.1) is undefined
- Call the [[Delete]] method of Result(1) with Result(2.b.ii). <u>a.</u>

Else

Call the [[Put]] method of Result(1) with Result(2.b.ii.1). <u>a</u>.

Call reviver as a method of holder with name and Result(1).

# 4. Return Result(3).

NOTE

In the case where there are duplicate name strings within an object, lexically preceeding values for the same key shall be overwritten.

# 15.12.2 stringify ( value [ , replacer [ , space ] ] )

The stringify function produces a JSON formatted string that captures information from a JavaScript value. It can take three parameters. The first parameter is required. The value parameter is a JavaScript value is usually an object or array, although it can also be a string, boolean, number or null. The optional replacer parameter is either a function that alters the way objects and arrays are stringified, or an array of strings that acts as a whitelist for selecting the keys that will be stringified. The optional space parameter is a string or number that allows the result to have white space injected into it to improve human readability.

JSON structures are allowed to be nested to any depth, but they must be acyclic. If the value is a cyclic structure, then the stringify function must throw an Error. This is an example of a value that cannot be stringified:

12 January 2009

- 178 -

a = []; a[0] = a; my text = JSON.stringify(a); // This must throw an Error.

The null value is rendered in JSON text as the string null. The true value is rendered in JSON text as the string true. The false value is rendered in JSON text as the string false.

String values are wrapped in double quotes. The characters " and \ are escaped with \ prefixes. Control characters are replaced with escape sequences  $\uHHHH$ , or with the shorter forms, \b (backspace), \f (formfeed), \n (newline), \r (carriage return), \t (tab).

Finite numbers are stringifyed by String(number). NaN and Infinity regardless of sign are represented as the string null.

Values that do not have a JSON representation (such as **undefined** and functions) do not produce a string. Instead they produce the undefined value. In arrays these values are represented as the string null. In objects an unrepresentable value causes the property to be excluded from stringification.

An object is rendered as an opening left brace followed by zero or more properties, separated with commas, closed with a right brace. A property is a quoted string representing the key or property name, a colon, and then the stringified property value. An array is rendered as an opening left bracket followed by zero or more values, separated with commas, closed with a right bracket.


These are the steps in stringifying an object:

Create a new array by the original Array method. Let *stack* be Result(1). Let indent be the empty string. 3 4. If space is a number a. Set gap to a string containing space space characters. This will be the empty string if space is less than 1 Else if space is a string a. Set gap to space. Else 6. a. Set gap to the empty string. Create a new Object by the original Object method. Call the [[Put]] method of Result(7) with the empty string and value. Call the abstract operation Str with the empty string and Result(7). 10. Return Result(9). The internal abstract operation *Str(key, holder)* has access to the *replacer* from the invocation of the stringify method. Its algorithm is as follows: Call the [[Get]] method of holder with key. Let value be Result(1). If value is an object 3. Call the [[Get]] method on value with "toJSON". If IsCallable(Result(3.a)) is true i. Call Result(3.a) as a method of value with key. ii. Let value be Result(3.b.i). 4. If IsCallable(replacer) is true a. Call replacer as a method of holder with key and value. b. Let *value* be Result(4.a). If *value* is **null** then return "null". If value is true then return "true" 6 If value is false then return "false". 7 If value is a string, then return the result of calling the abstract operation Quote with value. If value is a number a. If value is finite then return value. b. Return "null". 10. If value is an object, and IsCallable(value) is false a. If the [[Class]] property of value is "Array" then 12 January 2009

- 179 -

```
- 180 -
```

i. Call the abstract operation JA with value. ii. Return Result(10.a.1). Call the abstract operation JO with value. b. c. Return Result(10.b). Return undefined. 11 The abstract operation Quote(value) wraps a string value in double quotes and escapes characters within it. Let *product* be the double quote character. For each character in value a. If Result(2) is the double quote character or backslash character i. Let product be the concatenation of product and the backslash character. ii. Let product be the concatenation of product and Result(2). b. Else If Result(2) is backspace, formfeed, newline, carriage return, or tab i. Let product be the concatenation of product and the backslash character. Let *product* be the concatenation of *product* and the lowercase letter b, f, n, r, or t. ii. Else If Result(2) is a control character having a value less than the space character
 i. Let *product* be the concatenation of *product* and the backslash character.
 ii. Let *product* be the concatenation of *product* and the backslash character.
 iii. Convert the numeric value of Result(2) to a string of 4 base 16 digits.
 iv. Let product be the concatenation of product and Berel(2, 2, 3) iv. Let product be the concatenation of product and Result(2.c.3). Else d. Let product be the concatenation of product and Result(2). Let *product* be the concatenation of *product* and the double quote character. Return product. The abstract operation JO(value) serializes an object. It has access to the stack, indent, gap, replacer, and space of the invocation of the stringify method. Call the original *indexOf* method on *stack* with *value*. If Result(1) is not -1 then throw an Error because the structure is cyclical. Push value onto stack Let stepback be indent. Let *indent* be the concatenation of *indent* and *gap*. If the [[Class]] property of *replacer* is "Array" a. Let K be the replacer parameter. 6 Else a. Call the original Object.keys method with value. b. Let K be Result(6.a). Create a new array by the original Array method. Let partial be Result(8). 10. For each element of K. a. Call the str function with Result(10) and value. If Result(10.a) is not undefined b. i. Call Quote with Result(10). ii. Let member be Result(10.b.i). iii. Let member be the concatenation of member and the colon character. iv. If gap is not empty string 1. Let *member* be the concatenation of *member* and the *space* character. Else Let *member* be the concatenation of *member* and the Result(10.a). vi. Push Result(10.b.v) onto partial. 11. If Length(partial) is 0 then a. Let final be "{}". 12. Else a. If gap is the empty string i. Call the original join method of partial with the comma character. Concatenate "{" and Result(12.a.i) and "}". ii. iii. Set final to Result(12.a.ii). b. Else



- 181 -

#### 16 Errors

An implementation should report runtime errors at the time the relevant language construct is evaluated. An implementation may report syntax errors in the program at the time the program is read in, or it may, at its option, defer reporting syntax errors until the relevant statement is reached. An implementation may report syntax errors in **eval** code at the time **eval** is called, or it may, at its option, defer reporting syntax errors until the relevant statement is reached.

An implementation must treat any instance of the following kinds of runtime errors as a syntax error and therefore report it early:

Attempts to define an *ObjectLiteral* that has multiple **get** property assignments with the same name or multiple **set** property assignments with the same name.

Attempts to define an *ObjectLiteral* that has both an accessor property assignment and a get or set property assignment with the same name.

Errors in regular expression literals.

Violation of strict mode restriction whose detection does not require program execution.

An implementation may treat any instance of the following kinds of runtime errors as a syntax error and therefore report it early:

Improper uses of return, break, and continue.

Using the **eval** property other than via a direct call.


Errors in regular expression literals.

Attempts to call PutValue on a value that is not a reference (for example, executing the assignment statement 3=4).

An implementation shall not report other kinds of runtime errors early even if the compiler can prove that a construct cannot execute without error under any circumstances. An implementation may issue an early warning in such a case, but it should not report the error until the relevant construct is actually executed.

An implementation shall report all errors as specified, except for the following:

- An implementation may extend program and regular expression syntax. To permit this, all operations (such as calling eval, using a regular expression literal, or using the Function or RegExp constructor) that are allowed to throw SyntaxError are permitted to exhibit implementation-defined behaviour instead of throwing SyntaxError when they encounter an implementation-defined extension to the program or regular expression syntax.
- An implementation may provide additional types, values, objects, properties, and functions beyond those described in this specification. This may cause constructs (such as looking up a variable in the global scope) to have implementation-defined behaviour instead of throwing an error (such as **ReferenceError**).
- An implementation is not required to detect **EvalError**. If it chooses not to detect **EvalError**, the implementation must allow **eval** to be used indirectly and/or allow assignments to **eval**.
- An implementation may define behaviour other than throwing **RangeError** for **toFixed**, **toExponential**, and **toPrecision** when the *fractionDigits* or *precision* argument is outside the specified range.



	-	184 -				
MultiLineComment :: /* MultiLineCommentChars	5 <sub>opt</sub> */			See 7.4		
MultiLineCommentChars :: MultiLineNotAsteriskChar M * PostAsteriskCommentChar		opt		See 7.4		
PostAsteriskCommentChars :: MultiLineNotForwardSlashC * PostAsteriskCommentChar		eCommentChars <sub>opt</sub>		See 7.4		
MultiLineNotAsteriskChar <b>::</b> SourceCharacter <b>but not</b> ast	terisk *			See 7.4		
MultiLineNotForwardSlashOrAstern SourceCharacter <b>but not</b> for		t <b>*</b>		See 7.4		
SingleLineComment :: // SingleLineCommentChar	Sopt			See 7.4		
SingleLineCommentChars :: SingleLineCommentChar Sin	ngleLineCommentChars <sub>ol</sub>	pr		See 7.4		
SingleLineCommentChar :: SourceCharacter but not Lin	neTerminator			See 7.4		
Token :: <u>IdentifierName</u> Punctuator				See 7.5	 Deleted: ReservedWord Identifier	
NumericLiteral StringLiteral						
ReservedWord :: Keyword FutureReservedWord NullLiteral BooleanLiteral				See 7.5.1		
Keyword :: one of break case catch continue default delete do	else finally for function if in instanceof	new return switch this throw try typeof	var void while with <u>debugger</u>	See 7.5.2		
FutureReservedWord :: one of abstract	enum	int	short	See 7.5.3		
	12 Ja	anuary 2009				

- 185 -

	boolean byte char class const double	export extends final float goto implemen import	nts	interface long native package private protected public	static super synchros throws transies volatile	nt		Deleted: a	ebugger	
Identifier <b>::</b> Iden	s htifierName <b>but not</b>	ReservedWord				See 7.6				
	ame <b>::</b> tifierStart tifierName Identifie	rPart				See 7.6				
IdentifierSta Unic \$	art <b>::</b> codeLetter					See 7.6				
$\underline{\ }$ Ui	nicodeEscapeSeque	nce								
IdentifierPa						See 7.6				
Iden Unic Unic Unic	art :: ttifierStart codeCombiningMar codeDigit codeConnectorPunc codeEscapeSequenc	tuation	7							
Iden Unia Unia Unia UnicodeLet any	ttifierStart codeCombiningMar codeDigit codeConnectorPunc codeEscapeSequenc tter	tuation e Inicode categorie	s "Uppercas ", or "Letter	e letter (Lu)", "L number (Nl)".	owercase letter	See 7.6 (Ll)", "Titlecase let	ter (Lt)",			
Iden Unic Unic UnicodeLet any "Mc UnicodeCo	ntifierStart codeCombiningMar codeDigit codeConnectorPunc codeEscapeSequenc tter character in the U	tuation e Inicode categorie "Other letter (Lo)	", or "Letter	number (Nl)".		See 7.6 (Ll)", "Titlecase let See 7.6	ter (Lt)",			
Iden Unic Unic UnicodeLet any "Mc UnicodeCo any UnicodeDig	ntifierStart codeCombiningMar codeDigit codeConnectorPunc codeEscapeSequenc tter character in the Uni difier letter (Lm) <sup>*</sup> , mbiningMark character in the Uni	tuation e inicode categorie "Other letter (Lo) code categories "]	", or "Letter Non-spacing	number (NI)". mark (Mn)" or "C		See 7.6 (Ll)", "Titlecase let See 7.6	ter (Lt)",			
Idem Unic Unic UnicodeLet any "Mc UnicodeCo any UnicodeDig any UnicodeCo	tifierStart codeCombiningMar codeDigit codeConnectorPunc codeEscapeSequenc tter character in the U odifier letter (Lm)", mbiningMark character in the Uni git	tuation e 'Inicode categorie 'Other letter (Lo) code categories ''I code category ''D	", or "Letter Non-spacing ecimal numb	number (NI)". mark (Mn)" or "C per (Nd)"		See 7.6 (Ll)", "Titlecase let See 7.6 ng mark (Mc)"	ter (Lt)",			
Idem Unic Unic UnicodeLet any "Mc UnicodeCo any UnicodeDig any UnicodeCo any	ntifierStart codeCombiningMar codeDigit codeConnectorPunc codeEscapeSequenc tter character in the U odifier letter (Lm)", mbiningMark character in the Uni git character in the Uni nnectorPunctuation	tuation e Inicode categorie "Other letter (Lo) code categories "I code category "D code category "Co	", or "Letter Non-spacing ecimal numb	number (NI)". mark (Mn)" or "C per (Nd)"		See 7.6 (Ll)", "Titlecase let See 7.6 ng mark (Mc)" See 7.6	ter (Lt)",			
Iden Unic UnicodeLet any "Mc UnicodeCo any UnicodeDig any UnicodeCo any UnicodeCo	ntifierStart codeCombiningMar codeConnectorPunc codeEscapeSequenc tter character in the U difier letter (Lm)", mbiningMark character in the Uni git character in the Uni nnectorPunctuation character in the Uni	tuation e "Other letter (Lo) code categories "I code category "D code category "Co e :: See 7.6	", or "Letter Non-spacing ecimal numb	number (NI)". mark (Mn)" or "C per (Nd)"		See 7.6 (Ll)", "Titlecase let See 7.6 ng mark (Mc)" See 7.6	ter (Lt)",			
Idem Unic Unic UnicodeLet any "Mc UnicodeCo any UnicodeCo any UnicodeCo any UnicodeCo unicodeCo any UnicodeCo	ntifierStart codeCombiningMar codeDigit codeConnectorPunc codeEscapeSequenc tter character in the Uni difier letter (Lm)", mbiningMark character in the Uni git character in the Uni nnectorPunctuation character in the Uni codeEscapeSequenc texDigit HexDigit H	tuation e Inicode categorie "Other letter (Lo) code categories "I code category "D code category "Co e :: See 7.6 exDigit HexDigit	", or "Letter Non-spacing ecimal numb	number (NI)". mark (Mn)" or "C per (Nd)" netuation (Pc)"		See 7.6 (Ll)", "Titlecase let See 7.6 ng mark (Mc)" See 7.6	ter (Lt)",			
Idem Unic Unic UnicodeLet any "Mc UnicodeCo any UnicodeCo any UnicodeCo any UnicodeCo unicodeCo any UnicodeCo	tifierStart codeCombiningMar codeConnectorPunc codeEscapeSequenc tter character in the Uni difier letter (Lm)", <i>mbiningMark</i> character in the Uni git character in the Uni nnectorPunctuation character in the Uni codeEscapeSequenc texDigit HexDigit H one of 2 3 4 5 6 7 8 9	tuation e Inicode categorie "Other letter (Lo) code categories "I code category "D code category "Co e :: See 7.6 exDigit HexDigit	", or "Letter Non-spacing ecimal numb	number (NI)". mark (Mn)" or "C per (Nd)" netuation (Pc)"		See 7.6 (Ll)", "Titlecase let See 7.6 ng mark (Mc)" See 7.6 See 7.6	ter (Lt)",			
Iden Unic UnicodeLet any "Mc UnicodeCo any UnicodeCo Any UnicodeCo Any UnicodeCo Any Unico UnicodeCo Any Unico UNICO UNICO UNICO UNICO UNICO UNICO UNICO UNICO	tifierStart codeCombiningMar codeDigit codeConnectorPunc codeEscapeSequenc tter character in the Uni difier letter (Lm)", mbiningMark character in the Uni git character in the Uni codeEscapeSequenc lexDigit HexDigit H one of 2 3 4 5 6 7 8 9 :: one of	tuation e finicode categorie "Other letter (Lo) code categories "I code category "D code category "Co e :: See 7.6 exDigit HexDigit a b c d e f A	", or "Letter Non-spacing ecimal numb onnector pun <i>B C D E I</i>	number (NI)". mark (Mn)" or "C per (Nd)" netuation (Pc)"	ombining spacin	See 7.6 (Ll)", "Titlecase let See 7.6 Ig mark (Mc)" See 7.6 See 7.6 See 7.6	ter (Lt)",			
Idem Unic Unic UnicodeLet any "Mc UnicodeCo any UnicodeCo	tifierStart codeCombiningMar codeConnectorPunc codeEscapeSequenc tter character in the U difier letter (Lm)", mbiningMark character in the Uni git character in the Uni nnectorPunctuation character in the Uni codeEscapeSequence texDigit HexDigit H one of 2 3 4 5 6 7 8 9 :: one of }	tuation e inicode categories "Other letter (Lo) code categories "D code category "D code category "Co e .: See 7.6 exDigit HexDigit a b c d e f A (	", or "Letter Non-spacing ecimal numb onnector pun <i>B C D E H</i>	number (NI)". mark (Mn)" or "C per (Nd)" netuation (Pc)"	ombining spacin	See 7.6 (Ll)", "Titlecase let See 7.6 Ig mark (Mc)" See 7.6 See 7.6 See 7.6	ter (Lt)",			

				- 186 -			
~~	>>		>>>	٤	I	^	
!	~		£ &	11	?	:	
=	+=	:	-=	*=	%=	<<=	
>>=	- >>	->=	&=	=	^=		
ł	}		(	)	[	]	
DivPunctu	ator :: one of						See 7.7
/	/=	:					
Literal ::							See 7.8
	lLiteral bleanLiteral						
	nericLiteral						
Siri	ngLiteral						
NullLitera	1 ::						See 7.8.1
nu	11						
BooleanLi	taral ··						See 7.8.2
tr	le						5007.0.2
fa	lse						
NumericLi	teral ::						See 7.8.3
	cimalLiteral IntegerLiteral						
TTEX	IntegerLiterui						
DecimalLi							See 7.8.3
	cimalIntegerLit DecimalDigits E		alDigits <sub>opt</sub> Expo	onentPart <sub>opt</sub>			
	cimalIntegerLit						
DecimalIn 0	tegerLiteral ::						See 7.8.3
	nZeroDigit Dec	cimalDigits <sub>opt</sub>					
DecimalDi Dec	gits :: cimalDigit						See 7.8.3
	cimalDigits Dec	cimalDigit					
DecimalD	git :: one of						See 7.8.3
DecimalDi 0	21 2 3	456	789				500 1.0.5
Exponentli e	ndicator :: one E	of					See 7.8.3
-							

SignedInteger :: DecimalDigits + DecimalDigits - DecimalDigits	See 7.8.3
HexIntegerLiteral :: 0x HexDigit 0X HexDigit HexIntegerLiteral HexDigit	See 7.8.3
StringLiteral :: " DoubleStringCharacters <sub>opt</sub> " ' SingleStringCharacters <sub>opt</sub> '	See 7.8.4
DoubleStringCharacters :: DoubleStringCharacter DoubleStringCharacters <sub>opt</sub>	See 7.8.4
SingleStringCharacters :: SingleStringCharacter SingleStringCharacters <sub>opt</sub>	See 7.8.4
DoubleStringCharacter :: SourceCharacter <b>but not</b> double-quote " <b>or</b> backslash \ <b>or</b> LineTerminator \ EscapeSequence <u>LineContinuation</u>	See 7.8.4
SingleStringCharacter :: SourceCharacter <b>but not</b> single-quote ' <b>or</b> backslash \ <b>or</b> LineTerminator \ EscapeSequence <u>LineContinuation</u>	See 7.8.4
LineContinuation :: <u>LineTerminatorSequence</u>	<u>See 7.8.4</u>
EscapeSequence :: CharacterEscapeSequence 0 [lookahead & DecimalDigit] HexEscapeSequence UnicodeEscapeSequence	See 7.8.4
CharacterEscapeSequence :: SingleEscapeCharacter NonEscapeCharacter	See 7.8.4
SingleEscapeCharacter :: one of ' " \ b f n r t v	See 7.8.4

- 187 -

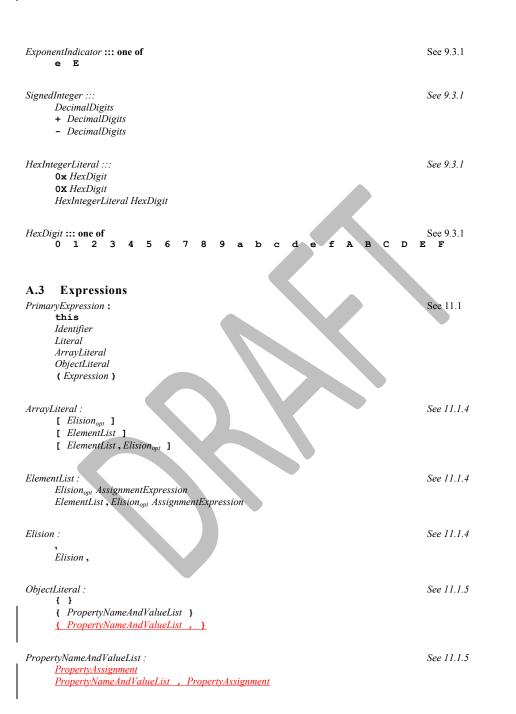
onEscapeCharacter ::	<u>See 7.8.4</u>
SourceCharacter but not EscapeCharacter or LineTerminator	
scapeCharacter ::	See 7.8.4
SingleEscapeCharacter	
DecimalDigit	
X	
u	
exEscapeSequence ::	See 7.8.4
<b>x</b> HexDigit HexDigit	
nico do France Societa e t	See 7.8.4
nicodeEscapeSequence :: u HexDigit HexDigit HexDigit HexDigit	See 7.0.4
u nexbigu nexbigu nexbigu nexbigu	
egularExpressionLiteral ::	See 7.8.5
/ RegularExpressionBody / RegularExpressionFlags	500 / 1010
· · · · · · · · · · · · · · · · · · ·	
egularExpressionBody ::	See 7.8.5
RegularExpressionFirstChar RegularExpressionChars	
egularExpressionChars ::	See 7.8.5
[empty]	
RegularExpressionChars RegularExpressionChar	
egularExpressionFirstChar ::	See 7.8.5
NonTerminator but not * or \ or / or [	- Dec 7.0.2
BackslashSequence	
<u>RegularExpressionClass</u>	
egularExpressionChar ::	See 7.8.5
NonTerminator but not \ or / or [	
BackslashSequence	
<u>RegularExpressionClass</u>	
ackslashSequence ::	See 7.8.5
\ NonTerminator	
onTerminator ::	See 7.8.5
SourceCharacter but not LineTerminator	
	_
egularExpressionClass ::	See 7.8.5
[ RegularExpressionClassPreamble RegularExpressionClassChars ]	
egularExpressionClassPreamble :: [empty]	See 7.8.5
-	

12 January 2009

- 188 -

- 189 -		
RegularExpressionClassChars ::	See 7.8.5	
[empty] <u>RegularExpressionClassChars_RegularExpressionClassChar</u>		
Regular Expression Class Chars - Regular Expression Class Char		
RegularExpressionClassChar ::	<u>See 7.8.5</u>	
<u>NonTerminator <b>but not [ or \ or -</b></u> - <u>RegularExpressionClassChar</u>		
BackslashExpression		
RegularExpressionFlags ::	See 7.8.5	
[empty]	500 / 1010	
RegularExpressionFlags IdentifierPart		
A.2 Number Conversions	Sec 0.2.1	
StringNumericLiteral ::: StrWhiteSpace <sub>opt</sub>	See 9.3.1	
StrWhiteSpace <sub>opt</sub> StrNumericLiteral StrWhiteSpace <sub>opt</sub>		
StrWhiteSpace ::::	See 9.3.1	
Str WhiteSpaceChar Str WhiteSpace <sub>opt</sub>	566 7.5.1	
StrWhiteSpaceChar :::	See 9.3.1	
<u>WhiteSpace</u>	See 9.5.1	Deleted: <tab></tab>
LineTerminator		<sp> <nbsp></nbsp></sp>
SteMan and Literal us	Sec. 0.2.1	<ff> <vt></vt></ff>
StrNumericLiteral ::: StrDecimalLiteral	See 9.3.1	$\langle CR \rangle$ $\langle LF \rangle$
HexIntegerLiteral		<ls> <ps></ps></ls>
StrDecimalLiteral :::	See 9.3.1	<usp></usp>
StrUnsignedDecimalLiteral + StrUnsignedDecimalLiteral		
- StrUnsignedDecimalLiteral		
StrUnsignedDecimalLiteral :::	See 9.3.1	
<b>Infinity</b> DecimalDigits . DecimalDigits <sub>opt</sub> ExponentPart <sub>opt</sub>		
. DecimalDigits ExponentPart <sub>opt</sub>		
DecimalDigits ExponentPart <sub>opt</sub>		
DecimalDigits :::	See 9.3.1	
DecimalDigit		
DecimalDigits DecimalDigit		
DecimalDigit ::: one of	See 9.3.1	
0 1 2 3 4 5 6 7 8 9		
ExponentPart :::	See 9.3.1	
ExponentIndicator SignedInteger		
12 January 2009		

- 189 -



12 January 2009

- 190 -

- 191 -		
ropertyAssignment : PropertyName : AssignmentExpression	See 11.1.5	
PropertyName : AssignmentExpression <pre>get PropertyName() { FunctionBody }</pre>		<b>Deleted:</b> PropertyNameAndValueList ,
set PropertyName ( PropertySetParameterList ) { FunctionBody }		Deleted: : AssignmentExpression
ropertyName :	See 11.1.5	
Identifier <u>Name</u> StringLiteral		
StringLiteral NumericLiteral		
PropertySetParameterList :	<u>See 11.1.5</u>	Deleted: 1
		Deleteu: 1
MemberExpression :	See 11.2	
PrimaryExpression FunctionExpression		
MemberExpression [ Expression ]		
MemberExpression . Identifier <u>Name</u>		
new MemberExpression Arguments		
	Cro 11 2	
lewExpression : MemberExpression	See 11.2	
new NewExpression		
CallExpression :	See 11.2	
MemberExpression Arguments CallExpression Arguments		
CallExpression [ Expression ]		
CallExpression . IdentifierName		
Arguments :	See 11.2	
() (ArgumentList)		
ArgumentList :	See 11.2	
AssignmentExpression	500 11.2	
ArgumentList , AssignmentExpression		
LeftHandSideExpression : NewExpression	See 11.2	
CallExpression		
PostfixExpression :	See 11.3	
LeftHandSideExpression LeftHandSideExpression [no LineTerminator here] ++		
LeftHandSideExpression [no LineTerminator here] ++ LeftHandSideExpression [no LineTerminator here]		
12 January 2009		



- 192 -

- 193 -			193	
---------	--	--	-----	--

EqualityExpressionNoIn : RelationalExpressionNoIn EqualityExpressionNoIn == RelationalExpressionNoIn EqualityExpressionNoIn != RelationalExpressionNoIn EqualityExpressionNoIn === RelationalExpressionNoIn EqualityExpressionNoIn !== RelationalExpressionNoIn	See 11.9
BitwiseANDExpression : EqualityExpression BitwiseANDExpression & EqualityExpression	See 11.10
BitwiseANDExpressionNoIn : EqualityExpressionNoIn BitwiseANDExpressionNoIn & EqualityExpressionNoIn	See 11.10
BitwiseXORExpression : BitwiseANDExpression BitwiseXORExpression ^ BitwiseANDExpression	See 11.10
BitwiseXORExpressionNoIn : BitwiseANDExpressionNoIn BitwiseXORExpressionNoIn ^ BitwiseANDExpressionNoIn	See 11.10
BitwiseORExpression : BitwiseXORExpression BitwiseORExpression   BitwiseXORExpression	See 11.10
BitwiseORExpressionNoIn : BitwiseXORExpressionNoIn BitwiseORExpressionNoIn   BitwiseXORExpressionNoIn	See 11.10
LogicalANDExpression : BitwiseORExpression LogicalANDExpression && BitwiseORExpression	See 11.11
LogicalANDExpressionNoIn : BitwiseORExpressionNoIn LogicalANDExpressionNoIn && BitwiseORExpressionNoIn	See 11.11
LogicalORExpression : LogicalANDExpression LogicalORExpression    LogicalANDExpression	See 11.11
LogicalORExpressionNoIn : LogicalANDExpressionNoIn LogicalORExpressionNoIn    LogicalANDExpressionNoIn	See 11.11

ConditionalExpression : LogicalORExpression LogicalORExpression ? AssignmentExpression : AssignmentExpression	See 11.12
ConditionalExpressionNoIn : LogicalORExpressionNoIn LogicalORExpressionNoIn ? AssignmentExpressionNoIn : AssignmentExpressionNoIn	See 11.12
AssignmentExpression : ConditionalExpression LeftHandSideExpression AssignmentOperator AssignmentExpression	See 11.13
AssignmentExpressionNoIn : ConditionalExpressionNoIn LeftHandSideExpression AssignmentOperator AssignmentExpressionNoIn	See 11.13
AssignmentOperator : one of = *= /= %= += -= <<= >>= >>= &= ^=	See 11.13
Expression : AssignmentExpression Expression , AssignmentExpression	See 11.14
ExpressionNoIn : AssignmentExpressionNoIn ExpressionNoIn , AssignmentExpressionNoIn A.4 Statements	See 11.14
Statement : Block VariableStatement EmptyStatement IfStatement IterationStatement ContinueStatement BreakStatement ReturnStatement WithStatement LabelledStatement SwitchStatement ThrowStatement ThrowStatement DebuggerStatement	See clause 12
Block : { StatementList <sub>opt</sub> }	See 12.1
StatementList : Statement StatementList Statement	See 12.1

- 194 -

VariableStatement : var VariableDeclarationList ;	See 12.2
VariableDeclarationList : VariableDeclaration VariableDeclarationList , VariableDeclaration	See 12.2
VariableDeclarationListNoIn : VariableDeclarationNoIn VariableDeclarationListNoIn , VariableDeclarationNoIn	See 12.2
VariableDeclaration : Identifier Initialiser <sub>opt</sub>	See 12.2
VariableDeclarationNoIn : Identifier InitialiserNoIn <sub>opt</sub>	See 12.2
Initialiser : = AssignmentExpression	See 12.2
InitialiserNoIn : = AssignmentExpressionNoIn	See 12.2
EmptyStatement : ;	See 12.3
ExpressionStatement : [lookahead $\notin \{ \{, function \} \}$ Expression ;	See 12.4
IfStatement : if (Expression) Statement else Statement if (Expression) Statement	See 12.5
IterationStatement : do Statement while (Expression); while (Expression) Statement for (ExpressionNoln <sub>opt</sub> ; Expression <sub>opt</sub> ; Expression <sub>opt</sub> ) Statement for (var VariableDeclarationListNoln; Expression <sub>opt</sub> ; Expression <sub>opt</sub> ) Statement for (LeftHandSideExpression in Expression) Statement for (var VariableDeclarationNoln in Expression) Statement	See 12.6
ContinueStatement : <b>continue</b> [no LineTerminator here] Identifier <sub>opt</sub> ;	See 12.7
BreakStatement : <b>break</b> [no LineTerminator here] Identifier <sub>opt</sub> ;	See 12.8

- 195 -

ReturnStatement : <b>return</b> [no LineTerminator here] Expression <sub>opt</sub> ;	See 12.9
WithStatement : with ( Expression ) Statement	See 12.10
SwitchStatement : switch (Expression) CaseBlock	See 12.11
CaseBlock : { CaseClauses <sub>opt</sub> } { CaseClauses <sub>opt</sub> DefaultClause CaseClauses <sub>opt</sub> }	See 12.11
CaseClauses : CaseClause CaseClauses CaseClause	See 12.11
CaseClause : case Expression : StatementList <sub>opt</sub>	See 12.11
DefaultClause : default : StatementList <sub>opt</sub>	See 12.11
LabelledStatement : Identifier : Statement	See 12.12
ThrowStatement : throw [no LineTerminator here] Expression ;	See 12.13
TryStatement : try Block Catch try Block Finally try Block Catch Finally	See 12.14
Catch : catch (Identifier) Block	See 12.14
Finally: finally Block	See 12.14
DebuggerStatement : debugger ;	<u>See 12.15</u>
A.5 Functions and Programs FunctionDeclaration : function Identifier (FormalParameterList <sub>opt</sub> ) { FunctionBody }	See clause 13

12 January 2009

- 196 -

FunctionExpression : <b>function</b> Identifier <sub>opt</sub> (FormalParameterList <sub>opt</sub> ) { FunctionBody }	See clause 13
FormalParameterList : Identifier FormalParameterList , Identifier	See clause 13
FunctionBody : <u>UseStrictDirective<sub>opt</sub>SourceElements</u>	See clause 13
Program : <u>UseStrictDirective<sub>opt</sub></u> SourceElements	See clause 14
<u>UseStrictDirective_opt</u> : <u>"use strict useExtension_opt</u> ";	
<u>useExtension<sub>opt</sub>:</u> , <u>DoubleStringCharacters<sub>opt</sub></u>	
SourceElements : SourceElement SourceElements SourceElement	See clause 14
SourceElement : Statement FunctionDeclaration	See clause 14
A.6 Universal Resource Identifier Character Classes	
uri ::: uriCharacters <sub>opt</sub>	See 15.1.3
uriCharacters ::: uriCharacter uriCharacters <sub>opt</sub>	See 15.1.3
uriCharacter ::: uriReserved uriUnescaped uriEscaped	See 15.1.3
uriReserved ::: one of ; / ? : @ & = + \$ ,	See 15.1.3
uriUnescaped ::: uriAlpha DecimalDigit uriMark	See 15.1.3
uriEscaped ::: % HexDigit HexDigit	See 15.1.3

- 197 -

- 198 -	
uriAlpha ::: one of abcdefghijklm n o pqrs ABCDEFGHIJKLM N O PQRS	See 15.1.3 t u v w x y z T U V W X Y Z
<i>uriMark</i> ::: one of	See 15.1.3 Deleted: '
A.7 Regular Expressions Pattern :: Disjunction	See 15.10.1
Disjunction :: Alternative Alternative   Disjunction	See 15.10.1
Alternative :: [empty] Alternative Term	See 15.10.1
Term :: Assertion Atom Atom Quantifier	See 15.10.1
Assertion :: \$ \b \B	See 15.10.1
Quantifier :: QuantifierPrefix QuantifierPrefix ?	See 15.10.1
QuantifierPrefix :: * + ? { DecimalDigits } { DecimalDigits , } { DecimalDigits , DecimalDigits }	See 15.10.1
Atom :: PatternCharacter	See 15.10.1
AtomEscape CharacterClass ( Disjunction ) (? = Disjunction ) (? ! Disjunction ) (? ! Disjunction )	
12 January 2009	

	- 199 -		
PatternCharacter :: SourceCharacter but not any of: $ \ \ \ \ \ \ \ \ \ \ \ \ \ \ \ \ \ \ \$	{ } ]	See 15.10.1	
<b>T V ·</b> · · · <b>·</b> · · · · · · · · · · · ·			
AtomEscape :: DecimalEscape		See 15.10.1	
CharacterEscape			
CharacterClassEscape			
CharacterEscape ::		See 15.10.1	
ControlEscape c ControlLetter			
HexEscapeSequence			
UnicodeEscapeSequence IdentityEscape			
ControlEscape :: one of fnrtv		See 15.10.1	
ControlLetter::oneof abcdefghijk	lmnopqrst	See 15.10.1 u v w x y z	
abcdefghijk ABCDEFGHIJK		U V W X Y Z U V W X Y Z	
		~ 15101	
IdentityEscape :: SourceCharacter <b>but not</b> IdentifierPart		See 15.10.1	
DecimalEscape :: DecimalIntegerLiteral [lookahead ∉ DecimalDigit]		See 15.10.1	
CharacterClass ::		See 15.10.1	
[ [lookahead $\notin \{^\}$ ] ClassRanges ] [ ^ ClassRanges ]			
ClassRanges :: [empty]		See 15.10.1	
NonemptyClassRanges	•		
NonemptyClassRanges ::		See 15.10.1	
ClassAtom		Dec 13.10.1	
ClassAtom NonemptyClassRangesNoDash ClassAtom 🛫 ClassAtom ClassRanges			Deleted: -
NonemptyClassRangesNoDash :: ClassAtom		See 15.10.1	
ClassAtomNoDash NonemptyClassRangesNoL ClassAtomNoDash – ClassAtom ClassRange	Dash		Delated
	<u>s</u>		Deleted: -
ClassAtom ::		See 15.10.1	
– ClassAtomNoDash			
	12 January 2009		

ClassAtomNoDash :: SourceCharacter but not one of \ ] -∖ ClassEscape

ClassEscape :: DecimalEscape **b** CharacterEscape CharacterClassEscape

- 200 -

See 15.10.1

See 15.10.1

12 January 2009

- 201 -

- 202 -

# Annex B (informative)

# Compatibility

#### **B.1 Additional Syntax**

Past editions of ECMAScript have included additional syntax and semantics for specifying octal literals and octal escape sequences. These have been removed from this edition of ECMAScript. This non-normative annex presents uniform syntax and semantics for octal literals and octal escape sequences for compatibility with some older ECMAScript programs.

#### B.1.1 **Numeric Literals**

The syntax and semantics of 7.8.3 can be extended as follows:

#### Syntax

NumericLiteral ::

DecimalLiteral HexIntegerLiteral **OctalIntegerLiteral** 

OctalIntegerLiteral :: 0 OctalDigit OctalIntegerLiteral OctalDigit

OctalDigit :: one of 01234567

# Semantics

The MV of NumericLiteral :: OctalIntegerLiteral is the MV of OctalIntegerLiteral. The MV of *OctalDigit* :: 0 is 0. The MV of *OctalDigit* :: 1 is 1. The MV of OctalDigit :: 2 is 2. The MV of OctalDigit :: 3 is 3. The MV of *OctalDigit* :: 4 is 4. The MV of OctalDigit :: 5 is 5. The MV of OctalDigit :: 6 is 6. The MV of *OctalDigit* :: 7 is 7. The MV of OctalIntegerLiteral :: 0 OctalDigit is the MV of OctalDigit. The MV of OctalIntegerLiteral :: OctalIntegerLiteral OctalDigit is (the MV of OctalIntegerLiteral times 8) plus the MV of OctalDigit. String Literals

# B.1.2

The syntax and semantics of 7.8.4 can be extended as follows:

# Syntax

EscapeSequence :: CharacterEscapeSequence OctalEscapeSequence HexEscapeSequence UnicodeEscapeSequence

- 203 -

OctalEscapeSequence ::

OctalDigit [lookahead ∉ DecimalDigit] ZeroToThree OctalDigit [lookahead ∉ DecimalDigit] FourToSeven OctalDigit ZeroToThree OctalDigit OctalDigit

ZeroToThree :: one of 0 1 2 3

FourToSeven :: one of

4 5 6 7

#### Semantics

The CV of EscapeSequence :: OctalEscapeSequence is the CV of the OctalEscapeSequence.

- The CV of *OctalEscapeSequence* :: *OctalDigit* [lookahead ∉ *DecimalDigit*] is the character whose <u>code unit</u> value is the MV of the *OctalDigit*.
- The CV of  $OctalEscapeSequence :: ZeroToThree OctalDigit [lookahead <math>\notin DecimalDigit$ ] is the character whose <u>code</u> <u>unit</u> value is (8 times the MV of the ZeroToThree) plus the MV of the OctalDigit.
- The CV of OctalEscapeSequence :: FourToSeven OctalDigit is the character whose <u>code unit</u> value is (8 times the MV of the FourToSeven) plus the MV of the OctalDigit.
- The CV of OctalEscapeSequence :: ZeroToThree OctalDigit OctalDigit is the character whose <u>code unit</u> value is (64 (that is, 8<sup>2</sup>) times the MV of the ZeroToThree) plus (8 times the MV of the first OctalDigit) plus the MV of the second OctalDigit.

The MV of *ZeroToThree* **:: 0** is 0.

The MV of ZeroToThree :: **1** is 1.

- The MV of ZeroToThree :: 2 is 2.
- The MV of ZeroToThree :: 2 is 2. The MV of ZeroToThree :: 3 is 3.
- The MV of *FourToSeven* :: **4** is 4.
- The MV of *FourToSeven* :: 5 is 5.
- The MV of *FourToSeven* :: 6 is 6.
- The MV of *FourToSeven* :: 7 is 7.

# **B.2** Additional Properties

Some implementations of ECMAScript have included additional properties for some of the standard native objects. This non-normative annex suggests uniform semantics for such properties without making the properties or their semantics part of this standard.

# B.2.1 escape (string)

The **escape** function is a property of the global object. It computes a new version of a string value in which certain characters have been replaced by a hexadecimal escape sequence.

For those characters being replaced whose <u>code unit</u> value is  $0 \times FF$  or less, a two-digit escape sequence of the form xx is used. For those characters being replaced whose <u>code unit</u> value is greater than  $0 \times FF$ , a four-digit escape sequence of the form xxxx is used

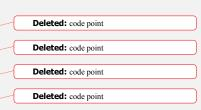
When the **escape** function is called with one argument *string*, the following steps are taken:

- 1. Call ToString(string).
- 2. Compute the number of characters in Result(1).
- 3. Let R be the empty string.
- 4. Let *k* be 0.
- 5. If k equals Result(2), return R.
- 6. Get the character (represented as a 16-bit unsigned integer) at position k within Result(1).
- 7. If Result(6) is one of the 69 nonblank characters

"ABCDEFGHIJKLMNOPQRSTUVWXYZabcdefghijklmnopqrstuvwxyz0123456789@\*\_+-./"

then go to step 13.

12 January 2009



Deleted: code point
Deleted: code point

- 204 -
- 8. If Result(6), is less than 256, go to step 11.
- 9. Let S be a string containing six characters "**%u**wxyz" where wxyz are four hexadecimal digits encoding the value of Result(6).
- 10. Go to step 14.
- 11. Let S be a string containing three characters "xy'' where xy are two hexadecimal digits encoding the value of Result(6).
- 12. Go to step 14.
- 13. Let S be a string containing the single character Result(6).
- 14. Let R be a new string value computed by concatenating the previous value of R and S.
- 15. Increase k by 1.
- 16. Go to step 5.

#### NOTE

The encoding is partly based on the encoding described in RFC1738, but the entire encoding specified in this standard is described above without regard to the contents of RFC1738.

#### B.2.2 unescape (string)

The **unescape** function is a property of the global object. It computes a new version of a string value in which each escape sequence of the sort that might be introduced by the **escape** function is replaced with the character that it represents.

When the **unescape** function is called with one argument *string*, the following steps are taken:

- 1. Call ToString(string).
- 2. Compute the number of characters in Result(1).
- 3. Let *R* be the empty string.
- 4. Let *k* be 0.
- 5. If k equals Result(2), return R.
- 6. Let c be the character at position k within Result(1).
- 7. If c is not %, go to step 18.
- 8. If k is greater than Result(2)-6, go to step 14.
- 9. If the character at position k+1 within Result(1) is not **u**, go to step 14.
- 10. If the four characters at positions k+2, k+3, k+4, and k+5 within Result(1) are not all hexadecimal digits, go to step 14.
- 11. Let c be the character whose code unit value is the integer represented by the four hexadecimal digits at positions k+2, k+3, k+4, and k+5 within Result(1).

Deleted: code point

Deleted: code point

- 12. Increase k by 5.
- 13. Go to step 18.
- 14. If k is greater than Result(2)-3, go to step 18.
- 15. If the two characters at positions k+1 and k+2 within Result(1) are not both hexadecimal digits, go to step 18.
- 16. Let c be the character whose <u>code unit</u> value is the integer represented by two zeroes plus the two hexadecimal digits at positions k+1 and k+2 within Result(1).
- 17. Increase k by 2.
- 18. Let R be a new string value computed by concatenating the previous value of R and c.
- 19. Increase k by 1.
- 20. Go to step 5.

# B.2.3 String.prototype.substr (start, length)

The **substr** method takes two arguments, *start* and *length*, and returns a substring of the result of converting this object to a string, starting from character position *start* and running for *length* characters (or through the end of the string is *length* is **undefined**). If *start* is negative, it is treated as (*sourceLength+start*) where *sourceLength* is the length of the string. The result is a string value, not a String object. The following steps are taken:

- 1. Call ToString, giving it the this value as its argument.
- 2. Call ToInteger(start).
- 3. If *length* is **undefined**, use  $+\infty$ ; otherwise call ToInteger(*length*).
- 4. Compute the number of characters in Result(1).

- 205 -
- 5. If Result(2) is positive or zero, use Result(2); else use max(Result(4)+Result(2),0).
- 6. Compute min(max(Result(3),0), Result(4)-Result(5)).
- 7. If  $\text{Result}(6) \le 0$ , return the empty string "
- 8. Return a string containing Result(6) consecutive characters from Result(1) beginning with the character at position Result(5).

The length property of the substr method is 2.

## NOTE

The substr function is intentionally generic; it does not require that its this value be a String object. Therefore it can be transferred to other kinds of objects for use as a method.

#### B.2.4 Date.prototype.getYear ()

NOTE

The getFullYear method is preferred for nearly all purposes, because it avoids the "year 2000 problem.'

When the getYear method is called with no arguments the following steps are taken:

- 1. Let *t* be this time value.
- 2. If t is NaN, return NaN.
- 3. Return YearFromTime(LocalTime(t)) 1900.

## B.2.5 Date.prototype.setYear (year)

NOTE

The setFullYear method is preferred for nearly all purposes, because it avoids the "year 2000 problem.'

When the setYear method is called with one argument year the following steps are taken:

- 1. Let t be the result of LocalTime(this time value); but if this time value is NaN, let t be +0.
- 2. Call ToNumber(year).
- 3. If Result(2) is NaN, set the [[PrimitiveValue]] property of the this value to NaN and return NaN.
- 4. If Result(2) is not NaN and  $0 \le ToInteger(Result(2)) \le 99$  then Result(4) is ToInteger(Result(2)) + 1900. Otherwise, Result(4) is Result(2).
- 5. Compute MakeDay(Result(4), MonthFromTime(t), DateFromTime(t)).
- 6. Compute UTC(MakeDate(Result(5), TimeWithinDay(t))).
- Set the [[Primitive Value]] property of the this value to TimeClip(Result(6)).
- 8. Return the value of the [[Primitive Value]] property of the this value.

## **B.2.6** Date.prototype.toGMTString ( )

#### NOTE

The property toUTCString is preferred. The toGMTString property is provided principally for compatibility with old code. It is recommended that the toUTCString property be used in new ECMAScript code.

The Function object that is the initial value of Date.prototype.toGMTString is the same Function object that is the initial value of Date.prototype.toUTCString.

- 206 -

## <u>Annex C</u>

This annex needs to be updated according to the rest of the document.

## The Strict variant of ECMAScript

# C.1 The strict mode

Note

## C.1.1 Excluded Features

- 1. When defined within an execution context subset restricted to the strict subset, a function may not have two or more formal parameters that have the same name. An attempt to create a such a function will fail, either statically, if expressed as a *FunctionDeclaration* or *FunctionExpression*, or dynamically by throwing a SyntaxError exception, if expressed in a call to the Function constructor (10.1.3.1).
- 2. For functions defined within an execution subset restricted to the strict subset, if an arguments object is created, a callee property is not created. The arguments object does not share properties with the activation object. Changing the value of a arguments object property does not change the value of the corresponding argument value and vice versa (10.1.8.1).
- 3. If either the execution context for the eval code or the execution context in which the eval operator was executed is subset restricted to the strict subset, the eval code cannot instantiate variables, functions, or constants in the lexical context of its eval operator. Instead, a new environment object is appended to the head of the calling context's scope chain and that environment object is used for environment bindings instantiation with the eval code (10.2.2.1).
- 4. If this is evaluated within an execution context that is subset restricted to the strict subset, then the this value is not coerced.
- 5. When a postfix increment operator occurs within an execution context that is subset restricted to the strict subset, its *LeftHandSide* must not be a reference to a property with the attribute value {[[Writable]]: false} nor to a non-existent property of an object whose [[Extensible]] property has the value false. In these cases a TypeError exception is thrown (11.3.1.1).
  6. The same restrictions as specified in 11.3.1.1 apply for the postfix decrement operator (11.3.2.1).
- The same restrictions as specified in [1,3,1,1 apply for the postfix decrement operator (11,3,2,1).
   When a delete operator occurs within an execution context that is subset restricted to the strict subset, its UnaryExpression is further limited to being a MemberExpression. In addition, if the property to be deleted has the attribute { [[Configurable]]:false }, a TypeError exception is thrown (11,4,1,1).

The same restrictions as specified in 11.3.1.1 apply for the prefix increment operator (11.4.4.1).

- 9. The same restrictions as specified in 11.3.1.1 apply for the prefix decrement operator (11.4.5.1).
   10. When a simple assignment occurs within an execution context that is subset restricted to the strict subset, its *LeftHandSide* must not evaluate to a Reference whose base is **null**. If it does a **ReferenceError** exception is thrown. The *LeftHandSide* also may not be a reference to a property with the attribute value {[[Writable]]/false} nor to a non-existent property of an object whose [[Extensible]] property has the value false. In these cases a **TypeError** exception is thrown (11.13.1.1)
- 11. A VariableStatement within an execution context that is subset restricted to the strict subset, may not occur as the StatementList of a Block. The occurrence of a VariableStatement in such a context must be treated as a syntax error (12.1.1)
- 12. In strict mode code a *Statement* that is part of an *IfStatement* production may not be a *VariableStatment* nor may it be a *LabelledStatment* whose *Statement* production is a *VariableStatment*. The *LabelledStatement* restriction also applies if such a *VariableStatment* is preceded by multiple labels (12.5.1).
- 13. A Statement that is an element of an IterationStatement production may not be a VariableStatement nor may it be a LabelledStatement whose Statement production is a VariableStatement. The LabelledStatement restriction also applies if such an VariableStatement is preceded by multiple labels (12.6).
- 14. An execution context that is subset restricted to the strict subset, may not execute a *WithStatement*. The occurrence of a *WithStatement* in such a context should be treated as a syntax error (12.10.1).

- 207 -

- 15. If an execution context that is subset restricted to the strict subset uses the value of the **eval** property in any way other than a direct call (that is, other than by the explicit use of its name as an *Identifier* which is the *MemberExpression* in a *CallExpression*), or if the **eval** property is assigned to, an **EvalError** exception is thrown (15.1.2.1.1).
- to, an EvalError exception is thrown (15.1.2.1.1).
  16. If an execution context that is subset restricted to the strict subset uses the Function.caller, Function.arguments, or arguments.caller properties in any way, a TypeError exception should be thrown.

# C.1.2 Additional Execution Exceptions

## <u>Annex D</u> (informative)

Note:

This annex needs to be updated according to the rest of the document.

## Correction and Clarifications in Edition 3.1 with Possible Compatability Impact

Through out: In the Edition 3 specification the meaning of phrases such as "as if by the expression **new Array()**" are subject to misinterpretation. For Edition 3.1 the specification text for all internal references and invocations of standard built-in objects and methods has been clarified by making it implicit that the intent is that the actual built-in object is to be used rather than the current dynamic value of the correspondingly name property.

11.8.2, 11.8.3, 11.8.5 While ECMAScript generally uses a left to right evaluation order the Edition 3 specification language for the > and <= operators resulted in a partial right to left order. The specification has been corrected for these operators such that it now specifies a full left to right evaluation order. However, this change of order is potentially observable if user-defined valueOf or toString methods with side-effects are invoked during the evaluation process.

<u>11. 2.3 Edition 3.1 reverses the order of steps 2 and 3 of the algorithm. The original order as specified in Editions 1 through 3was incorrectly specified such that side-effects of evaluating *Arguments* could affect the result of evaluating *MemberExpression*.</u>

12.2 In Edition 3 the algorithm for evaluating the production VariableDeclaration : Identifier Initialiser was specified in a manner that is incorrect for situations where a VariableDeclaration is nested within a WithStatement for an object that has a property name that is identical to the Identifier in the VariableDeclaration. In this situation, the Edition 3 specification causes the value of the Initialiser to be assigned to the object's property rather than the actual variable introduced by the declaration. For Edition 3.1 the algorithm has been revised such that the value of the Initialiser will be assigned to the assocated variable regardless of any such nesting. Existing ECMAScript code that depends up faithful implementation of this Edition 3.1 specification.

15.10.6 RegExp.prototype is now a RegExp object rather than an instance of Object. The value of its [[Class]] internal property which is observable using Object.prototype.toString is now "RegExp" rather than "Object"

12 January 2009

<u>Annex E</u> (informative)

<u>Note:</u> <u>This annex needs to be updated according to the rest of the document.</u>

Additions and Changes in Edition 3.1 which Introduce Incompatabilities with Edition 3.

Section 7.1 Unicode format control characters are no longer stripped from ECMAScript source text before processing.

Section 7.2 Unicode characters <NEL>, <ZWSP>, and <BOM> are now treated as whitespace.

Section 7.3 Line terminator characters that are preceded by an escape sequence are now allowed within a string literal token.

Section 7.8.5 Regular expression literals now return an unique object each time the literal is evaluated. This change is detectable by any programs that test the object identity of such literal values or that are sensitive to the shared side effects.

Section 7.8.5 in Edition 3.1 requires scan time reporting of any possible RegExp constructor errors that would be produced when converting a RegularExpressionLiteral to a RegExp object. Prior to Edition 3.1 implementations were permitted to defer the reporting of such errors until the actual execution time creation of the object.

Section 12.6.4 for-in statements no longer throw a TypeException if the *in* expression evaluates to **null** or **undefined**. Instead, the statement behaves as if the value of the expression was an object with no enumerable properties.

Section 15: Implementations are now required to ignore extra arguments to standard built-in methods unless otherwise explicitly specified. In Edition 3 the handling of extra arguments was unspecified and implementations were explicitly allowed to throw a **TypeError** exception.

Section 15.1.1: The value properties NaN, Infinity, and undefined of the Global Object have been changed to be read-only properties.

Section 15.10.2.12 \s now matches <NEL>, <ZWSP>, and <BOM>.

Section 15.9.4.2: Date.parse is now required to first attempt to parse its argument as an ISO format string. Programs that use this format but depended upon implementation specific behavor (including failure) may behave differently.

12 January 2009

Free printed copies can be ordered from:

ECMA 114 Rue du Rhône CH-1204 Geneva Switzerland Fax: +41 22 849.60.01

Interne.ch

Files of this Standard can be freely downloaded from our ECMA web site (<u>www.ecma.ch</u>). This site gives full information on ECMA, ECMA activities, ECMA Standards and Technical Reports.

12 January 2009

ECMA

114 Rue du Rhône CH-1204 Geneva Switzerland

See inside cover page for obtaining further soft or hard copies.

12 January 2009

#### **Revision History** 25 March 2008 <u>pratapL</u> Added errata from Mozilla (http://www.mozilla.org/js/language/E262-3errata.html). 26 May 2008 pratapL Updated to introduce the following: Strict mode, infrastructure for the introduction of getters/setters, and improvents to String, Date, Array, Function, and Object. Removed the notions of equating and joining. 9 June 2008 Added Array generics (§15.4.4.14 to 15.4.4.22) pratapL Added support for "abc"[0] (§8.6.2.1.2). Reverted the change to separate internal properties on functions.(§8.6.2) Changed Unicode Version to 4.0. 11 June 2008 Updated 15.9.1.15 (Date Time string format) calling out that it is not pratapL required for all the fields in the ISO date format to be present. Integrated first draft of JSON changes Applied styles uniformly for NOTEs 14 June 2008 Incorporated basic placeholders for Decimal. pratapL 15 June 2008 Incorporated updated JSON exposition. pratapL 24 June 2008 All changes related to introduction of internal [[Extensible]] property and pratapL updating the statics on Object: 4.3.3 – abbreviated the definition of object. <u>4.3.24 – added 212larifying note: function contains executable code</u> 4.3.25 to 4.3.28 - added definitions for property, method, attribute, own property, inherited property 8.6.1 - changed title text to add 'and Descriptors'. Changed first and second para to introduce clarifying text - introduced Ddesc and Pdesc formally. 8.6.2 - introduced [[Extensible]], removed [[Dynamic]], restored allowances for host objects, and added clarifying section text. 8.6.2.1.3 – updated to use [[Extensible]] 8.6.2.2 - updated to use [[Extensible]]; steps that said 'throw something' now say 'throw TypeError'. 8.6.2.5 - step that said 'throw something' now says 'throw TypeError'. 10.1.8 - property attributes for each non-negative integer arg specified. 13.2.1, 13.2.2 – updated steps to use [[Extensible]] 15.2.3.15 - object statics specified. 15.2.4 onwards - called out the intial value of the internal [[Extensible]] property. 28 June 2008 pratapL 7.8.4, Annex A – introduced 'LineContinuation' to account for string literals with line terminators 29 June 2008 4.2 onwards - changed Writeable to Writable pratapL 4.2.2 - removed "Strict and Non-Strict Modes" and replaced with "Language Subset Selection" (placeholder) 4.3.7 - introduced built-in constructor 4.3.24 - fixed nature of a function 4.3.29 - added Built-in Method 7.8.5 - minor language cleanup 8.5 - fixed reference to sections 9.5 and 9.6 8.6.1 onwards - Property Attributes; changed [[Dynamic]] to [[Flexible]], introduced default values for the attributes, changed 'Strict' flag to 'Throw' flag, changed [[SetOwnProperty]] to [[DefineOwnProperty]], added [[ThrowablePut]] .2 – removed 'Strict' flag from [[Put]] 8.6.2 8.6.2.2.1 - introduced [[ThrowablePut]] 8.6.2.7 to 8.6.2.10 - addednew internal properties 8.10 - introduced whole new section 9.10 - introducded IsCallable 12.2 - introduced const into the grammar

12 January 2009

		<u>14 – introduced UseSubsetDirective into thegrammar</u>
		<u>15.4.4 – fixed Array methods to use [[ThrowablePut]]</u>
		15.4.5.1 – defined [[ThrowablePut]] for Arrays
		15.9.4.2, 42 – applied Lars' comments regarding dates
		<u>15.9.5.42, 43 – fixed reference to section 15.9.1.15</u>
		<u>Annex C – placeholder</u>
		<u>Annex D – placeholder</u>
<u>30 June 2008</u>	<u>pratapL</u>	<u>11.1.5</u> - introduced syntactic sections for getters/setters in object literals
<u>1 July 2008</u>	<u>pratapL</u>	Integrated Unicode changes.
2 July 2008	pratapL	[Integrated changes from Allen]
		7.8.5 : Backed out change requiring early reporting of invalid regex literals;
		removed additional language requiring that each such literal represent s single
		unique object.
		11.1.5 Added optional trailing comma in object initiaisers
		15.10.6 made RegExp.prototype be a RegExp and its [[class]="RegExp"
		11.8.2, 11.8.3, 11.8.5 Fixed evaluation order for $>$ and $<=$
3 July 2008	pratapL	11.6.1, 11.9.3, 15.13 – incorporated intial edits for Decimal.
	h-maker	Introduction of "usage subset cautious", and all restrictions (7.9.1.1,
		10.1.3.1, 10.1.6.1, 10.1.8.1, 10.2.2.1, 11.3.1.1, 11.4.1.1, 11.4.5.1, 11.13.1.1,
		11.13.2.1, 12.0.1, 12.6.4.1, 12.10.1, 15.1.2.1.1)
		12.15 0 introduced ConstantStatement
		15.5.3.3 – introduced String.uniqueIdentifier
4 July 2008	pratapL	7.2 – added <nel> as a white space character.</nel>
<u>4 July 2008</u>	pratapi	7.5.2 - reverted the change that made eval a keyword
		7.8.4 – allowed embedded LineTerminator in string literals provided they are
		<u>not followed by white space.</u>
		8 – introduced Property Descriptor and Property Identifier as new types.
		<u>8.6.1 – introduced [[Const]] as a property attribute.</u>
		8.6.2.1, 8.6.2.3, 8.6.2.9, 8.6.2.10 – updated the algorithms to account for
		$\frac{8.0.2.1}{[[Const]]}$ .
		$\frac{110.12}{10.1.2}, 10.1.3, 12, 12.1, 12.2, 12.5, 12.6, 12.6.1, 12.6.2, 12.6.3, 12.6.4,$
		$\frac{10.1.2}{12.10}$ , 12.15, 12, 12.1, 12.2, 12.3, 12.0, 12.0, 1, 12.0, 2, 12.0, 12.0.4, 12.10, 12.15 - introduced Const statements, lexical scoping of consts and
		function declarations, restricting declarations from use as "pseudo blocks".
		12.0.1 – deleted this section and added 12.1.1 instead.
		$\frac{12.0.1 - \text{deteed this section and added 12.1.1 instead.}}{15.13.2 - \text{the Decimal constructor can no longer be called as a function;}$
		added a clarification that it does not support the internal [[Call]] method.
		<u>15.13.5.17, 15.13.5.20, 15.13.5.30, 15.13.5.31, 15.13.5.35, 15.13.5.41</u>
		<u>made mc an optional argument.</u>
		<u>15.13.5.19 – made roundingMode an optional argument.</u>
		Annex C – newly added.
	1	Added a 'Draft' watermark to main content section (section 4), and 'saved
		date' in the footer of the page.
14.1.1.2000		Regenerated TOC.
<u>14 July 2008</u>	<u>pratapL</u>	<u>4 - updated the Scheme reference to R6R5.</u>
		5.1.4 - fixed reference to Syntactic grammar.
		7.8.4 - clarified NonEscapeCharacter
		7.8.4 - introduced u {} syntax for Unicode escape sequences.
		<u>15.1.2.3 – fixed reference to StrDecimalLiteral.</u>
		<u>15.2.3.2 through 15.2.3.14 - changed first step to throw a TypeError</u>
	1	exception if the first parameter was not of type Object.
		15.2.3.15 - introduced Object.keys static method.
		15.3.2.1 - adding the "name" and "parameters" properties in the Function
		Constructor algorithm (steps 17, 18).
		15.3.5.4 - introduced the "name" property.
	1	15.3.5.5 - introduced the "parameters" property.
		15.5.4.21 - introduced String.prototype.toJSON.
		15.6.4.4 - introduced Boolean.prototype.toJSON.

15.7.4.8 introduced Number, prototype, toJSON.         A.1 added NonEscapeCharacter, and productions for u [ ] to the lexical grammar.         15. July 2008       pratapi.         8.6.2 changed -> to -> in internal properties table.         8.6.2 added check for "readonly" accessor properties to [[CanPut]].         10.1.2 removed the ability to include UseSubsetDirective in the code of a function body passed as a string to the Function constructor.         10.2.4 new section.         12.1 various tweaks to match changes to section 10.         12.6.4 made for-in ignore expressions whose values are either null or undefined rather than throwing a TypeError.         13.1. + Update catch semantics to match changes to sections 10 and 12.1.         15.2.3.2 moved getOwnPropertix to 15.2.3.4.         15.2.3.3 alog getOwnProperties method.         15.2.3.4 eliminated getOwnProperties method.         15.2.3.5 corrected algorithm to correctly deal with shadowed inherited property descriptor.         15.2.3.5 sorrected algorithm to correctly deal with shadowed inherited property descriptor.         15.2.3.5 eliminated method getProperties, replaced with getOwnPropertyNames.         15.2.3.4 moved getPrototypeOf to 15.2.3.2.         15.2.3.5 alog mammari an appendix with that in 14.         Throughout most in section 10. changed the term "variable object" to "environment binding instantiations".         Maior overhaul of section 10 to better accomodate			
Is July 2008         pratapl.         8.6.2 - changed -> to -> in internal properties table.           8.6.2 - added check for "readonly" accessor properties to [[CanPut]].         10.1.2 - removed the ability to include UseSubsetDirective in the code of a function body passed as a string to the Function constructor.           10.2.4 - new section.         12.1 - various tweaks to match changes to section 10.           12.6 - made for-in ignore expressions Mose values are either null or undefined rather than throwing a TypeError.         12.1.4: update catch semantics to match changes to sections 10 and 12.1.           15.2.3.2 - moved getPomperty to 15.2.3.4.         15.2.3.4: eliminated getOwnProperties method.           15.2.3.4 - eliminated getOwnProperties method.         15.2.3.4: orded not string that implicit string properties.           corresponding to character positions are not included in the returned properties.         15.2.3.5: orderected algorithm to correctly deal with shadowed inherited properties.           15.2.3.5 - corrected algorithm to correctly deal with shadowed inherited properties.         15.2.3.2: orderected algorithm to object.create.           15.2.3.5 - eliminated method getProperties, replaced with getOwnPropertyNames.         15.2.3.2: also - constrated optional second argument.           15.2.3.1 - instrated optional second argument to Object.create.         15.2.3.1: alword property and the term "variable object" to. "environment object" and the term "variable			
15 July 2008       pratapL       8.6.2.3 - added check for "readonly" accessor properties to [[CanPut]].         10.1.2 removed the ability to include UseSubsetDirective in the code of a function body passed as a string to the Function constructor.         10.2.4 - new section.       12.1 various tweaks to match changes to section 10.         12.1 various tweaks to match changes to section 10.       12.6.4 - made for-in ignore expressions whose values are either null or undefined rather than throwing a TypeError.         12.1.4 - update catch semantics to match changes to sections 10 and 12.1.       15.2.3.3 - moved getOrenty to 15.2.3.4.         15.2.3.4 - eliminated getOwnProperties method.       15.2.3.4 - eliminated getOwnProperties method.         15.2.3.5 - corrected algorithm to correctly deal with shadowed inherited properties.       15.2.3.5 - corrected algorithm to correctly deal with shadowed inherited properties.         15.2.3.5 - reinstated optional second argument.       15.2.3.4 - liminated method getProperties. replaced with getOwnProperty descriptor.         15.2.3.5 - some rected algorithm to correctly deal with shadowed inherited properties.       15.2.3.2 - reinstated optional second argument to Object create.         15.2.3.5 - some regram grammari in appendix with that in 14.       15.2.3.2 - more getPrototypeOf to 15.2.3.2.         15.2.3.2 - through 15.2.3.13 - defined a length property for the function. A.5 - sync Program grammari in appendix with that in 14.         Throughout most in section 10: changed the term "variable object" to "environment binding instantitations". <td></td> <td></td> <td></td>			
8.6.2.3 - added check for "readonly" accessor properties to I[CanPut]].         10.1.2 - removed the ability to include UseSubsetDirective in the code of a function body passed as a string to the Function constructor.         10.2.4 - new section.         12.1 - various tweaks to match changes to section 10.         12.6.4 - made for-in ignore expressions whose values are either null or undefined rather than throwing a TypeError.         12.1.4 - update catch semantics to match changes to sections 10 and 12.1.         15.2.3.3 - moved getProperty to 15.2.3.3.         15.2.3.4 - eliminated getOwnProperties method.         15.2.3.4 - eliminated getOwnProperties method.         15.2.3.5 - corrected algorithm to correctly deal with shadowed inherited property descriptor.         15.2.3.5 - corrected algorithm to correctly deal with shadowed inherited property descriptor.         15.2.3.5 - eliminated method getProperties, replaced with getOwnPropertyNames.         15.2.3.5 - eliminated method getProperties, replaced with getOwnPropertyNames.         15.2.3.2 through 15.2.3.13 - defined a length property for the function.         A.5 - sync Program grammar in appendix with that in 14.         Throughout most in section 10 to better accomodate block scoped consts and function declarations.         4 Aug 2008       pratapl.         Incorporated the following based on the Oslo review:         4 - updated the Scheme reference to the IEEE standard.         7.8.4. A.1 - restored orizinal definition			
4. Aug 2008       pratept         5. 2. 3 sourced the following based on the Oslo review:         4. Aug 2008       pratept         4. Aug 2008       pratept         5. 2.3.1       record or for proceed the following based on the Oslo review:         4. Aug 2008       pratept         5. 2.3.1.       review of section 10 to Section 2000 review;         4. Aug 2008       pratept         5. Corrected the following based on the Oslo review;         4. Aug 2008       pratept         1. Section 2. Section 2	<u>15 July 2008</u>	<u>pratapL</u>	<u>8.6.2 - changed <math>\rightarrow</math> to <math>\rightarrow</math> in internal properties table.</u>
4 Aug 2008       pratapl.         4 Aug 2008       pratapl.         1 Aug 2008 <td></td> <td></td> <td></td>			
4 Aug 2008       pratepl         7.8.4.1.       restored reference to the IEEE standard, 7.8.4.1 reverted the addition of u { UnicodeHexEscapeSequence }1, the UnicodeHexEscapeSequence product to the Section 10 in S			
4 Aug 2008       pratapl.         4 Aug 2008       pratapl.         1 Biological aug and the following based on the Oslo review:         4 - updated the Scheme reference to the IEEE standard.         7.8.4.A.1 - reverted the addition of NonEscapeCharacter.         7.8.4.A.1 - reverted the reference to the IEEE standard.         7.8.4.A.1 - reverted the addition of NonEscapeCharacter.         7.8.4.A.1 - revered the addition of NonEscapeCharacter.			
4. Aug 2008       pratapl.         4. Aug 2008       pratapl.         12.6.4 - made for-in ignore expressions whose values are either null or undefined rather than throwing a TypeError.       12.1.         12.1. update catch semantics to match changes to sections 10 and 12.1.       15.2.3.2.         15.2.3.3 - moved getOvnProperty to 15.2.3.3.       15.2.3.4.         15.2.3.4 - eliminated getOwnProperties method.       15.2.3.4.         15.2.3.5 - added not stating that implicit string properties, corresponding to character positions are not included in the returned property descriptor.       15.2.3.5.         15.2.3.5 - corrected algorithm to correctly deal with shadowed inherited property descriptor.       15.2.3.5.         15.2.3.5 - corrected algorithm to correctly deal with shadowed inherited property. descriptor.       15.2.3.2.         15.2.3.5 - liminated method getProperties, replaced with getOwnPropertyNames.       15.2.3.2.         15.2.3.14 - moved getPrototypeOf to 15.2.3.2.       15.2.3.2.         15.2.3.2. through 15.2.3.13 - defined a length property for the function.       A.5 synce Program grammar in appendix with that in 14.         Throughout most in section 10: changed the term "variable object" to "environment binding instantiations".       Major overhaul of section 10 to better accomodate block scoped consts and function declarations.         4. Aug 2008       pratapl.       Incorporated the following based on the Oslo review:         4. oupdated the Scheme referenc			
4 Aug 2008       pratapl.         4 Aug 2008       pratapl.         1 Aug 2008       pratapl.         1 Aug 2008       pratapl.         1 Aug 2008       pratapl.         1 Incorporated the following based on the calor of the gellowing to be better accomodate block scoped consts and event of the calor of t			12.1 - various tweaks to match changes to section 10.
<ul> <li>12.14 - update catch semantics to match changes to sections 10 and 12.1. 15.2.3.2 - moved get0wnProperty to 15.2.3.3. 15.2.3.4 - eliminated get0wnProperty to 15.2.3.4. 15.2.3.4 - eliminated get0wnProperties method. 15.2.3.4 - joint character positions are not included in the returned property descriptor. 15.2.3.5 - corrected algorithm to correctly deal with shadowed inherited properties. 15.2.3.5 - eliminated method getProperties, replaced with get0wnPropertyNames. 15.2.3.9 - reinstated optional second argument. 15.2.3.9 - reinstated optional second argument. 15.2.3.14 - moved getPrototypeOf to 15.2.3.2. 15.2.3.2 through 15.2.3.13 - defined a length property for the function. A.5 - sync Program grammar in appendix with that in 14. Throughout most in section 10: changed the term "variable object" to "environment object" and the term "variable instantiation" to "environment binding instantiations". Major overhaul of section 10 to better accomodate block scoped consts and function declarations.</li> <li>4.Aug 2008 pratapL Incorporated the following based on the Oslo review: 4 - updated the Scheme reference to the IEEE standard. 7.8.4. A.1 - reverted the addition of u { UnicodeHexEscapeSequence }, the UnicodeHexEscapeSequence production, and the elaboration on its CV. 7.2-7.3. A.1 - restored <ls> and <ps> as line termination characters. Made <cr><lf> a line terminator. 7.8.4. A.1 - restored original definition of NonEscapeCharacter. 7.8.4. C.1 - changed term "procedural property" to "accessor property", removed stray mention of [[Identity]]. 8.6.2.1 - changed term improcedural property to "accessor property", removed stray mention of [[Identity]]. 8.6.2.1 - changed term improcedural property to be 10.1.2.1.</lf></cr></ps></ls></li> </ul>			
4 Aug 2008       pratapL         4 Aug 2008       pratapL         16 Aug 2008       pratapL         17 Aug 2008       pratapL         18 Aug 2008       pratapL         19 Aug 2008       pratapL         10 Aug 2008			
4 Aug 2008       pratapl.         4 Aug 2008       pratapl.         1 S.2.3.4 - climinated reference to the IEEE standard.         1.5.2.3.4 - climinated method getProperties, replaced with statistictions.         1.5.2.3.5 - corrected algorithm to correctly deal with shadowed inherited properties.         1.5.2.3.5 - corrected algorithm to correctly deal with shadowed inherited properties.         1.5.2.3.5 - corrected algorithm to correctly deal with shadowed inherited properties.         1.5.2.3.5 - corrected algorithm to correctly deal with shadowed inherited properties.         1.5.2.3.5 - climinated method getProperties, replaced with getOwnPropertyNames.         1.5.2.3.8 - changed name of second argument.         1.5.2.3.9 - reinstated optional second argument to Object.create.         1.5.2.3.2 through 15.2.3.13 - defined a length property for the function.         A.5 - sync Program grammar in appendix with that in 14.         Throughout most in section 10: changed the term "variable object" to "environment object" and the term "variable instantiation" to "environment binding instantiations".         Maior overhaul of section 10 to better accomodate block scoped consts and function declarations.         4 - updated the Scheme reference to the IEEE standard.         7.8.4, A.1 - reverted the addition of u { UnicodeHexEscapeSequence }, the UnicodeHexEscapeSequence production, and the claboration on its CV.         7.2.7.3, A.1 - restored original definition of NonEscapeCharacter.         7.8.4, A			
4. Aug 2008       pratapl.         4. Aug 2008       pratapl.         1. Incorporated the following based on the Oslo review:         4. Aug 2008       pratapl.         1. Incorporated the following based on the Oslo review:         4. Aug 2008       pratapl.         1. Incorporated the following based on the Oslo review:         4. Aug 2008       pratapl.         1. Incorporated the following based on the Oslo review:         2 august of the following based on the Oslo review:         3 august of the following based on the Oslo review:         4. Aug 2008       pratapl.         1. Incorporated the following based on the Oslo review:         3 august of the following based on the Oslo review:         4 updated the Scheme reference to the IEEE standard.         7.2-7.3, A. 1 - reverted the addition of u { UnicodeHexEscapeSequence }, the UnicodeHexEscapeSequence }, the UnicodeHexEscapeSequence }, the UnicodeHexEscapeSequence review:         3 august of inpart of invalid RegExp literals.         8.6.2 - changed term 'procedural property' to "accessor property", removed stray mention of [[Identity]].         8.6.2 - changed term 'procedural property' to "accessor property", removed stray mention of [[Identity]].         8.6.2 - inparted references to Result(4) to Result(5).         8.6.2.10 - removed redundant call to [[GetOwnProperty]](O, P) in step 5.         10.1.2.3 - updated t			
4 Aug 2008       pratapL         Incorporated the following based on the Oslo review;         4 Aug 2008       pratapL         Incorporated the following based on the Oslo review;         4 Aug 2008       pratapL         Incorporated the following based on the Oslo review;         4 - updated the Scheme reference to the IEEE standard.         7.8.4.A.1 - restored <ls <ps="" and=""> as line terminator.         7.8.4.A.1 - restored <ls <ps="" and=""> as line termination of solo review;         4 - updated the Scheme reference to the IEEE standard.         7.8.4.A.1 - restored <ls> and <ps> as line termination restored regulation of solo review;         8.6.2changed terminator.         7.8.4.A.1 - restored virginal definition of NonEscapeCharacter.         7.8.4.A.1 - re</ps></ls></ls></ls>			
4 Aug 2008       pratapL         Incorported the Scheme reference to the IEEE standard.         7.8.4, A.1 - restored the Solid references to Result(4) to Result(5).         8.6.2 - changed term iprocedural property it as some reference in the reference in thereference in the re			
4 Aug 2008       pratapL         4 Aug 2008       pratapL         1 Incorporated the Scheme reference to the IEEE standard. 7.8.4, A.1 - restored original definition of NonEscapeSequence }, the UnicodeHexEscapeSequence construction of NonEscapeCharacter. 7.8.5.2.3.1.1 - removed references to Result(4) to Result(5). 8.6.2.1 changed references to Result(4) to Result(5). 8.6.2.1.0 - changed the icross number to icross number of solo property.			
4 Aug 2008       pratapL         Incorporated the following based on the Oslo review:         4 Aug 2008         pratapL         Incorporated the following based on the Oslo review:         4 Aug 2008         pratapL         Incorporated the following based on the Oslo review:         4 Aug 2008         pratapL         Incorporated the following based on the Oslo review:         4 - updated the Scheme reference to the IEEE standard.         7.8.4, A.1 - reverted the addition of u { UnicodeHexEscapeSequence }, the UnicodeHexEscapeSequence production, and the elaboration on its CV.         7.2-7.3, A.1 - restored original definition of NonEscapeCharacter.         7.8.4, A.1 - restored original definition of NonEscapeCharacter.			
15.2.3.5 - eliminated method getProperties, replaced with getOwnPropertyNames.         15.2.3.8 - changed name of second argument.         15.2.3.9 - reinstated optional second argument to Object.create.         15.2.3.14 - moved getPrototypeOf to 15.2.3.2.         15.2.3.2 through 15.2.3.13 - defined a length property for the function.         A.5 - sync Program grammar in appendix with that in 14. Throughout most in section 10: changed the term "variable object" to "environment object" and the term "variable instantiation" to "environment binding instantiations".         Major overhaul of section 10 to better accomodate block scoped consts and function declarations.         4 Aug 2008       pratapL         Incorporated the following based on the Oslo review:         4 - updated the Scheme reference to the IEEE standard. 7.8.4, A.1 - reverted the addition of u { UnicodeHexEscapeSequence }, the UnicodeHexEscapeSequence production, and the elaboration on its CV. 7.2-7.3, A.1 - restored original definition of NonEscapeCharacter. 7.8.4, A.1 - restored original definition of NonEscapeCharacter. 7.8.4, A.1 - restored original definition of NonEscapeCharacter. 7.8.4, A.1 - restored original definition of NonEscapeCharacter. 7.8.5 - call out scan time reporting of invalid RegExp literals. 8.6.2 - changed term "procedural property" to "accessor property", removed stray mention of [[Identity]]. 8.6.2.10 - removed redundant call to [[GetOwnProperty]][(O, P) in step 5. 10.1.2.3 - updated this class number to be 10.1.2.1.			<u>15.2.3.5</u> - corrected algorithm to correctly deal with shadowed inherited
getOwnPropertyNames.         15.2.3.8 - changed name of second argument.         15.2.3.9 - reinstated optional second argument to Object.create.         15.2.3.14 - moved getPrototypeOf to 15.2.3.2.         15.2.3.2 through 15.2.3.13 - defined a length property for the function.         A.5 - syne Program grammar in appendix with that in 14.         Throughout most in section 10: changed the term "variable object" to "environment object" and the term "variable instantiation" to "environment binding instantiations".         Major overhaul of section 10 to better accomodate block scoped consts and function declarations.         4 Aug 2008       pratapl.         Incorporated the following based on the Oslo review:         4 - updated the Scheme reference to the IEEE standard.         7.8.4, A.1 - reverted the addition of u { UnicodeHexEscapeSequence }, the UnicodeHexEscapeSequence production, and the elaboration on its CV.         7.2-7.3, A.1 - restored original definition of NonEscapeCharacter.         7.8.4, A.1 - restored original definition of NonEscapeCharacter.         7.8.5 - call out scan time reporting of invalid RegExp literals.         8.6.2 - changed term "procedural property" to "accessor property", removed stray mention of [[Identity]].         8.6.2.10 - removed redundant call to [[GetOwnProperty]][(O, P) in step 5. 10.1.2.3 - updated this class number to be 10.1.2.1.			
15.2.3.8 - changed name of second argument.         15.2.3.9 - reinstated optional second argument to Object.create.         15.2.3.14 - moved getPrototypeOf to 15.2.3.2.         15.2.3.2 through 15.2.3.13 - defined a length property for the function.         A.5 - sync Program grammar in appendix with that in 14.         Throughout most in section 10: changed the term "variable object" to "environment object" and the term "variable instantiation" to "environment binding instantiations".         Major overhaul of section 10 to better accomodate block scoped consts and function declarations.         4 Aug 2008       pratapL         Incorporated the following based on the Oslo review:         4 - updated the Scheme reference to the IEEE standard.         7.8.4, A.1 - reverted the addition of u { UnicodeHexEscapeSequence }, the UnicodeHexEscapeSequence production, and the elaboration on its CV.         7.2-7.3, A.1 - restored <ls> and <ps> as line termination characters. Made <cr><lf> a line terminator.         7.8.4, A.1 - restored original definition of NonEscapeCharacter.         7.8.4, A.1 - restored original definition of NonEscapeCharacter.         7.8.5 - call out scan time reporting of invalid RegExp literals.         8.6.2 - changed references to Result(4) to Result(5).         8.6.2.1 - changed references to Result(4) to Result(5).         8.6.2.10 - removed redundant call to [[GetOwnProperty]](O, P) in step 5.         10.1.2.3 - updated this class number to be 10.1.2.1.</lf></cr></ps></ls>			
15.2.3.9 - reinstated optional second argument to Object.create.         15.2.3.14 - moved getPrototypeOf to 15.2.3.2.         15.2.3.2 through 15.2.3.13 - defined a length property for the function.         A.5 - sync Program grammar in appendix with that in 14.         Throughout most in section 10: changed the term "variable object" to "environment object" and the term "variable instantiation" to "environment binding instantiations".         Major overhaul of section 10 to better accomodate block scoped consts and function declarations.         4 Aug 2008       pratapL         Incorporated the following based on the Oslo review:         4 - updated the Scheme reference to the IEEE standard.         7.8.4, A.1 - reverted the addition of u { UnicodeHexEscapeSequence }, the UnicodeHexEscapeSequence production, and the elaboration on its CV.         7.2.7.3, A.1 - restored <ls> and <ps> as line termination characters. Made <cr><lf> a line terminator.         7.8.4, A.1 - restored original definition of NonEscapeCharacter.         7.8.4, A.1 - restored original definition of NonEscapeCharacter.         7.8.5 - call out scan time reporting of invalid RegExp literals.         8.6.2 - changed references to Result(4) to Result(5).         8.6.2.1 - changed references to Result(4) to Result(5).         8.6.2.10 - removed redundant call to [[GetOwnProperty]](O, P) in step 5.         10.1.2.3 - updated this class number to be 10.1.2.1.</lf></cr></ps></ls>			
15.2.3.14 - moved getPrototypeOf to 15.2.3.2.         15.2.3.2 through 15.2.3.13 - defined a length property for the function.         A.5 - sync Program grammar in appendix with that in 14.         Throughout most in section 10: changed the term "variable object" to "environment object" and the term "variable instantiation" to "environment binding instantiations".         Major overhaul of section 10 to better accomodate block scoped consts and function declarations.         4 Aug 2008       pratapL         Incorporated the following based on the Oslo review:         4 - updated the Scheme reference to the IEEE standard.         7.8.4, A.1 - reverted the addition of u { UnicodeHexEscapeSequence }, the UnicodeHexEscapeSequence production, and the elaboration on its CV.         7.2.7.3, A.1 - restored <ls> and <ps> as line termination characters. Made <cr><lf> a line terminator.         7.8.4, A.1 - restored original definition of NonEscapeCharacter.         7.8.4, A.1 - restored original definition of NonEscapeCharacter.         7.8.4, A.1 - restored original definition of NonEscapeCharacter.         7.8.4, C.1 - changed term "procedural property" to "accessor property", removed stray mention of [[Identity]].         8.6.2 - changed references to Result(4) to Result(5).         8.6.2.10 - removed redundant call to [[GetOwnProperty]](O, P) in step 5. 10.1.2.3 - updated this class number to be 10.1.2.1.</lf></cr></ps></ls>			
15.2.3.2 through 15.2.3.13 - defined a length property for the function.         A.5 - sync Program grammar in appendix with that in 14.         Throughout most in section 10: changed the term "variable object" to         "environment object" and the term "variable instantiation" to "environment binding instantiations".         Major overhaul of section 10 to better accomodate block scoped consts and function declarations.         4 Aug 2008       pratapL         Incorporated the following based on the Oslo review:         4 - updated the Scheme reference to the IEEE standard.         7.8.4, A.1 - reverted the addition of u { UnicodeHexEscapeSequence }, the UnicodeHexEscapeSequence production, and the elaboration on its CV.         7.2.7.3, A.1 - restored <ls> and <ps> as line termination characters. Made <cr><lf> a line terminator.         7.8.4, A.1 - restored original definition of NonEscapeCharacter.         7.8.5 - call out scan time reporting of invalid RegExp literals.         8.6.2 - changed references to Result(4) to Result(5).         8.6.2.10 - removed redundant call to [[GetOwnProperty]](O, P) in step 5.         10.1.2.3 - updated this class number to be 10.1.2.1.   <td></td><td></td><td></td></lf></cr></ps></ls>			
A.5 - sync Program grammar in appendix with that in 14. Throughout most in section 10: changed the term "variable object" to "environment object" and the term "variable instantiation" to "environment binding instantiations". Major overhaul of section 10 to better accomodate block scoped consts and function declarations.         4 Aug 2008       pratapL       Incorporated the following based on the Oslo review:         4 - updated the Scheme reference to the IEEE standard. 7.8.4, A.1 - reverted the addition of u { UnicodeHexEscapeSequence }, the UnicodeHexEscapeSequence production, and the elaboration on its CV. 7.2-7.3, A.1 - restored <ls> and <ps> as line termination characters. Made <cr><lf> a line terminator. 7.8.4, A.1 - restored original definition of NonEscapeCharacter. 7.8.5 - call out scan time reporting of invalid RegExp literals. 8.6.2 - changed term "procedural property" to "accessor property", removed stray mention of [[Identity]]. 8.6.2.10 - removed redundant call to [[GetOwnProperty]](O, P) in step 5. 10.1.2.3 - updated this class number to be 10.1.2.1.</lf></cr></ps></ls>			15.2.3.14 - moved getPrototypeOf to 15.2.3.2.
Throughout most in section 10: changed the term "variable object" to "environment object" and the term "variable instantiation" to "environment binding instantiations". Major overhaul of section 10 to better accomodate block scoped consts and function declarations.         4 Aug 2008       pratapL       Incorporated the following based on the Oslo review:         4 - updated the Scheme reference to the IEEE standard. 7.8.4, A.1 - reverted the addition of u { UnicodeHexEscapeSequence }, the UnicodeHexEscapeSequence production, and the elaboration on its CV. 7.2-7.3, A.1 - restored <ls> and <ps> as line termination characters. Made <cr><lf> a line terminator. 7.8.4, A.1 - restored original definition of NonEscapeCharacter. 7.8.4, A.1 - restored original definition of NonEscapeCharacter. 7.8.5 - call out scan time reporting of invalid RegExp literals. 8.6.2 - changed references to Result(4) to Result(5). 8.6.2.10 - removed redundant call to [[GetOwnProperty]](O, P) in step 5. 10.1.2.3 - updated this class number to be 10.1.2.1.</lf></cr></ps></ls>			
"environment object" and the term "variable instantiation" to "environment binding instantiations". Major overhaul of section 10 to better accomodate block scoped consts and function declarations.         4 Aug 2008       pratapL       Incorporated the following based on the Oslo review:         4 - updated the Scheme reference to the IEEE standard. 7.8.4, A.1 - reverted the addition of u { UnicodeHexEscapeSequence }, the UnicodeHexEscapeSequence production, and the elaboration on its CV. 7.2-7.3, A.1 - restored <ls> and <ps> as line termination characters. Made <cr><lf> a line terminator. 7.8.4, A.1 - restored original definition of NonEscapeCharacter. 7.8.4, A.1 - restored original definition of NonEscapeCharacter. 7.8.5 - call out scan time reporting of invalid RegExp literals. 8.6.2 - changed term "procedural property" to "accessor property", removed stray mention of [[Identity]]. 8.6.2.1 - changed references to Result(4) to Result(5). 8.6.2.10 - removed redundant call to [[GetOwnProperty]](O, P) in step 5. 10.1.2.3 - updated this class number to be 10.1.2.1.</lf></cr></ps></ls>			
binding instantiations".         Major overhaul of section 10 to better accomodate block scoped consts and function declarations.         4 Aug 2008       pratapL         Incorporated the following based on the Oslo review:         4 - updated the Scheme reference to the IEEE standard.         7.8.4, A.1 - reverted the addition of u { UnicodeHexEscapeSequence }, the UnicodeHexEscapeSequence production, and the elaboration on its CV.         7.2-7.3, A.1 - restored <ls> and <ps> as line termination characters. Made <cr><lf> a line terminator.         7.8.4, A.1 - restored original definition of NonEscapeCharacter.         7.8.5 - call out scan time reporting of invalid RegExp literals.         8.6.2 - changed references to Result(4) to Result(5).         8.6.2.1 - changed references to Result(4) to Result(5).         8.6.2.10 - removed redundant call to [[GetOwnProperty]](O, P) in step 5.         10.1.2.3 - updated this class number to be 10.1.2.1.</lf></cr></ps></ls>			
Major overhaul of section 10 to better accomodate block scoped consts and function declarations.         4 Aug 2008       pratapL         Incorporated the following based on the Oslo review:         4 - updated the Scheme reference to the IEEE standard.         7.8.4, A.1 - reverted the addition of u { UnicodeHexEscapeSequence }, the UnicodeHexEscapeSequence production, and the elaboration on its CV.         7.2-7.3, A.1 - restored <ls> and <ps> as line termination characters. Made <cr><lf> a line terminator.         7.8.4, A.1 - restored original definition of NonEscapeCharacter.         7.8.4, C.1 - restored original definition of NonEscapeCharacter.         7.8.4, A.1 - restored original definition of NonEscapeCharacter.         8.6.2 - changed term "procedural property" to "accessor property", removed stray mention of [[Identity]].         8.6.2.1 - changed references to Result(4) to Result(5).         8.6.2.10 - removed redundant call to [[GetOwnProperty]](O, P) in step 5.         10.1.2.3 - updated this class number to be 10.1.2.1.</lf></cr></ps></ls>			
4 Aug 2008       pratapL       Incorporated the following based on the Oslo review:         4 - updated the Scheme reference to the IEEE standard.         7.8.4, A.1 - reverted the addition of u { UnicodeHexEscapeSequence }, the         UnicodeHexEscapeSequence production, and the elaboration on its CV.         7.2.7.3, A.1 - restored <ls> and <ps> as line termination characters. Made         <cr><lf> a line terminator.         7.8.4, A.1 - restored original definition of NonEscapeCharacter.         8.6.2 - changed term "procedural property" to "accessor property", removed stray mention of [[Identity]].         8.6.2.1 - changed references to Result(4) to Result(5).         8.6.2.10 - removed redundant call to [[GetOwnProperty]](O, P) in step 5.         10.1.2.3 - updated this class number to be 10.1.2.1.</lf></cr></ps></ls>			
<ul> <li>4 - updated the Scheme reference to the IEEE standard.</li> <li>7.8.4, A.1 - reverted the addition of u { UnicodeHexEscapeSequence }, the UnicodeHexEscapeSequence production, and the elaboration on its CV.</li> <li>7.2.7.3, A.1 - restored <ls> and <ps> as line termination characters. Made <cr><lf> a line terminator.</lf></cr></ps></ls></li> <li>7.8.4, A.1 - restored original definition of NonEscapeCharacter.</li> <li>7.8.5 - call out scan time reporting of invalid RegExp literals.</li> <li>8.6.2 - changed term "procedural property" to "accessor property", removed stray mention of [[Identity]].</li> <li>8.6.2.1 - changed references to Result(4) to Result(5).</li> <li>8.6.2.10 - removed redundant call to [[GetOwnProperty]](O, P) in step 5.</li> <li>10.1.2.3 - updated this class number to be 10.1.2.1.</li> </ul>			function declarations.
<ul> <li>7.8.4, A.1 - reverted the addition of u { UnicodeHexEscapeSequence }, the UnicodeHexEscapeSequence production, and the elaboration on its CV.</li> <li>7.2-7.3, A.1 - restored <ls> and <ps> as line termination characters. Made &lt;<u>CR&gt;<lf> a line terminator</lf></u>.</ps></ls></li> <li>7.8.4, A.1 - restored original definition of NonEscapeCharacter.</li> <li>7.8 5 - call out scan time reporting of invalid RegExp literals.</li> <li>8.6.2 - changed term "procedural property" to "accessor property", removed stray mention of [[Identity]].</li> <li>8.6.2.1 - changed references to Result(4) to Result(5).</li> <li>8.6.2.10 - removed redundant call to [[GetOwnProperty]](O, P) in step 5.</li> <li>10.1.2.3 - updated this class number to be 10.1.2.1.</li> </ul>	<u>4 Aug 2008</u>	<u>pratapL</u>	Incorporated the following based on the Oslo review:
<ul> <li>7.8.4, A.1 - reverted the addition of u { UnicodeHexEscapeSequence }, the UnicodeHexEscapeSequence production, and the elaboration on its CV.</li> <li>7.2-7.3, A.1 - restored <ls> and <ps> as line termination characters. Made &lt;<u>CR&gt;<lf> a line terminator</lf></u>.</ps></ls></li> <li>7.8.4, A.1 - restored original definition of NonEscapeCharacter.</li> <li>7.8 5 - call out scan time reporting of invalid RegExp literals.</li> <li>8.6.2 - changed term "procedural property" to "accessor property", removed stray mention of [[Identity]].</li> <li>8.6.2.1 - changed references to Result(4) to Result(5).</li> <li>8.6.2.10 - removed redundant call to [[GetOwnProperty]](O, P) in step 5.</li> <li>10.1.2.3 - updated this class number to be 10.1.2.1.</li> </ul>			4 - undated the Scheme reference to the IEEE standard
UnicodeHexEscapeSequence production, and the elaboration on its CV. 7.2-7.3, A.1 - restored <ls> and <ps> as line termination characters. Made <cr><lf> a line terminator. 7.8.4, A.1 - restored original definition of NonEscapeCharacter. 7.8.5 - call out scan time reporting of invalid RegExp literals. 8.6.2 - changed term "procedural property" to "accessor property", removed stray mention of [[Identity]]. 8.6.2.1 - changed references to Result(4) to Result(5). 8.6.2.10 - removed redundant call to [[GetOwnProperty]](O, P) in step 5. 10.1.2.3 - updated this class number to be 10.1.2.1.</lf></cr></ps></ls>			
<ul> <li>7.2-7.3, A.1 - restored <ls> and <ps> as line termination characters. Made <cr><lf> a line terminator.</lf></cr></ps></ls></li> <li>7.8.4, A.1 - restored original definition of NonEscapeCharacter.</li> <li>7.8 5 - call out scan time reporting of invalid RegExp literals.</li> <li>8.6.2 - changed term "procedural property" to "accessor property", removed stray mention of [[Identity]].</li> <li>8.6.2.1 - changed references to Result(4) to Result(5).</li> <li>8.6.2.10 - removed redundant call to [[GetOwnProperty]](O, P) in step 5.</li> <li>10.1.2.3 - updated this class number to be 10.1.2.1.</li> </ul>			
<ul> <li>7.8.4, A.1 - restored original definition of NonEscapeCharacter.</li> <li>7.8 5 - call out scan time reporting of invalid RegExp literals.</li> <li>8.6.2 - changed term "procedural property" to "accessor property", removed stray mention of [[Identity]].</li> <li>8.6.2.1 - changed references to Result(4) to Result(5).</li> <li>8.6.2.10 - removed redundant call to [[GetOwnProperty]](O, P) in step 5.</li> <li>10.1.2.3 - updated this class number to be 10.1.2.1.</li> </ul>			7.2-7.3, A.1 - restored <ls> and <ps> as line termination characters. Made</ps></ls>
<ul> <li>7.8 5 - call out scan time reporting of invalid RegExp literals.</li> <li>8.6.2 - changed term "procedural property" to "accessor property", removed stray mention of [[Identity]].</li> <li>8.6.2.1 - changed references to Result(4) to Result(5).</li> <li>8.6.2.10 - removed redundant call to [[GetOwnProperty]](O, P) in step 5.</li> <li>10.1.2.3 - updated this class number to be 10.1.2.1.</li> </ul>			< <u>CR&gt;<lf> a line terminator.</lf></u>
<ul> <li><u>8.6.2 - changed term "procedural property" to "accessor property", removed stray mention of [[Identity]].</u></li> <li><u>8.6.2.1 - changed references to Result(4) to Result(5).</u></li> <li><u>8.6.2.10 - removed redundant call to [[GetOwnProperty]](O, P) in step 5.</u></li> <li><u>10.1.2.3 - updated this class number to be 10.1.2.1.</u></li> </ul>			7.8.4, A.1 - restored original definition of NonEscapeCharacter.
stray mention of [[Identity]]. 8.6.2.1 - changed references to Result(4) to Result(5). 8.6.2.10 - removed redundant call to [[GetOwnProperty]](O, P) in step 5. 10.1.2.3 - updated this class number to be 10.1.2.1.			
8.6.2.1 - changed references to Result(4) to Result(5). 8.6.2.10 - removed redundant call to [[GetOwnProperty]](O, P) in step 5. 10.1.2.3 - updated this class number to be 10.1.2.1.			
8.6.2.10 - removed redundant call to [[GetOwnProperty]](O, P) in step 5. 10.1.2.3 - updated this class number to be 10.1.2.1.			
10.1.2.3 - updated this class number to be $10.1.2.1$ .			8.6.2.1 - changed references to Result(4) to Result(5).
15.5.4.21, 15.6.4.4, 15.7.4.8 - added KeV as a parameter to the to 18UN			
functions.			
<u>15.12.2</u> - updated step 5.b.i to call V.toJSON(KEY); updated step 5.c.i to			
<u>call replacer.call(object, KEY, V).</u>			
8.6.2.4 - corrected and refactored algorithm.			8.6.2.4 - corrected and refactored algorithm
$\frac{0.0.2.7}{8}$ = made any attribute change to a "flexible" data property acceptable			8.6.2.9 - made any attribute change to a "flexible" data property acceptable.
8.10.1 - inlined IsValidDescriptor into ToPropertyDescriptor. Removed			8.10.1 - inlined IsValidDescriptor into ToPropertyDescriptor Removed
			other references and deleted definion causing renumber of other definitions.
			8.10.5 - (FromPropertyDescriptor) changed undefined arg result and deleted
bogus step 8.			bogus step 8.
8.10.6 - (ToPropertyDescriptor) corrections in steps 1 and 9b.			

214

		15.5.3.3 - reverted the addition of String.uniqueIdentifier.
		15.2.3.4 - renamed Object.getProperty to Object.getPropertyDescriptor.
		15.2.3.11, 15.2.3.13 renamed Object.const to Object.freeze and
		Object.isConst to Object.isFrozen.
		15.2.3.12, 15.2.3.15 Added Object.nonExtensible and Object.isExtensible
		functions.
		11.6.1, 11.6.2 - incorporated changes to the Addition and Subtraction
		operators to handle Decimal.
11 Aug 2008	pratapL	11.3.1, 11.3.2, 11.4.4, 11.4.5, 11.4.6, 11.4.7, 11.5, 11.8.1, 11.8.2, 11.8.3,
<u>11 Mug 2000</u>	pratapin	11.8.4 - incorporated changes to introduce support for Decimal.
		<u>11.0.1 Interpolated enanges to introduce support for Deennal.</u>
		15.2.3.2 - deleted Object.getOwnProperty; renumbered the remaining
		sections under 15.2.3.
		15.2.3.3 - renamed Object.getPropertyDescriptor to
		Object.getOwnPropertyDescriptor.
		15.2.3.11 - renamed Object.nonExtensible to Object.preventExtensions.
18 Aug 2008	<u>pratapL</u>	11.3.1, 11.3.2, 11.4.4, 11.4.5, 11.4.6, 11.4.7, 11.5, 11.6.1, 11.6.2, 11.8.1,
		11.8.2, 11.8.3, 11.8.4, 11.8.5, 11.9.3 - incorporated changes to these
		operators' support for Decimal to use the (yet to be defined) Form() and
		ToDouble() "specification helper functions".
<u>01 Sep 2008</u>	<u>pratapL</u>	<u>11.1.5 – Fixed a typo in the step 4 of the algorithms for get/set property</u>
		name.
		<u>11.3.1, 11.3.2, 11.4.4, 11.4.5, 11.4.6, 11.4.7, 11.5, 11.6.1, 11.6.2, 11.8.1,</u> 11.8.2, 11.8.3, 11.8.4, 11.8.5, 11.9.3, and 11.9.6 - incorporated Decimal
		related changes; these revert the introduction of the Form() and ToDouble()
		specification helper functions, and introduces calls to instanceof and
		Decimal functions. Handling of NaNs in comparisons has been changed to
		make the result more consistent with ES3.
		Renamed the [[Flexible]] attribute to [[Configurable]] and updated all
		references to it.
22 Sep 2008	pratapL	Decimal is now a primitive, with a wrapper.
		4.3.30, 4.3.31, 4.3.32 - added new sections for Decimal.
		4.3.2, 9.9, 9.10, 11.3.1, 11.3.2, 11.4.3, 11.4.4, 11.4.5, 11.4.6, 11.4.7, 11.5,
		11.6.1, 11.6.2, 11.8.1, 11.8.2, 11.8.3, 11.8.4, 11.9.3, 11.9.6, 15.1.2.4,
		<u>15.1.2.5, 15.13.2 - updated all relevant operators.</u>
		<u>15.13.4.1 - deleted Decimal.valueOf()</u>
		<u>15.13.4.2, through 15.13.4.9 – introduced new statics on Decimal</u>
		15.13.5.14, 15.13.5.15 – introduced Infinity and NaN on Decimal
		15.13.5.16 through 15.13.5.43 - deleted these functions.
		7.9.1.1 - introduced restriction in cautious subset for automatic semicolon
		insertion that results in dead code to detect a SyntaxError.
		insertion that results in dead code to detect a SyntaxEnor.
		8.10.5 - minor correction of spelling mistake (DescObj changesd to Desc).
		15.3.4.5 - incorporated algorithmic steps for Function.prototype.bind
		15.9.4.4 - introduced Date.now()
		<u>15.12.1 - introduced restriction in JSON.parse that key strings within an</u>
		object must be unique.
		C(1,1) undeted restriction (1) according to $7,0,1,1$ , added restrictions (15)
		<u>C.1.1 - updated restriction (1) according to 7.9.1.1; added restrictions (15)</u>
		<u>and (16).</u>

216

<u>13 Oct 2008</u>	<u>pratapL</u>	<u>4 - corrected minor spelling.</u>
		<u>4.3.3, 4.3.24, 4.3.25, 4.3.28, 4.3.30 - added clarifications in the definitions</u>
		of Function, Property, Own Property, andBuilt-in Method.
		5.2 - added illustrative numbering for the algorithm steps. 7.1 - corrected minor spelling.
		<u>8.6.1 - Table 1; removed [[Const]]. Simplified description for [[Writable]].</u>
		Table 3: removed [[Const]]. Made default values for [[Writable]],
		[[Enumerable]] and [[Configurable]] false.
		8.6.2 - restored original text that said that the description of the internal
		properties was for "native" ECMAcript objects. Updated second column
		header to be "Value Domain", and updated second column for every internal
		property.
		8.6.2.1 - corrected step numbering in steps 5, 7.
		8.6.2.3 - updated the algorithm in steps 2, 7, and added a clarifyinh note.
		8.6.2.8 - updated the algorithm introducing steps 2 through 8.
		8.6.2.9, 8.6.2.10 - updated the algorithms removing all mention of [[Const]].
		8.7 - restored original text on the non-provision within the spec for functions
		(built-in, and user defined) returning a reference.
		<u>8.10 - clarifications regarding absent fields, and object literal syntax for</u>
		Property Descriptors.
		8.10.1, 8.10.2, 8.10.3 - updated the algorithms to account for absent fields. 8.10.4 - updated algorithm removing the checks for "Unspecified".
		8.10.5 - updated algorithm removing the checks for "Unspecified", and
		corrected step numbering in steps 13d, 15, 15d.
		9.10 - clarified the result of IsCallable on Object.
		10.1.2 - clarified exclusions for "lexical block code".
		10.1.2.1 - added to the classification of "unrestricted" code.
		10.2 - clarified that a thrown exception may exit one or more execution
		contexts.
		<u>11.1.1.1 - Removed this section.</u>
		11.3.1.1 - corrected step numbers that need to be replaced, and provided the
		new steps.
		<u>11.9.3 - corrected step numbering in step 1, and changed to an 'or' condition</u>
		in step 4. 11.13.1.1 - clarified restriction on assigning to implicit global variables, and
		corrected the step number that needs to be replaced.
		12.1 - corrected minor spelling.
		12.2 - clarified interaction between Block and VariableDeclaration, fixed
		step 4 in the production VariableDeclaration : Identifier Initialiser.
		12.6.4 - corrected steps 6, 8 in the first algorithm, and step 9 in the second
		algorithm.
		12.6.4.1 - corrected the replacement steps mentioning the right Results.
		12.10.1 - made the syntax error to be mandatory.
		<u>12.15 - clarified semantics around access to consts.</u>
		13.2 - replaced mention of "properties" with "parameters".
		<u>14 - updated "use subset" to "use strict"</u>
		<u>15.2.3.15 - corrected step numbering for the algorithm.</u>
		15.3.5.2 - updated [[Enumerable]] to be false.
		<u>15.3.5.5 - removed this section (it was about "parameters").</u> 15.4.3.2 - clarified definition of isArray.
		<u>15.10.7.5 - updated [[Writable]] to be true.</u>
		<u>15.12.1 - corrected step 2 to mention T instead of I.</u>
20 Oct 2008	pratapL	The "cautious" subset is now "strict" mode.
20 000 2000	PranpD	4, 4.2.2, 10.1.3.1, 10.1.6.1, 10.1.8.1, 10.2.2.1, 11.3.1.1, 11.4.1.1, 11.13.1.1,
		12.1.1, 12.10.1, 15.1.2.1.1, C.1.1 - renamed "cautious" to "strict"
		7.9.1.1 - removed this section (this was related to semicolon insertion in
		strict mode.
		<u>10.1.6.1, 10.1.8.1, 10.2.2.1, 11.3.1.1, 11.3.2.1, 11.4.1.1, 11.4.4.1, 11.4.5.1,</u>

		<u>11.13.1.1, 11.13.2.1, 12.1.1, 12.6.4.1, 12.10.1, 15.1.2.1.1 - removed</u>
		"cautious" from the section heading.
		C.1 - replaced "cautious" with "strict" in the section heading.
		C.1.1 - deleted the first exclusion (this was related to semicolon insertion in
		strict mode.
		14 - Updated the productions for UseSubsetDirective
		15.2.3.6 - removed this section (this was about Object.clone), and
		renumbered subsequent sections.
		<u>15.5.4.21, 15.6.4.4, 15.7.4.8, 15.9.5.44</u> - specified the toJSON methods using
		pseudo-code.
		<u>15.12.1 - Updated the note with behaviour in the case of duplicate key</u>
		strings; duplicate key strings are now permitted.
		15.2.3.2 through 15.2.3.14, 15.3.4.5, 15.4.4.14 through 15.4.4.22 - removed
		redundant specification of the value of the length property for these methods
		on the native objects. It is already specified in section 15.
		15.4.4.22 - change reduceright to reduceRight.
27 Oct 2008	pratapL	8.6.2.9 - removed an unnecessary reference in step 6, fixed minor typos in
27 001 2000	pratapis	steps 9.b.i and 9.c.1.
		11.2.3 - swapped the order for steps 2, 3, and updated references to these
		step numbers in the rest of the algorithm; with this, the value of the
		MemberExpression will determine what function gets called even before the
		Arguments have been evaluated (and potentially caused side effects).
		12.1 - deleted NOTE 1.
		12.2 - clarified scoping for variable statements occurring inside a
		FunctionExpression.
		12.6.4 - removed the initial part of the second last paragraph that talked about
		the mechanics and order of enumeration of properties being implementation
		dependent. Added a clarification that newly added properties during
		enumeration are not visited in the active enumeration.
		15.3.4 - clarified the "initial" value of Function.prototype's [[Extensible]]
		property.
		Removed all "this" coercion:
		15.3.4.3, 15.3.4.4 – both apply and call will no longer attempt to coerce
		"this" to an object, or to the global object.
		15.4.4.16 through 15.4.4.20 - the "this" parameter, if it is passed in, is used
		as-is to invoke the callback; if the this parameter is not passed in, <b>undefined</b>
		as used.
		<u>C.1.1</u> - updated item 5 calling out removal the this coercion.
		<u>C.1.1 – fixed minor typo in item 8, updated item 11 calling out that deleting</u>
		an unbound reference should throw in strict mode, fixed minor typo in item
		$\frac{14}{14}$
		Annex D - changed [[class]] to [[Class]] in the third paragraph Annex E - added a clarification regarding RegExps in the second paragraph.
		Annex D - audeu a clarification regarding KegExps in the second paragraph.
		15.5.4.21, 15.6.4.4, 15.7.4.8, 15.9.5.44 - fixed step 3 in the algorithms to test
		for IsCallable(Result(2)).
<u>03 Nov 2008</u>	pratapL	13.2.1 - made "this" coercion logic conditional on the strictness of the
20 1101 2000	Framhr	function.
		15.3.4.5 - incorporated revised formulation for Function.prototype.bind
		15.3.4.5.1, 15.3.4.5.2 - introduced [[Call]] and [[Construct]] semantics for
		bind.
		15.4.4 - fixed a section reference to [[ThrowablePut]].
L	1	

<ul> <li>15.4.5.1 - clarified own/inherited property usage in step 14.</li> <li>15.12 - introduced JSON grammar.</li> <li>15.12.1 - revised pseudo-code for JSON.parse</li> <li>15.12.2 - revised pseudo-code for JSON.stringify</li> <li>4.2.2 - changed section title to 'The Strict Variant of ECMAScript' 10.3.2.1, 10.4.2.1, 11.4.1.1, 11.13.1.1, 11.13.2.1, 12.1.1, 12.6.4.1, 12.10.1, 15.1.2.1.1 - changed section title to 'Strict Mode Restrictions' 4.3.25 - moved text from section 10.1.1 here; renumbered subsequent subsections.</li> <li>11.3.1.1, 11.3.2.1, 11.4.4.1, 11.4.5.1 - deleted these sections on usage subset restriction.</li> <li>13 - function bodies can also now have a use strict directive.</li> <li>Introduced the notion of Lexical Environments. 8.6.2 - renamed "scope chain" to "Reference" and their access (abstract operations).</li> <li>8.7.1 - updated GetValue in terms of the revised abstract operations on References.</li> <li>8.7.1 - updated GetValue in terms of the revised abstract operations on References.</li> <li>10 - incorporated changes to the entire section to introduce the notion of Lexical Environments. Deleted 10.2.4 (Lexical Block Code).</li> <li>11.2.3, 11.4.1, 11.4.3, 11.13.1.1, 11.13.2.1 - updated algorithm in terms of the revised abstract operations on References.</li> <li>10 - incorporations on References.</li> <li>11.3.1.1.1.3.2.1.1.4.4.1.1.3.1.1.1.1.3.2.1</li> <li>12.3, 11.4.4, 11.4.5, 11.13.1 - updated algorithm in terms of the revised abstract operations on References.</li> <li>13.1.1.1.3.2.1.4.4.1.1.4.5, 11.13.1 - updated algorithm in terms of the revised abstract operations on References.</li> <li>13.1.1.1.3.2.1.4.4.1.1.4.5, 11.13.1 - updated algorithm in terms of the revised abstract operations on References.</li> <li>13.2.1.1.4.1.1.4.5, 11.13.1 - updated algorithm in terms of the revised abstract operations on References.</li> <li>13.2.1.4.4.1.4.5, 11.13.1 - updated algorithm in terms of the revised abstract operations on References.</li> <li>13.2.1.4.4.1.4.5, 11.13.1 - updated algor</li></ul>
<ul> <li>15.12.1 - revised pseudo-code for JSON.parse 15.12.2 - revised pseudo-code for JSON.stringify</li> <li>4.2.2 - changed section title to 'The Strict Variant of ECMAScript' 10.3.2.1, 10.4.2.1, 11.4.1.1, 11.13.1.1, 11.13.2.1, 12.6.4.1, 12.10.1, 15.1.2.1.1 - changed section title to 'Strict Mode Restrictions' 4.3.25 - moved text from section 10.1.1 here; renumbered subsequent subsections.</li> <li>11.3.1.1, 11.3.2.1, 11.4.4.1, 11.4.5.1 - deleted these sections on usage subset restriction.</li> <li>13 - function bodies can also now have a use strict directive.</li> <li>Introduced the notion of Lexical Environments.</li> <li>8.6.2 - renamed "scope chain" to "lexical environment" throught out the document starting from this point onwards.</li> <li>8.7 clarified the components of a "Reference" and their access (abstract operations).</li> <li>8.7.1 - updated GetValue in terms of the revised abstract operations on References.</li> <li>8.7.2 - PutValue no longer takes a 'Throw' parameter. Updated algorithm in terms of revised abstract operations on References.</li> <li>10 - incorporated changes to the entire section lontroduce the notion of Lexical Environments. Deleted 10.2.4 (Lexical Block Code).</li> <li>11.2.3, 11.4.1, 11.4.3, 11.13.1.1, 11.13.2.1 - updated algorithm in terms of the revised abstract operations on References.</li> <li>11.3.1, 11.4.2, 11.4.4, 11.4.5, 11.13.1 - updated algorithm in terms of the revised abstract operations on References.</li> <li>11.3.1, 11.3.2, 11.4.4, 11.4.5, 11.13.1 - updated algorithm in terms of the revised abstract operations on References.</li> <li>12.2 - updated description for the VariableStatement, and the evaluation of</li> </ul>
<ul> <li>15.12.1 - revised pseudo-code for JSON.parse 15.12.2 - revised pseudo-code for JSON.stringify</li> <li>4.2.2 - changed section title to 'The Strict Variant of ECMAScript' 10.3.2.1, 10.4.2.1, 11.4.1.1, 11.13.1.1, 11.13.2.1, 12.6.4.1, 12.10.1, 15.1.2.1.1 - changed section title to 'Strict Mode Restrictions' 4.3.25 - moved text from section 10.1.1 here; renumbered subsequent subsections.</li> <li>11.3.1.1, 11.3.2.1, 11.4.4.1, 11.4.5.1 - deleted these sections on usage subset restriction.</li> <li>13 - function bodies can also now have a use strict directive.</li> <li>Introduced the notion of Lexical Environments.</li> <li>8.6.2 - renamed "scope chain" to "lexical environment" throught out the document starting from this point onwards.</li> <li>8.7 clarified the components of a "Reference" and their access (abstract operations).</li> <li>8.7.1 - updated GetValue in terms of the revised abstract operations on References.</li> <li>8.7.2 - PutValue no longer takes a 'Throw' parameter. Updated algorithm in terms of revised abstract operations on References.</li> <li>10 - incorporated changes to the entire section lontroduce the notion of Lexical Environments. Deleted 10.2.4 (Lexical Block Code).</li> <li>11.2.3, 11.4.1, 11.4.3, 11.13.1.1, 11.13.2.1 - updated algorithm in terms of the revised abstract operations on References.</li> <li>11.3.1, 11.4.2, 11.4.4, 11.4.5, 11.13.1 - updated algorithm in terms of the revised abstract operations on References.</li> <li>11.3.1, 11.3.2, 11.4.4, 11.4.5, 11.13.1 - updated algorithm in terms of the revised abstract operations on References.</li> <li>12.2 - updated description for the VariableStatement, and the evaluation of</li> </ul>
<ul> <li>15.12.2 - revised pseudo-code for JSON.stringify</li> <li>4.2.2 - changed section title to 'The Strict Variant of ECMAScript' 10.3.2.1, 10.4.2.1, 11.4.1.1, 11.13.1.1, 11.13.2.1, 12.1.1, 12.6.4.1, 12.10.1, 15.1.2.1.1 - changed section title to 'Strict Mode Restrictions' 4.3.25 - moved text from section 10.1.1 here; renumbered subsequent subsections.</li> <li>11.3.1.1, 11.3.2.1, 11.4.4.1, 11.4.5.1 - deleted these sections on usage subset restriction.</li> <li>13 - function bodies can also now have a use strict directive.</li> <li>Introduced the notion of Lexical Environments.</li> <li>8.6.2 - renamed "scope chain" to "lexical environment" throught out the document starting from this point onwards.</li> <li>8.7 - clarified the components of a "Reference" and their access (abstract operations).</li> <li>8.7.1 - updated GetValue in terms of the revised abstract operations on <u>References</u>.</li> <li>8.7.2 - PutValue no longer takes a 'Throw' parameter. Updated algorithm in terms of revised abstract operations on References.</li> <li>10 - incorporated changes to the entire section to introduce the notion of Lexical Environments. Deleted 10.2.4 (Lexical Block Code).</li> <li>11.2.3, 11.4.1, 11.4.3, 11.13.1.1, 11.13.2.1 - updated algorithm in terms of the revised abstract operations on References.</li> <li>11.3.1, 11.3.2, 11.4.4, 11.4.5, 11.13.1 - updated algorithm in terms of the revised abstract operations on References.</li> <li>11.3.1, 11.3.2, 11.4.4, 11.4.5, 11.13.1 - updated algorithm in terms of the revised abstract operations on References.</li> <li>11.3.1, 11.3.2, 11.4.4, 11.4.5, 11.13.1 - updated algorithm in terms of the revised abstract operations on References.</li> <li>11.3.1, 11.3.2, 11.4.4, 11.4.5, 11.13.1 - updated algorithm in terms of the revised abstract operations on References.</li> <li>11.3.1, 11.3.2, 11.4.4, 11.4.5, 11.13.1 - updated algorithm in terms of the revised abstract operations on References.</li> <li>12.2 - updated description for the VariableStatement, and the evaluation of</li></ul>
<ul> <li>4.2.2 - changed section title to 'The Strict Variant of ECMAScript' 10.3.2.1, 10.4.2.1, 11.4.1.1, 11.13.1.1, 11.13.2.1, 12.1.1, 12.6.4.1, 12.10.1, 15.1.2.1.1 - changed section title to 'Strict Mode Restrictions' 4.3.25 - moved text from section 10.1.1 here; renumbered subsequent subsections.</li> <li>11.3.1.1, 11.3.2.1, 11.4.4.1, 11.4.5.1 - deleted these sections on usage subset restriction.</li> <li>13 - function bodies can also now have a use strict directive.</li> <li>Introduced the notion of Lexical Environments.</li> <li>8.6.2 - renamed "scope chain" to "lexical environment" throught out the document starting from this point onwards.</li> <li>8.7 - clarified the components of a "Reference" and their access (abstract operations).</li> <li>8.7.1 - updated GetValue in terms of the revised abstract operations on <u>References</u>.</li> <li>8.7.2 - PutValue no longer takes a 'Throw' parameter. Updated algorithm in terms of revised abstract operations on References.</li> <li>10 - incorporated changes to the entire section to introduce the notion of Lexical Environments. Deleted 10.2.4 (Lexical Block Code).</li> <li>11.2.3, 11.4.1, 11.4.3, 11.13.1.1, 11.13.2.1 - updated algorithm in terms of the revised abstract operations on References.</li> <li>10.3, 11.4.1, 11.4.3, 11.13.1.1, 11.13.2.1 - updated algorithm in terms of the revised abstract operations on References.</li> <li>11.3.1, 11.3.2, 11.4.4, 11.4.5, 11.13.1 - updated algorithm in terms of the revised abstract operations on References.</li> <li>12.2 - updated description for the VariableStatement, and the evaluation of</li> </ul>
<ul> <li>10.3.2.1, 10.4.2.1, 11.4.1.1, 11.13.1.1, 11.13.2.1, 12.1.1, 12.6.4.1, 12.10.1, 15.1.2.1.1 - changed section title to 'Strict Mode Restrictions' 4.3.25 - moved text from section 10.1.1 here; renumbered subsequent subsections.</li> <li>11.3.1.1, 11.3.2.1, 11.4.4.1, 11.4.5.1 - deleted these sections on usage subset restriction.</li> <li>13 - function bodies can also now have a use strict directive.</li> <li>Introduced the notion of Lexical Environments.</li> <li>8.6.2 - renamed "scope chain" to "lexical environment" throught out the document starting from this point onwards.</li> <li>8.7 - clarified the components of a "Reference" and their access (abstract operations).</li> <li>8.7.1 - updated GetValue in terms of the revised abstract operations on References.</li> <li>8.7.2 - PutValue no longer takes a 'Throw' parameter. Updated algorithm in terms of revised abstract operations on References.</li> <li>10 - incorporated changes to the entire section to introduce the notion of Lexical Environments. Deleted 10.2.4 (Lexical Block Code).</li> <li>11.3.1, 11.3.2, 11.4.4, 11.4.5, 11.13.1 - updated algorithm in terms of the revised abstract operations on References.</li> <li>11.3.1, 11.3.2, 11.4.4, 11.4.5, 11.13.1 - updated algorithm in terms of revised PutValue.</li> <li>12.2 - updated description for the VariableStatement, and the evaluation of</li> </ul>
<ul> <li>10.3.2.1, 10.4.2.1, 11.4.1.1, 11.13.1.1, 11.13.2.1, 12.1.1, 12.6.4.1, 12.10.1, 15.1.2.1.1 - changed section tille to 'Strict Mode Restrictions' 4.3.25 - moved text from section 10.1.1 here; renumbered subsequent subsections.</li> <li>11.3.1.1, 11.3.2.1, 11.4.4.1, 11.4.5.1 - deleted these sections on usage subset restriction.</li> <li>13 - function bodies can also now have a use strict directive.</li> <li>Introduced the notion of Lexical Environments.</li> <li>8.6.2 - renamed "scope chain" to "lexical environment" throught out the document starting from this point onwards.</li> <li>8.7 - clarified the components of a "Reference" and their access (abstract operations).</li> <li>8.7.1 - updated GetValue in terms of the revised abstract operations on References.</li> <li>8.7.2 - PutValue no longer takes a 'Throw' parameter. Updated algorithm in terms of revised abstract operations on References.</li> <li>10 - incorporated changes to the entire section to introduce the notion of Lexical Environments. Deleted 10.2.4 (Lexical Block Code).</li> <li>11.3.1, 11.3.2, 11.4.4, 11.4.5, 11.13.1 - updated algorithm in terms of the revised abstract operations on References.</li> <li>11.3.1, 11.3.2, 11.4.4, 11.4.5, 11.13.1 - updated algorithm in terms of revised PutValue.</li> <li>12.2 - updated description for the VariableStatement, and the evaluation of</li> </ul>
<ul> <li>4.3.25 - moved text from section 10.1.1 here; renumbered subsequent subsections.</li> <li>11.3.1.1, 11.3.2.1, 11.4.4.1, 11.4.5.1 - deleted these sections on usage subset restriction.</li> <li>13 - function bodies can also now have a use strict directive.</li> <li>Introduced the notion of Lexical Environments.</li> <li>8.6.2 - renamed "scope chain" to "lexical environment" throught out the document starting from this point onwards.</li> <li>8.7 - clarified the components of a "Reference" and their access (abstract operations).</li> <li>8.7.1 - updated GetValue in terms of the revised abstract operations on References.</li> <li>8.7.2 - PutValue no longer takes a 'Throw' parameter. Updated algorithm in terms of revised abstract operations on References.</li> <li>10 - incorporated changes to the entire section to introduce the notion of Lexical Environments. Deleted 10.2.4 (Lexical Block Code).</li> <li>11.3.1, 11.3.2, 11.4.3, 11.13.1.1, updated algorithm in terms of the revised abstract operations on References.</li> <li>11.3.1, 11.3.2, 11.4.4, 11.4.5, 11.13.1 - updated algorithm in terms of the revised abstract operations on References.</li> <li>11.3.1, 11.3.2, 11.4.4, 11.4.5, 11.13.1 - updated algorithm in terms of the revised abstract operations on References.</li> <li>11.3.1, 11.3.2, 11.4.4, 11.4.5, 11.13.1 - updated algorithm in terms of the revised abstract operations on References.</li> <li>11.3.1, 11.3.2, 11.4.4, 11.4.5, 11.13.1 - updated algorithm in terms of the revised abstract operations on References.</li> <li>11.3.1, 11.3.2, 11.4.4, 11.4.5, 11.13.1 - updated algorithm in terms of the revised abstract operations on References.</li> <li>11.3.1, 11.3.2, 11.4.4, 11.4.5, 11.13.1 - updated algorithm in terms of the revised abstract operations on References.</li> <li>11.3.1, 11.3.2, 11.4.4, 11.4.5, 11.13.1 - updated algorithm in terms of revised PutValue.</li> <li>12.2 - updated description for the VariableStatement, and the evaluation of</li> </ul>
<ul> <li>subsections.</li> <li>11.3.1.1, 11.3.2.1, 11.4.4.1, 11.4.5.1 - deleted these sections on usage subset restriction.</li> <li>13 - function bodies can also now have a use strict directive.</li> <li>Introduced the notion of Lexical Environments.</li> <li>8.6.2 - renamed "scope chain" to "lexical environment" throught out the document starting from this point onwards.</li> <li>8.7 - clarified the components of a "Reference" and their access (abstract operations).</li> <li>8.7.1 - updated GetValue in terms of the revised abstract operations on References.</li> <li>8.7.2 - PutValue no longer takes a 'Throw' parameter. Updated algorithm in terms of revised abstract operations on References.</li> <li>10 - incorporated changes to the entire section to introduce the notion of Lexical Environments. Deleted 10.2.4 (Lexical Block Code).</li> <li>11.3.1, 11.3.2, 11.4.3, 11.13.1.1, 11.13.2.1 - updated algorithm in terms of the revised abstract operations on References.</li> <li>11.3.1, 11.3.2, 11.4.4, 11.4.5, 11.13.1 - updated algorithm in terms of revised abstract operations on References.</li> <li>11.3.1, 11.3.2, 11.4.4, 11.4.5, 11.13.1 - updated algorithm in terms of revised PutValue.</li> <li>12.2 - updated description for the VariableStatement, and the evaluation of</li> </ul>
11.3.1.111.3.2.111.4.4.111.4.5.1- deleted these sections on usage subsetrestriction.13 - function bodies can also now have a use strict directive.Introduced the notion of Lexical Environments.8.6.2 - renamed "scope chain" to "lexical environment" throught out the document starting from this point onwards.8.7 - clarified the components of a "Reference" and their access (abstract operations).8.7.1 - updated GetValue in terms of the revised abstract operations on References.8.7.2 - PutValue no longer takes a 'Throw' parameter. Updated algorithm in terms of revised abstract operations on References.10 - incorporated changes to the entire section to introduce the notion of Lexical Environments. Deleted 10.2.4 (Lexical Block Code).11.3.1.1.3.2.1.4.1.1.3.1.1.11.3.2.1 - updated algorithm in terms of the revised abstract operations on References.11.3.2.1.1.3.2.1.4.4.11.4.5.11.13.1 - updated algorithm in terms of the revised PutValue.12.2 - updated description for the VariableStatement, and the evaluation of
<ul> <li>restriction.</li> <li>13 - function bodies can also now have a use strict directive.</li> <li>Introduced the notion of Lexical Environments.</li> <li>8.6.2 - renamed "scope chain" to "lexical environment" throught out the document starting from this point onwards.</li> <li>8.7 - clarified the components of a "Reference" and their access (abstract operations).</li> <li>8.7.1 - updated GetValue in terms of the revised abstract operations on References.</li> <li>8.7.2 - PutValue no longer takes a 'Throw' parameter. Updated algorithm in terms of revised abstract operations on References.</li> <li>10 - incorporated changes to the entire section to introduce the notion of Lexical Environments. Deleted 10.2.4 (Lexical Block Code).</li> <li>11.3.1.1.3.2, 11.4.1, 11.4.5, 11.13.1 - updated algorithm in terms of revised abstract operations on References.</li> <li>12.2 - updated description for the VariableStatement, and the evaluation of</li> </ul>
<ul> <li>13 - function bodies can also now have a use strict directive.</li> <li>Introduced the notion of Lexical Environments.</li> <li>8.6.2 - renamed "scope chain" to "lexical environment" throught out the document starting from this point onwards.</li> <li>8.7 - clarified the components of a "Reference" and their access (abstract operations).</li> <li>8.7.1 - updated GetValue in terms of the revised abstract operations on References.</li> <li>8.7.2 - PutValue no longer takes a 'Throw' parameter. Updated algorithm in terms of revised abstract operations on References.</li> <li>10 - incorporated changes to the entire section to introduce the notion of Lexical Environments. Deleted 10.2.4 (Lexical Block Code).</li> <li>11.2.3, 11.4.1, 11.4.3, 11.13.1.1, 11.13.2.1 - updated algorithm in terms of the revised abstract operations on References.</li> <li>11.3.1, 11.3.2, 11.4.4, 11.4.5, 11.13.1 - updated algorithm in terms of revised PutValue.</li> <li>12.2 - updated description for the VariableStatement, and the evaluation of</li> </ul>
Introduced the notion of Lexical Environments.8.6.2 - renamed "scope chain" to "lexical environment" throught out the document starting from this point onwards.8.7 - clarified the components of a "Reference" and their access (abstract operations).8.7.1 - updated GetValue in terms of the revised abstract operations on References.8.7.2 - PutValue no longer takes a 'Throw' parameter. Updated algorithm in terms of revised abstract operations on References.10 - incorporated changes to the entire section to introduce the notion of Lexical Environments. Deleted 10.2.4 (Lexical Block Code).11.2.3, 11.4.1, 11.4.3, 11.13.1.1, 11.13.2.1 - updated algorithm in terms of the revised abstract operations on References.11.3.1, 11.3.2, 11.4.4, 11.4.5, 11.1.3.1 - updated algorithm in terms of revised PutValue.12.2 - updated description for the VariableStatement, and the evaluation of
<ul> <li>8.6.2 - renamed "scope chain" to "lexical environment" throught out the document starting from this point onwards.</li> <li>8.7 - clarified the components of a "Reference" and their access (abstract operations).</li> <li>8.7.1 - updated GetValue in terms of the revised abstract operations on References.</li> <li>8.7.2 - PutValue no longer takes a 'Throw' parameter. Updated algorithm in terms of revised abstract operations on References.</li> <li>10 - incorporated changes to the entire section to introduce the notion of Lexical Environments. Deleted 10.2.4 (Lexical Block Code).</li> <li>11.2.3, 11.4.1, 11.4.3, 11.13.1.1, 11.13.2.1 - updated algorithm in terms of the revised abstract operations on References.</li> <li>11.3.1, 11.3.2, 11.4.4, 11.4.5, 11.13.1 - updated algorithm in terms of revised PutValue.</li> <li>12.2 - updated description for the VariableStatement, and the evaluation of</li> </ul>
document starting from this point onwards.8.7 - clarified the components of a "Reference" and their access (abstract operations).8.7.1 - updated GetValue in terms of the revised abstract operations on References.8.7.2 - PutValue no longer takes a 'Throw' parameter. Updated algorithm in terms of revised abstract operations on References.10 - incorporated changes to the entire section to introduce the notion of Lexical Environments. Deleted 10.2.4 (Lexical Block Code).11.2.3, 11.4.1, 11.4.3, 11.13.1.1, 11.13.2.1 - updated algorithm in terms of the revised abstract operations on References.11.3.1, 11.3.2, 11.4.4, 11.4.5, 11.13.1 - updated algorithm in terms of revised PutValue.12.2 - updated description for the VariableStatement, and the evaluation of
<ul> <li>8.7 - clarified the components of a "Reference" and their access (abstract operations).</li> <li>8.7.1 - updated GetValue in terms of the revised abstract operations on References.</li> <li>8.7.2 - PutValue no longer takes a 'Throw' parameter. Updated algorithm in terms of revised abstract operations on References.</li> <li>10 - incorporated changes to the entire section to introduce the notion of Lexical Environments. Deleted 10.2.4 (Lexical Block Code).</li> <li>11.2.3, 11.4.1, 11.4.3, 11.13.1.1, 11.13.2.1 - updated algorithm in terms of the revised abstract operations on References.</li> <li>11.3.1, 11.3.2, 11.4.4, 11.4.5, 11.13.1 - updated algorithm in terms of revised PutValue.</li> <li>12.2 - updated description for the VariableStatement, and the evaluation of</li> </ul>
operations). 8.7.1 - updated GetValue in terms of the revised abstract operations on <u>References.</u> 8.7.2 - PutValue no longer takes a 'Throw' parameter. Updated algorithm in terms of revised abstract operations on References. 10 - incorporated changes to the entire section to introduce the notion of Lexical Enviroments. Deleted 10.2.4 (Lexical Block Code). 11.2.3, 11.4.1, 11.4.3, 11.13.1.1, 11.13.2.1 - updated algorithm in terms of the revised abstract operations on References. 11.3.1, 11.3.2, 11.4.4, 11.4.5, 11.13.1 - updated algorithm in terms of revised PutValue. 12.2 - updated description for the VariableStatement, and the evaluation of
<ul> <li>8.7.1 - updated GetValue in terms of the revised abstract operations on <u>References.</u></li> <li>8.7.2 - PutValue no longer takes a 'Throw' parameter. Updated algorithm in terms of revised abstract operations on References.</li> <li>10 - incorporated changes to the entire section to introduce the notion of Lexical Environments. Deleted 10.2.4 (Lexical Block Code).</li> <li>11.2.3, 11.4.1, 11.4.3, 11.13.1.1, 11.13.2.1 - updated algorithm in terms of the revised abstract operations on References.</li> <li>11.3.1, 11.3.2, 11.4.4, 11.4.5, 11.13.1 - updated algorithm in terms of revised PutValue.</li> <li>12.2 - updated description for the VariableStatement, and the evaluation of</li> </ul>
References.8.7.2 - PutValue no longer takes a 'Throw' parameter. Updated algorithm in terms of revised abstract operations on References.10 - incorporated changes to the entire section to introduce the notion of Lexical Environments. Deleted 10.2.4 (Lexical Block Code).11.2.3, 11.4.1, 11.4.3, 11.13.1.1, 11.13.2.1 - updated algorithm in terms of the revised abstract operations on References.11.3.1, 11.3.2, 11.4.4, 11.4.5, 11.13.1 - updated algorithm in terms of revised PutValue.12.2 - updated description for the VariableStatement, and the evaluation of
<ul> <li>8.7.2 - PutValue no longer takes a 'Throw' parameter. Updated algorithm in terms of revised abstract operations on References.</li> <li>10 - incorporated changes to the entire section to introduce the notion of Lexical Environments. Deleted 10.2.4 (Lexical Block Code).</li> <li>11.2.3, 11.4.1, 11.4.3, 11.13.1.1, 11.1.3.2.1 - updated algorithm in terms of the revised abstract operations on References.</li> <li>11.3.1, 11.3.2, 11.4.4, 11.4.5, 11.13.1 - updated algorithm in terms of revised PutValue.</li> <li>12.2 - updated description for the VariableStatement, and the evaluation of</li> </ul>
terms of revised abstract operations on References. 10 - incorporated changes to the entire section to introduce the notion of Lexical Environments. Deleted 10.2.4 (Lexical Block Code). 11.2.3, 11.4.1, 11.4.3, 11.13.1.1, 11.13.2.1 - updated algorithm in terms of the revised abstract operations on References. 11.3.1, 11.3.2, 11.4.4, 11.4.5, 11.13.1 - updated algorithm in terms of revised PutValue. 12.2 - updated description for the VariableStatement, and the evaluation of
Lexical Enviroments. Deleted 10.2.4 (Lexical Block Code). 11.2.3, 11.4.1, 11.4.3, 11.13.1.1, 11.13.2.1 - updated algorithm in terms of the revised abstract operations on References. 11.3.1, 11.3.2, 11.4.4, 11.4.5, 11.13.1 - updated algorithm in terms of revised PutValue. 12.2 - updated description for the VariableStatement, and the evaluation of
<ul> <li>11.2.3, 11.4.1, 11.4.3, 11.13.1.1, 11.13.2.1 - updated algorithm in terms of the revised abstract operations on References.</li> <li>11.3.1, 11.3.2, 11.4.4, 11.4.5, 11.13.1 - updated algorithm in terms of revised PutValue.</li> <li>12.2 - updated description for the VariableStatement, and the evaluation of</li> </ul>
the revised abstract operations on References. 11.3.1, 11.3.2, 11.4.4, 11.4.5, 11.13.1 - updated algorithm in terms of revised PutValue. 12.2 - updated description for the VariableStatement, and the evaluation of
<u>11.3.1, 11.3.2, 11.4.4, 11.4.5, 11.13.1 - updated algorithm in terms of</u> revised PutValue. <u>12.2 - updated description for the VariableStatement, and the evaluation of</u>
revised PutValue. 12.2 - updated description for the VariableStatement, and the evaluation of
12.2 - updated description for the VariableStatement, and the evaluation of
12.10 - revised the algorithm in terms of the Lexical Environment and
environment records.
<u>12.14 - revised the algorithm in terms of the Lexical Environment and</u>
environment records. In ES3.1 this is the primary use case for the notion of
lexical environments. 15.1.5.2 - added this subsection to call out JSON as a property on the Global
Object.
Removed all mention of ConstantStatment
12, 12.15, A.4 - deleted all mention of ConstantStatement and relevant
productions.
Tester durand "dahunggan" og a statement form
Introduced "debugger;" as a statement form. 12, 12,15, A.4 - introduced DebuggerStatement.
12, 12.10, M.T - Introduced Debuggerotatement.
15.3.2.1 - removed the second last step that was adding the "parameters"
property. This property is no longer supported on function instances.
C.1.1 - removed mention of when an arguments property is initialized.
D - added mention of the swapping of steps in 11.2.3.           07 Nov 2008         pratapL           11.9.7 - introduced this new section for the internal Same Value comparison
function.
15.4.4.14, 15.4.4.15 - replaced '===' comparison of searchElement with a
call to the SameValue function.
<u>15.9.4.2 - corrected minor spelling</u>

<u>15.12.1, 15.12.2 - added suitable notation to indicate optional arguments in</u> <u>the function signatures; replaced the the test for type being "function" with</u> <u>IsCallable(); replaced check for the Class by actually testing the [[Class]]</u> <u>property.</u>
10.3.3 - corrected minor spelling. 8.10.1, 8.10.2, 8.10.3, 8.10.4, 8.10.5, 10.2.2, 10.2.2.1, 10.2.2.2, 10.2.2.3, 10.2.2.4, 10.3.1, 10.3.2, 10.3.3, 15.5.4.14, 15.10.2.5, 15.10.2.6, 15.10.8.2, 15.10.2.15, 15.12.1, 15.12.2, 15.12.2, 15.12.2 - Replaced inconsistent use (w.r.t. section 4.3.25) of "internal function" with "abstract operation" in relevant places
15.2.3.3,15.2.3.4, 15.2.3.8, 15.2.3.9, 15.2.3.10 - removed all mention of "the static" 15.2.3.5, 15.2.3.6, 15.2.3.7 - renamed "method" to "function". 15.2.4.5, 15.2.4.7 - updated algorithm to use [[GetOwnProperty]].
12.6.4 - mentioned that the property enumeration order is not specified, and deleted the sentence saying that the order of enumeration is defined by the object.
<ul> <li>7.5.3 - moved 'const' back to the FutureReservedWords lists and added a note alluding to the future use of 'const', 'let', and 'yield'.</li> <li>8.11 - added this section as a place holder for the Environment Record Type.</li> <li>9.11 - Moved SameValue algorithm here from 11.9.7</li> <li>12 - added a note regarding <i>FunctionDeclaration</i> within a <i>SubStatement</i>. Annex C, D, E - added a note saying these need to be updated.</li> <li>15.2.4.1 through 15.2.4.7 - All methods that make use of their ThisValue now account for the possibility that they are being invoked (via Function.prototype.apply or Function.prototype.call) with a non-object value passed as the thisArg.</li> <li>15.2.4.3 - introduced pseudo-code for toLocaleString.</li> </ul>
Incorporated updates for Decimal 7.8.3 - introduced <i>DecimalLiteral</i> , and clarified rounding in the case of Decimals 8.5 - defined the Decimal Type (alongside the Number Type). 9.2 - defined ToDecimal conversion (alongside the ToNumber conversion). 9.3.1 - defined the ToDecimal conversion as applied to Strings (alongside the ToNumber conversion). 9.8.1 - defined the ToString conversion as applied to the Decimal Type (alongside the Number Type). 11.3.1, 11.3.2, 11.4.4, 11.4.5, 11.4.7, 11.6.1, 11.6.2, 11.9.3, 11.9.6, 15.1.2.4.
15.1.2.5 - explicitly call out the method (as defined in IEEE 754-2008) to apply.         11.8.1, 11.8.2, 11.8.3, 11.8.4 - removed special casing for Decimal.         11.8.5 - added step 21 for Decimal         15.13.2.1 - introduced Decimal ([value])         15.13.3.1 - clarified semantics for the constructor         15.13.4.1 through 15.13.4.9 - moved from the earlier sections 15.13.5.7         through 15.13.5.15         Deleted getExponent (was section 15.13.4.5), reduce (was section 15.13.4.8), quantize (was section 15.13.4.9), roundingMode (was section 15.13.5.3).         Introduced rescale (now section 15.13.4.15).
Regenerated TOC

<u>01 Dec 2008</u>	<u>pratapL</u>	<u>4, 4.2, 4.2.2, 4.3.13, 4.3.16, 4.3.34, 9.11, 10.3.3, 12.15, 13.2.2, 15.3.4.5 -</u> minor editorial corrections. <u>10.4.2.1 - clarified strict mode restriction for eval code.</u>
		Reverted the Statement/SubStatement distinction. 12, 12, 1, 12.1, 12.5, 12.6, 12.6.1, 12.6.2, 12.6.3, 12.6.4, 12.10, A4 - reverted the Statement/SubStatement distinction because it isn't needed in the absence of lexical blocks in ES3.1 12.5.1, 2 <sup>nd</sup> paragraph in 12.6, 12.11.1 - introduced new strict mode restrictions.
		C.1.1 - introduced strict mode retriction number 12. Annex D - introduced 4 <sup>th</sup> paragraph clarifiying semantics for nested variable declarations.
		13.2.1 - reverted to original form (except section reference in step 1) because the added step is already taken care of in 10.4.3. Annex E - called out incompatibilities related to handling of <nel>, <zwsp>, <bom>, <cr><lf>, and the called out the requirement for scan- time reporting of RegExp constructor errors.</lf></cr></bom></zwsp></nel>
		Reverted introduction of Decimal 4.2, 4.3.2, 7.8.3, 8.5, 9.3, 9.3.1, 9.8.1, 9.11, 11.3.1, 11.3.2, 11.4.4, 11.4.5, 11.4.6, 11.4.7, 11.5, 11.6.1, 11.6.2, 11.8.5, 11.9.3, 11.9.6, 15.1.2.4, 15.1.2.5, 15.13 (including all subsections) - reverted all special casing for Decimal. 4.3.32, 4.3.33, 4.3.34 - deleted these sections.
08 Dec 2008	nnoton I	Regenerated TOC. 4, 4.2.2 - cleaned up the 3 <sup>rd</sup> paragraph that introduced strict mode.
<u>08 Dec 2008</u>	pratapL	<ul> <li>4.3.19 - cleaned up type definitions.</li> <li>5.2, 9.1, 9.2, 9.3, 9.4, 9.5, 9.6, 9.7, 9.8, 9.8.1, 9.9, 9.10, 9.11 - introduced notion of <i>abstract operations</i>.</li> <li>7.8.5 - reverted the change that said a RegExp literal evaluates to a value of the RegExp type.</li> </ul>
		4.2.25, 4.3.31 - renamed "Internal Function" to "Built-in" Function, and updated definition of "Built-in Method" [trac 416, 417].
		7.3, 7.8.4 - updated LineTerminator production to match <cr>, and clarified the appearance of <ls> and <ps> in String literals [trac 412].</ps></ls></cr>
		7.8.5, Annex A.1 - updated RegExp literal grammar to accept /[/]/ as a valid literal [trac 419].
		7.5, Annex A.1 - removed <i>ReservedWord</i> and <i>Identifier</i> from the <i>Token</i> production [trac 426].
		8 - large reorganization of this section [trac 420, 421, 422, 425].
		<u>10 - large reorganization of this section [trac 427].</u>
		15.2.3.14, 15.12.2 - removed the "fast" parameter from Object.keys and updated its calls [trac 415].
15 Dec 2009	protopT	Regenerated TOC. 4.3.31 - Removed all mention of "internal function" [trac 417].
<u>15 Dec 2008</u>	<u>pratapL</u>	4.3.31 - Removed all mention of "Internal function" [trac 417].         11.4.3 - clarified host objects masquerading as "function"         16 - updated the list of runtime errors that an implementation must treat as syntax errors [trac 438]

		7.3, Annex A.1 - fixed typo introduced when updating the <i>LineTerminator</i>
		production to match <cr>; we now have the LineTerminatorSequence</cr>
		production [trac 412].
		8.6.2 - introduced [[FormalParameters]] as an internal property in Table 5. It is then used in 10.6, 13.2.
		8.6.2 - introduced [[Code]] as an internal property in Table 5. It is then used in 10.4.3, 13.2.
		8.6.2 - added clarifications in the description for the internal properties in Table 5.
		8.12 - throughout this section explicitly added "internal" when referring to internal properties/methods.
		9.10, 9.11 - mentioned that the arguments to these abstract operators must be ECMAScript language values.
		10 - reorganization of this section continued
		10.2.1, 10.2.1.1, 10.2.1.2 - minor clarifications.
		10.2.2.1, 10.2.2.3, 10.2.3, 10.3 - cleanup. 10.4 - renamed "Entering and Execution Context" to "Establishing an
		Execution Context" and moved it to this section number.
		10.5 - moved the Arguments Object to this section number.
		10.6 - moved the Declaration Binding Instantiation to this section number.
		11.1.4, 11.1.5 - cleanup of Array Initialiser and Object Initialiser algorithm
		pseudo-code. 11.2.1 - clarify handling of Unicode escape sequences in <i>CallExpression</i> .
		11.2.1 - cleanup of algorithm pseudo-code.
		Deletion of sections calling out strict mode restrictions 11.4.1.1 - deleted this section, and folded it into a NOTE in 11.4.1. 11.13.1.1 - deleted this section, and folded it into a NOTE in 11.13.1.
		<u>12.1.1 - deleted this section.</u>
		<u>12.2, 12.10, 12.14 - cleanup of algorithm pseudo-code.</u> <u>13, 13.2, 13.2.1, 13.2.2 - cleanup of algorithm pseudo-code.</u> 15.1.2.1, 15.2.3.2 through 15.2.3.14, 15.3.2.1 - cleanup of algorithm pseudo-
		<u>code.</u> 15.4.4.11 - clarification on the behaviour of the <b>sort</b> .
22 Dec 2008	nroton I	Regenerated TOC.           8.6, 8.10, 8.10.1, 8.10.4, 8.10.5, 8.12.1, 8.12.3, 8.12.5, 8.12.10, 10.5, 11.1.5
<u>22 Dec 2008</u>	<u>pratapL</u>	<u>8.0, 8.10, 8.10.1, 8.10.4, 8.10.5, 8.12.1, 8.12.5, 8.12.5, 8.12.10, 10.5, 11.1.5</u> - renamed Getter/Setter properties to Get/Set [trac 441].
		11.1.4 - using [[DefineOwnProperty]] to define own properties on Array
		[trac 443].
		15.3.5.4 - made the 'name' property on function instances non-enumerable
		[trac 440]. 15.4.4.11 - clarified the semantics of sorting an array with numerically
12 Jan 2009	pratapL	indexed accessor properties [trac 442]. 6, 7.6, 7.8, 4, 8, 4, 11.8, 5, 11.9, 3, 15.1, 3, 15.5, 3, 2, 15, 5, 4, 5, 15, 10, 2, 8,
<u>12 Jaii 2009</u>	μιαιάμυ	$\frac{0}{15.10.2.10}$ , $\frac{15.10.2.15}{15.10.2.15}$ , $\frac{15.15.15.2.15}{15.2.2.1}$ , $\frac{15.10.2.4.5}{15.10.2.15}$ , $\frac{15.10.2.15}{15.10.2.15}$ , $\frac{15.10.2.16}{15.10.2.15}$ , $\frac{15.10.2.16}{15.10.2$
		8.7.2 - made "base" italic in step 2.
		8.10.4 - eliminated Result(n) usages.
		<u>8.10.5 - made ToPropertyDescriptor throw a TypeError if the type of the</u> descriptor argument is not Object. This means that
	1	· · · · · · · · · · · · · · · · · · ·

Object.defineObjectProperty/defineOwnProperties will throw if passed a non-object descriptor argument. Also cleaned up some confusing intermediate result names.
9, 9.1 through 9.10 - changed terminology; all use of abstract operator is replaced with 'abstract operation' [trac 445].
<u>11.2.1 - added appropriate setting of the strict flag for a reference created for a property access. Replaced all Result(n) usages with named intermediate results.</u>
15.9.5.2, 15.9.5.42, 15.12.1 - changed typography of "NOTE" to be consistent with the rest of the document.
15.2.3.10 - generated step numbers for the algorithm.
<u>15.12.1 - renamed the abstract operation "walk" to "Walk".</u> <u>15.12.2 - renamed the abstract operation "str" to "Str" [trac 445]</u>
Annex D&E - various grammar, spelling and usage tweaks
Annex E - regarding 15.10.2.2 eliminated statement about line terminators